Contact Person Fax Num		Michelle L Kelly (610)466-2400	Board Secretary Signature Date Date		0202/81/71 15/2020	CERTIFICATION: By signing this page I agree that the electronic data submitted is a complete and accurate statement of the financial operations and status of the local education agency for the fiscal year. It has been prepared in accordance with generally accepted accounting principles and established Commonwealth of PA reporting guidelines.	PDE-2057: School District, AVTS/CTC, Charter School, and Special Program Jointure	PDE-2056: Intermediate Unit	& Office of Comptroller Operations	Pennsylvania Department of Education	6/30/2020	For Fiscal Year Ending	Accuracy Certification Statement	Annual Financial Report	Thorndale , PA 19372	Address : 3030 CG Zinn Rd	
Contact Person Fax Number	Contact Person Telephone Number	(610)466-2400 Ext :	2	. /	12/18/2020	electronic data submitted is a is and status of the local education rdance with generally accepted th of PA reporting guidelines.	Charter School, ure		erations	f Education		Q	tatement	Report	LEA Type : SD	AUN Number: 124151902	

# Annual Financial Report: Audit Certification

(Pursuant to PA School Code Section 218(b)) For Fiscal Year Ending 6/30/2020

AUN Number: 124151902 LEA Name : Coatesville Area SD

County : Chester

Audit Certification Due: 12/31/2020

This certification is applicable to the Annual Financial Report data submitted through the Consolidated Financial Reporting System (CFRS).

CERTIFICATION: By signing this page I agree that the financial statements of the school have been properly audited as noted above pursuant to Article XXIV, and in the auditor's professional opinion, the Annual Financial Report (PDE-2057) submitted through CFRS is materially consistent with the audited financial statements.

of School Adminis 0702/31/21 -1

**Board Secretary** 

Signature Ner Date

12/18/2020

Michelle L Kelly

Contact Person

kellym@casdschools.org

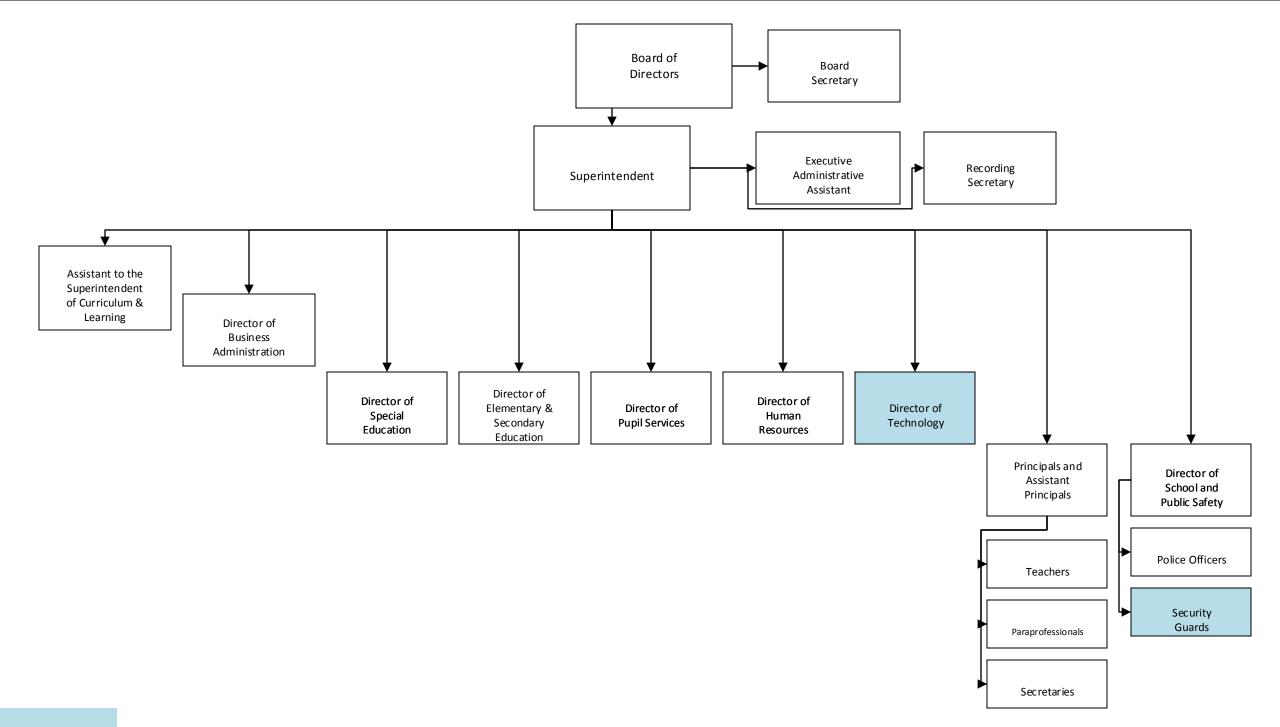
**Contact Person E-mail Address** 

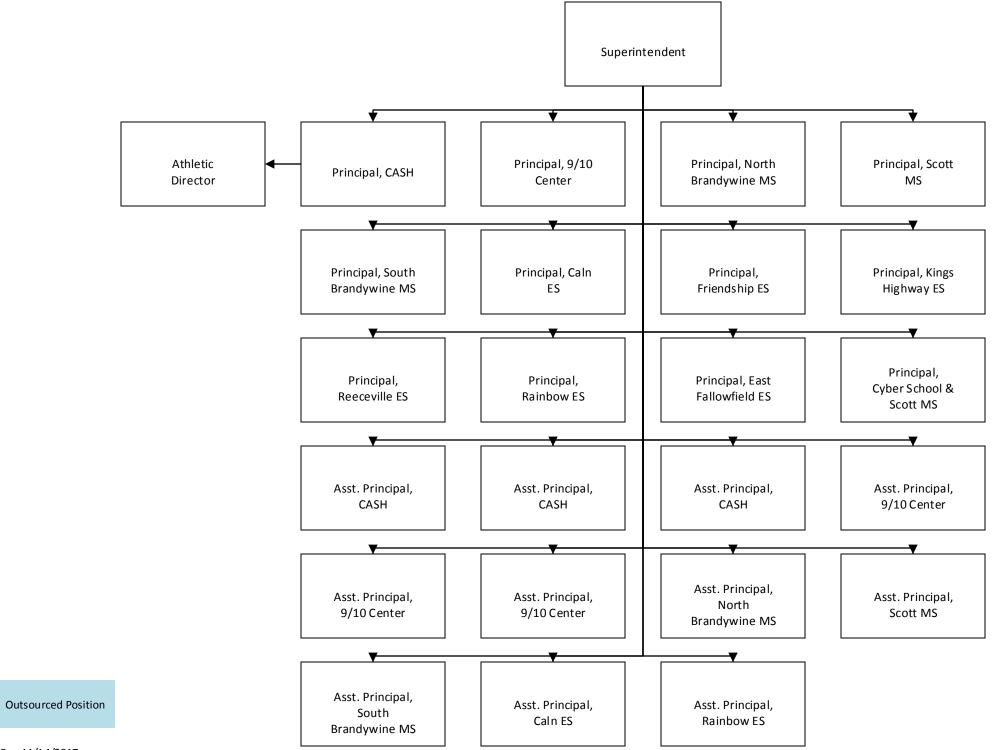
Contact Person Telephone Number

(610)466-2400

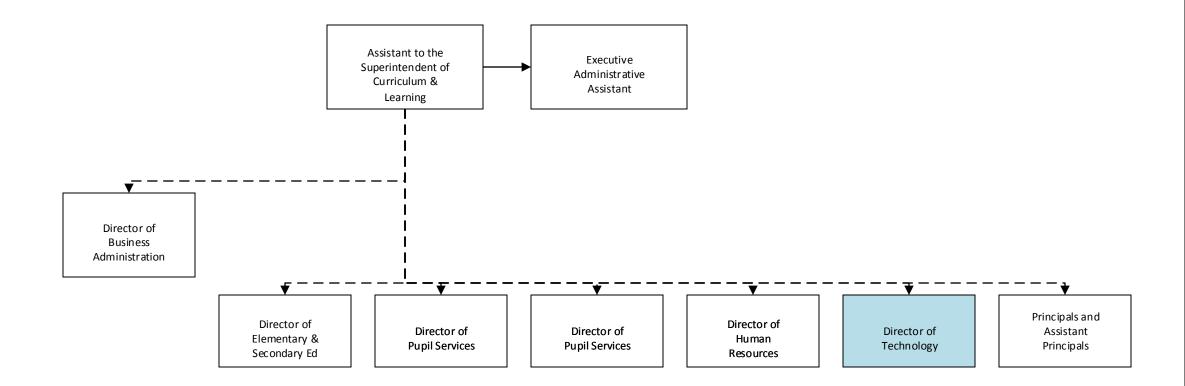
Ext:

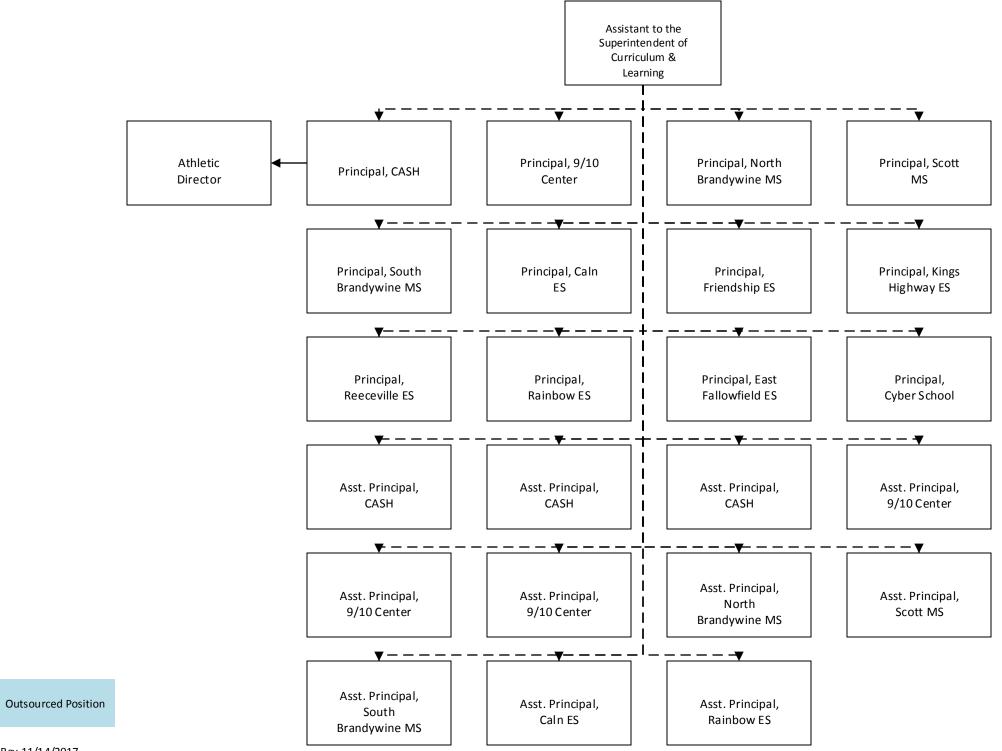
Contact Person Fax Number



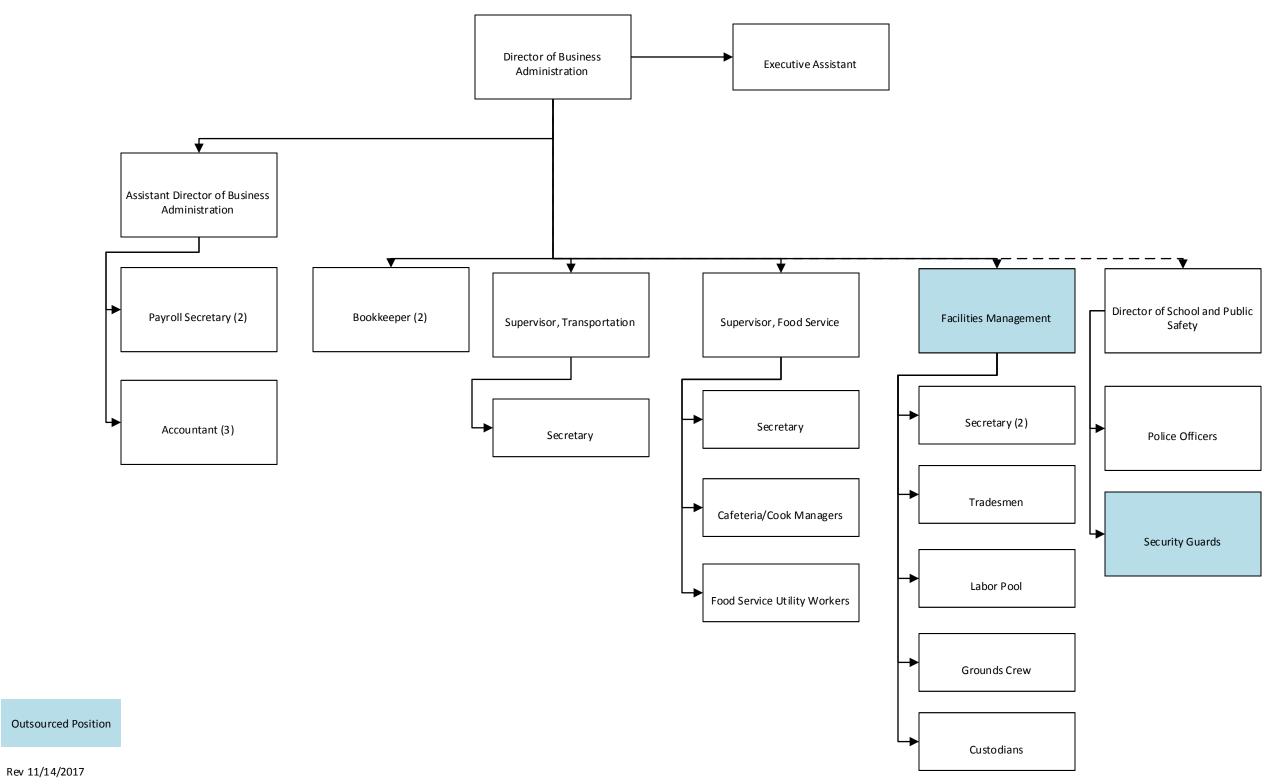


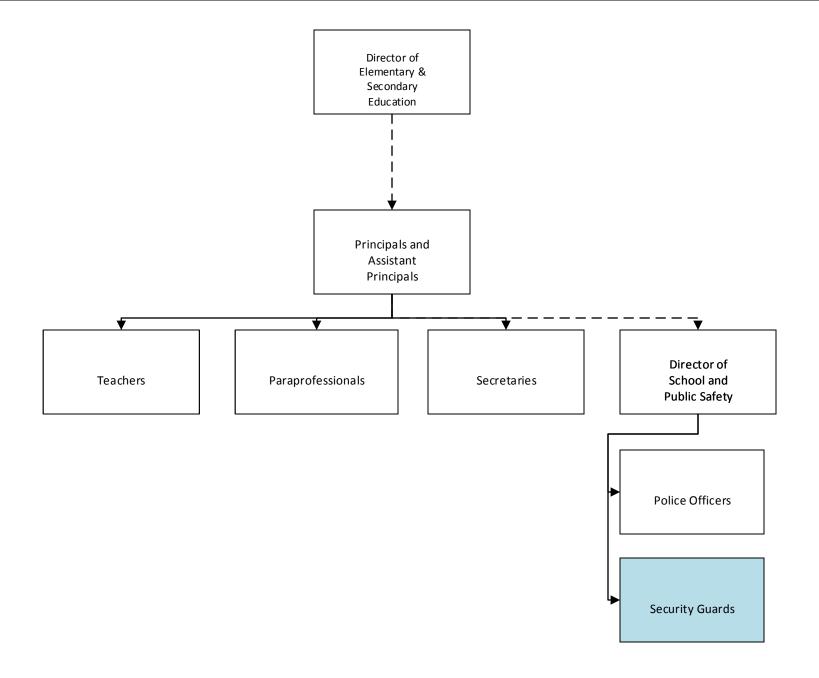
Rev 11/14/2017

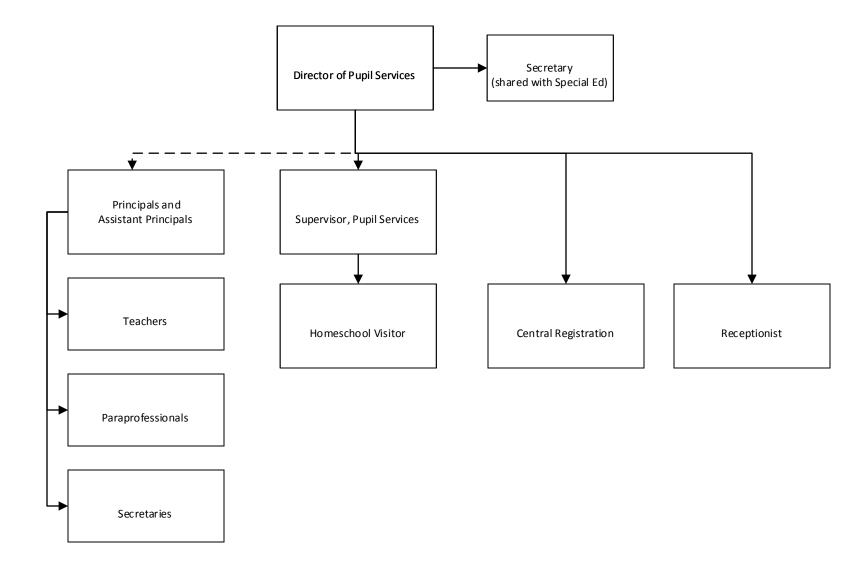


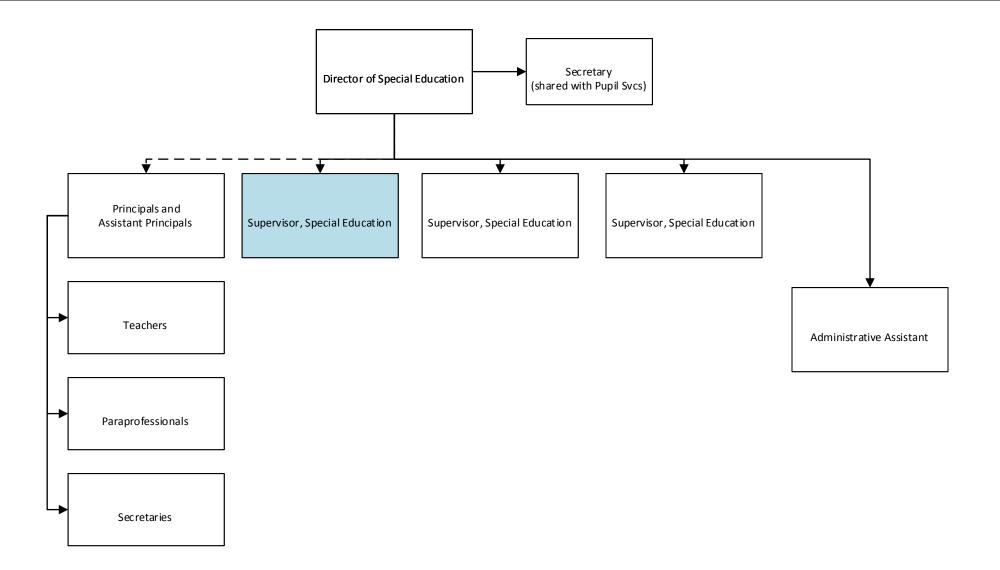


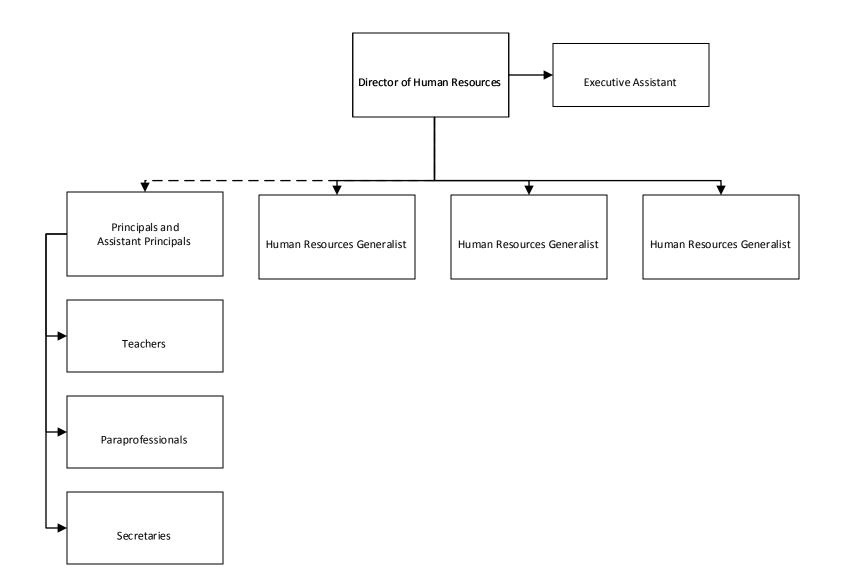
Rev 11/14/2017

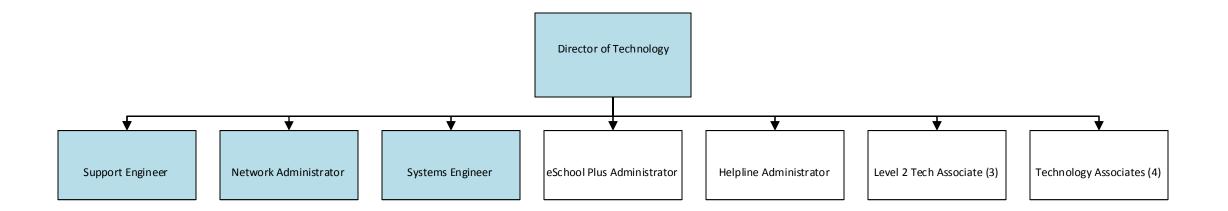












Book	Policy Manual
Section	700 Property
Title	Property Records
Code	706
Status	Active
Adopted	July 25, 2017

# <u>Purpose</u>

The Board recognizes that adequate property and inventory records must be maintained on all buildings, equipment, and physical property under district control.

# **Authority**

The Board directs that a complete inventory, by physical count, of all district-owned equipment and property records of all district buildings and grounds shall be maintained and updated at intervals that coincide with property insurance renewal.

# **Delegation of Responsibility**

It shall be the responsibility of the Business Manager to ensure that equipment inventories are systematically and accurately recorded, updated, and adjusted annually by reference to purchase orders and withdrawal reports. Property records of facilities shall be maintained on an ongoing basis.

# **Guidelines**

Major items of equipment shall be subject to annual physical spot check inventory to determine loss, location or depreciation; any major loss shall be reported to the Board.

Records of consumable supplies shall be maintained on a continuous inventory basis.

No equipment shall be removed for personal or nonschool use, except in accordance with Board policy.[1][2]

Equipment shall be identified with a permanent tag that provides appropriate school district identification.

Legal

Pol. 708
 Pol. 710
 P.S. 510

#### LEA : 124151902 Coatesville Area SD

Printed 12/23/2020 8:59:12 AM

Val Number	Description	<u>_</u>
50160	SOIN: All Governmental Fund General Obligation Bonds must include an amount for Interest Paid during Fiscal Year. Correct data or enter a justification.	E n
50410	SESS - 2140 Psychological Services: SESS Schedule amounts for Special Education vary from prior year by 40% or more. Correct the data or enter a justification.	Г
	SESS Schedule 2140: \$164,657.75 Prior Year SESS Schedule 2140: \$89,706.00	
50440	SESS - 2260 Instruction and Curriculum Development Services: SESS Schedule amounts for Special Education vary from prior year by 40% or more. Correct the data or enter a justification.	ר ii

SESS Schedule 2260: \$476,799.61 Prior Year SESS Schedule 2260: \$306,813.50

# **Justification**

Bonds were issued during 2019. No payments made in 2019-2020

The district hired additional psychologist.

The district updated instructional materials including books and supplies.

Page - 1 of 1

#### LEA : 124151902 Coatesville Area SD

Printed 12/23/2020 8:54:38 AM

Page - 1 of 6

Amounts Expressed in Whole Dollars	<u>General Fund</u> (10)	<u>Student Sponsored</u> <u>Activity Fund</u> (21)	Public Purpose Trust (27)	Other Compt Approved (28)	<u>Athletic / Activity</u> (29)
Assets And Deferred Outflows Of Resources					
Assets					
0100 Cash and Cash Equivalents	12,294,654				
0110 Investments					
0120 Taxes Receivable	7,447,270				
0130 Due From Other Funds	92,143				
0141 Due From Other Governments	2,278,863				
0142 State Revenue Receivable	3,253,651				
0143 Federal Revenue Receivable	496,421				
0145 Other Intergovernmental Revenue Receivable					
0146 Due from Primary Government					
0147 Due from Component Unit					
0150 Other Receivables	118,412				
0170 Inventories					
0180 Prepaid Expenses (Expenditures)					
0190 Other Current Assets	354,000				
Total Assets	\$26,335,414				
0910 Deferred Outflows of Resources					
Total Assets And Deferred Outflows Of Resources	\$26,335,414				

#### LEA : 124151902 Coatesville Area SD

Printed 12/23/2020 8:54:38 AM

Page - 2 of 6

Amounts Expressed in Whole Dollars	<u>Capital Reserve (690, 1850)</u> (31) (31)	Capital Reserve (1431) (32)	<u>Other Capital Projects</u> <u>Fund</u> (39)	<u>Debt Service</u> (40)	<u>Permanent</u> (90)
Assets And Deferred Outflows Of Resources					
Assets					
0100 Cash and Cash Equivalents		880,871	3,025,191		ľ
0110 Investments					ľ
0120 Taxes Receivable					ľ
0130 Due From Other Funds					ľ
0141 Due From Other Governments					ſ
0142 State Revenue Receivable					ſ
0143 Federal Revenue Receivable					ſ
0145 Other Intergovernmental Revenue Receivable					
0146 Due from Primary Government					
0147 Due from Component Unit					
0150 Other Receivables					ſ
0170 Inventories					
0180 Prepaid Expenses (Expenditures)					
0190 Other Current Assets					
Total Assets		\$880,871	\$3,025,191		
0910 Deferred Outflows of Resources					
Total Assets And Deferred Outflows Of Resources		\$880,871	\$3,025,191		

#### LEA : 124151902 Coatesville Area SD

Printed 12/23/2020 8:54:38 AM

Amounts Expressed in Whole Dollars	<u>Total Governmental</u> <u>Funds</u>
Assets And Deferred Outflows Of Resources	
Assets	
0100 Cash and Cash Equivalents	16,200,716
0110 Investments	
0120 Taxes Receivable	7,447,270
0130 Due From Other Funds	92,143
0141 Due From Other Governments	2,278,863
0142 State Revenue Receivable	3,253,651
0143 Federal Revenue Receivable	496,421
0145 Other Intergovernmental Revenue Receivable	
0146 Due from Primary Government	
0147 Due from Component Unit	
0150 Other Receivables	118,412
0170 Inventories	
0180 Prepaid Expenses (Expenditures)	
0190 Other Current Assets	354,000
Total Assets	\$30,241,476
0910 Deferred Outflows of Resources	
Total Assets And Deferred Outflows Of Resources	\$30,241,476

#### LEA : 124151902 Coatesville Area SD

Printed 12/23/2020 8:54:38 AM

Page - 4 of 6

Amounts Expressed in Whole Dollars	<u>General Fund</u> (10)	Student Sponsored Activity Fund	Public Purpose Trust (27)	Other Compt Approved (28)	<u>Athletic / Activity</u> (29)
Liabilities And Deferred Inflows Of Resources And Fund Balances		<u>(21)</u>			
Liabilities					
0400 Due to Other Funds					
0411 Due to Other Governments					
0412 Due to Primary Government					
0413 Due to Component Unit					
0420 Accounts Payable	10,997,223				
0430 Contracts Payable					
0440 Current Portion of Long-Term Debt					
0450 Short-Term Payables					
0461 Accrued Salaries and Benefits	255,801				
0462 Payroll Deductions and Withholding	9,105,287				
0480 Unearned Revenues					
0490 Other Current Liabilities	1,679,582				
Total Liabilities	\$22,037,893				
0950 Deferred Inflows of Resources	5,782,884				
Fund Balances					
0810 Nonspendable Fund Balance					
0820 Restricted Fund Balance					
0830 Committed Fund Balance					
0840 Assigned Fund Balance					
0850 Unassigned Fund Balance	(1,485,363)				
Total Fund Balances	(\$1,485,363)				
Total Liabilities, Deferred Inflows Of Resources And Fund Balances	\$26,335,414				

#### LEA : 124151902 Coatesville Area SD

Printed 12/23/2020 8:54:38 AM

Page - 5 of 6

Amounts Expressed in Whole Dollars	<u>Capital Reserve (690.</u> <u>1850)</u> ( <u>31)</u>	<u>Capital Reserve (1431)</u> (32)	<u>Other Capital Projects</u> <u>Fund</u> (39)	<u>Debt Service</u> (40)	<u>Permanent</u> (90)
Liabilities And Deferred Inflows Of Resources And Fund Balances					
Liabilities					
0400 Due to Other Funds			76,914		
0411 Due to Other Governments					
0412 Due to Primary Government					
0413 Due to Component Unit					
0420 Accounts Payable			922,544		
0430 Contracts Payable					
0440 Current Portion of Long-Term Debt					
0450 Short-Term Payables					
0461 Accrued Salaries and Benefits					
0462 Payroll Deductions and Withholding					
0480 Unearned Revenues					
0490 Other Current Liabilities					
Total Liabilities			\$999,458		
0950 Deferred Inflows of Resources					
Fund Balances					
0810 Nonspendable Fund Balance					
0820 Restricted Fund Balance		880,871	2,025,733		
0830 Committed Fund Balance					
0840 Assigned Fund Balance					
0850 Unassigned Fund Balance					
Total Fund Balances		\$880,871	\$2,025,733		
Total Liabilities, Deferred Inflows Of Resources And Fund Balances	s	\$880,871	\$3,025,191		

#### LEA : 124151902 Coatesville Area SD

Printed 12/23/2020 8:54:38 AM

Amounts Expressed in Whole Dollars	<u>Total Governmental</u> <u>Funds</u>
Liabilities And Deferred Inflows Of Resources And Fund Balances	
Liabilities	
0400 Due to Other Funds	76,914
0411 Due to Other Governments	
0412 Due to Primary Government	
0413 Due to Component Unit	
0420 Accounts Payable	11,919,767
0430 Contracts Payable	
0440 Current Portion of Long-Term Debt	
0450 Short-Term Payables	
0461 Accrued Salaries and Benefits	255,801
0462 Payroll Deductions and Withholding	9,105,287
0480 Unearned Revenues	
0490 Other Current Liabilities	1,679,582
Total Liabilities	\$23,037,351
0950 Deferred Inflows of Resources	5,782,884
Fund Balances	
0810 Nonspendable Fund Balance	
0820 Restricted Fund Balance	2,906,604
0830 Committed Fund Balance	
0840 Assigned Fund Balance	
0850 Unassigned Fund Balance	(1,485,363)
Total Fund Balances	\$1,421,241
Total Liabilities, Deferred Inflows Of Resources And Fund Balances	\$30,241,476

Page - 6 of 6

#### LEA : 124151902 Coatesville Area SD

Printed 12/23/2020 8:54:48 AM

Page - 1 of 6

Amounts Expressed in Whole Dollars	<u>General Fund</u> (10)	Student Sponsored <u>Activity Fund</u> (21)	Public Purpose Trust (27)	Other Compt Approved (28)	<u>Athletic / Activity</u> (29)
Revenues					
6000 Revenue from Local Sources	120,902,877				
7000 Revenue from State Sources	53,304,909				
8000 Revenue from Federal Sources	3,596,777				
Total Revenues	\$177,804,563				
Expenditures					
1000 Instruction	134,895,805				
2000 Support Services	38,365,624				
3000 Operation of Non-Instructional Services	1,010,761				
4000 Facilities Acquisition, Construction and Improvement Services					
5110 Debt Service	9,839,216				
5130 Refund of Prior Year Revenues / Receipts	1,270				
Total Expenditures	\$184,112,676				
Excess (Deficiency) Of Revenues Over Expenditures	(\$6,308,113)				
Other Financing Sources (Uses)					
9110 Face Value of Bonds Issued					
9120 Proceeds from Refunding of Bonds					
9130 Bond Premiums					
9200 Proceeds from Extended-Term Financing					
9300 Interfund Transfers - IN					
9400 Sale of or Compensation for Loss of Fixed Assets					
9710 Transfers from Component Units					
9720 Transfers from Primary Governments					
9910 Other Financing Sources Not Listed in the 9000 Series					
9990 Insurance Recoveries	38,202				
5120 Debt Service – Refunded Bonds					
5150 Bond Discounts					
5200 Interfund Transfers – Out					

5300 Transfers Out to Component Units/Primary Governments

**Total Other Financing Sources (Uses)** 

\$38,202

LEA : 124151902 Coatesville Area SD

Printed 12/23/2020 8:54:48 AM

# Page - 2 of 6

Amounts Expressed in Whole Dollars	<u>Capital Reserve (690, 1850)</u>	Capital Reserve (1431) (32)	Fund	Debt Service Permanent (40) (90)
Revenues	<u>(31)</u>		<u>(39)</u>	
6000 Revenue from Local Sources		11,629	62,039	
7000 Revenue from State Sources			,	
8000 Revenue from Federal Sources				
Total Revenues		\$11,629	\$62,039	
Expenditures				
1000 Instruction				
2000 Support Services		18,000	658,389	
3000 Operation of Non-Instructional Services				
4000 Facilities Acquisition, Construction and Improvement Services			2,351,614	
5110 Debt Service			4,804	
5130 Refund of Prior Year Revenues / Receipts				
Total Expenditures		\$18,000	\$3,014,807	
Excess (Deficiency) Of Revenues Over Expenditures		(\$6,371)	(\$2,952,768)	
Other Financing Sources (Uses)				
9110 Face Value of Bonds Issued				
9120 Proceeds from Refunding of Bonds			28,986,000	
9130 Bond Premiums				
9200 Proceeds from Extended-Term Financing				
9300 Interfund Transfers - IN				
9400 Sale of or Compensation for Loss of Fixed Assets				
9710 Transfers from Component Units				
9720 Transfers from Primary Governments				
9910 Other Financing Sources Not Listed in the 9000 Series				
9990 Insurance Recoveries				
5120 Debt Service – Refunded Bonds			28,435,967	
5150 Bond Discounts				
5200 Interfund Transfers – Out				
5300 Transfers Out to Component Units/Primary Governments				
Total Other Financing Sources (Uses)			\$550,033	

#### LEA : 124151902 Coatesville Area SD

Printed 12/23/2020 8:54:48 AM

Amounts Expre	essed in Whole Dollars	<u>Total Governmental</u> <u>Funds</u>
Revenues		
6000 Revenue from Local Sou	rces	120,976,545
7000 Revenue from State Sou	rces	53,304,909
8000 Revenue from Federal S	ources	3,596,777
otal Revenues		\$177,878,231
xpenditures		
1000 Instruction		134,895,805
2000 Support Services		39,042,013
3000 Operation of Non-Instruc	tional Services	1,010,761
4000 Facilities Acquisition, Col	nstruction and Improvement Services	2,351,614
5110 Debt Service		9,844,020
5130 Refund of Prior Year Rev	renues / Receipts	1,270
otal Expenditures		\$187,145,483
xcess (Deficiency) Of Revenues (	Over Expenditures	(\$9,267,252)
ther Financing Sources (Uses)		
9110 Face Value of Bonds Issu	Jed	
9120 Proceeds from Refunding	g of Bonds	28,986,000
9130 Bond Premiums		
9200 Proceeds from Extended	-Term Financing	
9300 Interfund Transfers - IN		
9400 Sale of or Compensation	for Loss of Fixed Assets	
9710 Transfers from Compone	nt Units	
9720 Transfers from Primary G	Governments	
9910 Other Financing Sources	Not Listed in the 9000 Series	
9990 Insurance Recoveries		38,202
		28,435,967
5120 Debt Service – Refunded	Bonds	20,430,907
5120 Debt Service – Refundec 5150 Bond Discounts	Bonds	20,433,907
		20,430,907

Total Other Financing Sources (Uses) \$588,235

LEA : 124151902 Coatesville Area SD

Printed 12/23/2020 8:54:48 AM

#### Statement of Revenues, Expenditures, and Changes in Fund Balances - Governmental Funds (REG)

# Page - 4 of 6

Amounts Expressed in Whole Dollars	<u>General Fund</u> (10)	Student Sponsored Activity Fund (21)	Public Purpose Trust (27)	Other Compt Approved (28)	<u>Athletic / Activity</u> (29)
Special And Extraordinary Items					
9920 Special Items – Gains					
9930 Extraordinary Items – Gains					
5520 Special Items – Losses					
5530 Extraordinary Items – Losses					
Net Change In Fund Balances	(\$6,269,911)				
Fund Balance					
0001 Fund Balance - Beginning of Fiscal Year	4,784,547				
Fund Balance - End Of Year	(\$1,485,364)				

LEA : 124151902 Coatesville Area SD

Printed 12/23/2020 8:54:48 AM

# Page - 5 of 6

Amounts Expressed in Whole Dollars	<u>Capital Reserve (690.</u> <u>1850)</u> ( <u>31)</u>	<u>Capital Reserve (1431)</u> (32)	<u>Other Capital Projects</u> <u>Fund</u> (39)	<u>Debt Service</u> (40)	<u>Permanent</u> (90)
Special And Extraordinary Items	<u>1017</u>		<u>(00)</u>		
Special And Extraordinary items					
9920 Special Items – Gains					
9930 Extraordinary Items – Gains					
5520 Special Items – Losses					
5530 Extraordinary Items – Losses					
Net Change In Fund Balances		(\$6,371)	(\$2,402,735)		
Fund Balance					

0001 Fund Balance - Beginning of Fiscal Year	887,242	4,428,468	
Fund Balance - End Of Year	\$880,871	\$2,025,733	

Page 25

#### LEA : 124151902 Coatesville Area SD

Printed 12/23/2020 8:54:48 AM

Amounts Expressed in Whole Dollars	<u>Total Governmental</u> <u>Funds</u>
Special And Extraordinary Items	
9920 Special Items – Gains	
9930 Extraordinary Items – Gains	
5520 Special Items – Losses	
5530 Extraordinary Items – Losses	
Net Change In Fund Balances	(\$8,679,017)
Fund Balance	
0001 Fund Balance - Beginning of Fiscal Year	10,100,257

Page - 6 of 6

\$1,421,240

# LEA : 124151902 Coatesville Area SD

Printed 12/23/2020 8:54:54 AM

Page - 1 of 2

Amounts Expressed in Whole Dollars	<u>Food Service</u> (51)	Child Care Other Operations (52)	r <u>Enterprise</u> <u>TOTAL</u> (58)	Internal Service (60)
Assets And Deferred Outflows Of Resources		(0-7		
Current Assets				
0100 Cash and Cash Equivalents	767,150		767,150	
0110 Investments				
0130 Due From Other Funds				
0141 Due From Other Governments				
0142 State Revenue Receivable				
0143 Federal Revenue Receivable				
0146 Due from Primary Government				
0147 Due from Component Unit				
0150 Other Receivables	12,496		12,496	
0170 Inventories	31,524		31,524	
0180 Prepaid Expenses (Expenditures)				
0190 Other Current Assets				
Total Current Assets	\$811,170		\$811,170	
Noncurrent Assets				
0211 Land				
0212 Site Improvements (Net)				
0220 Buildings and Building Improvements (Net)				
0230 Machinery, Equipment and Furniture (Net)				
0250 Construction in Progress				
0260 Long Term Prepayments				
0290 Other Noncurrent Assets				
Total Noncurrent Assets				
0910 Deferred Outflows of Resources	344,763		344,763	
Total Assets And Deferred Outflows Of Resources	\$1,155,933		\$1,155,933	

# LEA : 124151902 Coatesville Area SD

Printed 12/23/2020 8:54:54 AM

Page - 2 of 2

Amounts Expressed in Whole Dollars	Food Service (51)	<u>Child Care</u> <u>Operations</u> (52)	<u>Other Enterprise</u> (58)	TOTAL	Internal Service (60)
Liabilities And Deferred Inflows Of Resources And Net Position					
Current Liabilities					
0400 Due to Other Funds	15,229			15,229	
0411 Due to Other Governments					
0413 Due to Component Unit					
0420 Accounts Payable	45,805			45,805	
0430 Contracts Payable					
0440 Current Portion of Long-Term Debt	69,599			69,599	
0450 Short-Term Payables					
0461 Accrued Salaries and Benefits	25,154			25,154	
0462 Payroll Deductions and Withholding					
0480 Unearned Revenues					
0490 Other Current Liabilities					
Total Current Liabilities	\$155,787			\$155,787	
Noncurrent Liabilities					
0510 Bonds Payable					
0520 Extended-Term Financing Agreements Payable					
0530 Lease-Purchase Obligations					
0540 Accumulated Compensated Absences					
0550 Authority Lease Obligations					
0560 Other Post-Employment Benefits (OPEB)	187,732			187,732	
0570 Net Pension Liability	2,685,000			2,685,000	
0599 Other Noncurrent Liabilities					
Total Noncurrent Liabilities	\$2,872,732			\$2,872,732	
Total Liabilities	\$3,028,519			\$3,028,519	
0950 Deferred Inflows of Resources	480,000			480,000	
Net Position					
0791 Net Investment in Capital Assets					
0008 Restricted Net Position (0792 – 0798)					
0799 Unrestricted Net Position	(2,352,586)			(2,352,586)	
Total Net Position	(\$2,352,586)			(\$2,352,586)	
Total Liabilities And Deferred Inflows Of Resources And Net Position	\$1,155,933			\$1,155,933	

# Page - 1 of 2

# LEA : 124151902 Coatesville Area SD

Printed 12/23/2020 8:55:05 AM

Amounts Expressed in Whole Dollars	Food Service (51)	Child Care Operations (52)	Other Enterprise (58)	TOTAL	Internal Service (60)
Operating Revenues	+		4 <del>/</del>		****
6600 Food Service Revenue	98,847			98,847	
0071 Charges for Services					
0072 Other Operating Revenue	30,767			30,767	
Total Operating Revenues	\$129,614			\$129,614	
Operating Expenses					
100 Personnel Services – Salaries	853,360			853,360	ļ
200 Personnel Services – Employee Benefits	451,862			451,862	ļ
300 Purchased Professional and Technical Services	8,846			8,846	
400 Purchased Property Services	7,384			7,384	
500 Other Purchased Services	1,110			1,110	
600 Supplies	1,575,335			1,575,335	
740 Depreciation					
810 Dues and Fees	357			357	
890 Miscellaneous Expenditures					
Total Operating Expenses	\$2,898,254			\$2,898,254	
Operating Income (Loss)	(\$2,768,640)			(\$2,768,640)	
Non Operating Revenues (Expenses)					
6500 Earnings on Investments	11,111			11,111	
6920 Contributions and Donations from Private Sources					
6930 Gains or Losses on Sale of Fixed Assets					
6991 Refunds of a Prior Year Expenditure					
7000 Revenue from State Sources	286,812			286,812	
8000 Revenue from Federal Sources	2,540,600			2,540,600	
9990 Insurance Recoveries					
820 Claims and Judgments Against the LEA					
830 Interest					
TOTAL Non Operating Revenues (Expenses)	\$2,838,523			\$2,838,523	
Income (Loss) Before Contributions And Transfers	\$69,883			\$69,883	

# LEA : 124151902 Coatesville Area SD

Printed 12/23/2020 8:55:05 AM

Amounts Expressed in Whole Dollars	<u>Food Service</u> <u>Chil</u> (51)	Id Care Operations (52)	<u>Other Enterprise</u> (58)	<u>TOTAL</u>	Internal Service (60)
Contributions, Transfers, and Special and Extraordinary Items			<b>-</b> ,		
5200 Interfund Transfers – Out					
5300 Transfers Out to Component Units/Primary Governments					
5520 Special Items – Losses					
5530 Extraordinary Items – Losses					
9300 Interfund Transfers - IN					
9500 Capital Contributions					
9700 Transfers IN From Component Units/Primary Governments					
9920 Special Items – Gains					
9930 Extraordinary Items – Gains					
Change In Net Position	\$69,883			\$69,883	
0002 Net Position - Beginning of Fiscal Year	(2,422,471)			(2,422,471)	
0003 Accounting Changes / Residual Equity Transfers					
Net Position - End Of Year	(\$2,352,588)			(\$2,352,588)	

#### LEA : 124151902 Coatesville Area SD

Printed 12/23/2020 8:55:27 AM

Page - 1 of 4

Amounts Expressed in Whole Dollars	Food Service (51)	Child Care Operations (52)	<u>Other Enterprise</u> (58)	TOTAL	Internal Service(60)
Cash Flows From Operating Activities					
0011 Cash Receipts From Users	138,557			138,557	
0012 Cash Receipts From Assessments Made to Other Funds					
0013 Cash Receipts From Earnings on Investments					
0014 Cash Receipts From Other Operating Revenue					
0015 Cash Payments To Employees For Services	1,406,754			1,406,754	
0016 Cash Payments For Insurance Claims					
0017 Cash Payments To Suppliers For Goods and Services	1,559,150			1,559,150	
0018 Cash Payments For Other Operating Expenses					
Net Cash Provided By (Used For) Operating Activities	(\$2,827,347)			(\$2,827,347)	
Cash Flows From Non-Capital Financing Activities					
0021 Receipts From Local Sources - 6000					
0022 Receipts From State Sources - 7000	286,812			286,812	
0023 Receipts From Federal Sources -8000	2,540,600			2,540,600	
0024 Notes and Loans Received (Repaid)					
0025 Interest Paid on Notes/Loans - 5100-830					
0026 Operating Transfers In (Out)/Residual Equity Trans					
0027 Operating Transfers In (Out) Primary Government / Comp Unit					
0028 Receipts From Refund of Prior Year Expenditures - 6991					
0029 Special and Extraordinary Gains (losses)					
0030 Receipts from Insurance Recoveries -9990					
Net Cash Prov By (Used for) Non-Capital Financing Activities	\$2,827,412			\$2,827,412	
Cash Flows From Capital and Related Financing Activities					
0031 Payments For Fac Acq, Const, and Imp - 4000					
0032 Gain / (Loss) on Sale of Fixed Assets - 6930					
0033 Proceeds From Extended Term Financing - 9200					
0034 Principal Paid on Financing Agreements					
0035 Interest Paid on Financing Agreements - 5100-830					
0036 (Inc) Dec in Contributed Capital					
Net Cash Prov By (Used for) Capital and Related Financing Activities					
Cash Flows From Investing Activities					
0041 Earnings on Investments - 6500	11,111			11,111	
0042 Purchase of Inv Securities / Deposits to Inv Pools					
0043 Receipts From Investment Pool Withdrawals					
0044 Proceeds from Sale and Maturity of Inv Securities					

#### LEA : 124151902 Coatesville Area SD

Printed 12/23/2020 8:55:27 AM

0045 Loans Received (Paid)

Net Cash Prov By (Used for) Investing Activities

\$11,111

Statement of Cash Flows - Proprietary Funds (CFP)

Page - 2 of 4

\$11,111

# LEA : 124151902 Coatesville Area SD

Printed 12/23/2020 8:55:27 AM

Page - 3 of 4

	Food Service (51)	Child Care Operations (52)	Other Enterprise (58)	TOTAL	Internal Service (60)
Net Increase (Decrease) in Cash Flows	11,176			11,176	
0004 Cash and Cash Equivalents Beginning of Year	755,974			755,974	
Cash and Cash Equivalents at Year End	\$767,150			\$767,150	
Reconciliation of Operating Income (Loss) To Net Cash Provided by (Used For) Operating Activities					
0005 Operating Income (Loss) per REP	(2,768,640)			(2,768,640)	
Adjustments					
0051 Depreciation and Net Amortization					
0052 Provision for Uncollectible Accounts					
0053 Other Adjustments					
Effect of Changes in Assets, Liabilities, Deferred Outflows and Deferred Inflows					
0054 (Inc) Dec In Accounts Receivable (0120-0150)	9,642			9,642	
0055 Advances to Other Funds (0160)					
0056 (Inc) Dec in Inventories (0170)	(12,161)			(12,161)	
0057 (Inc) Dec in Prepaid Expenses (0180)					
0058 (Inc) Dec in Other Current or Noncurrent Assets					
0064 Deferred Outflows (0910)	45,335			45,335	
0059 Inc (Dec) in Accounts Payable (0400-0450)					
0060 Inc (Dec) in Accrued Salaries/Benefits (0461)					
0065 Inc (Dec) in Net Pension Liabilities (0570)	(124,000)			(124,000)	
0066 Inc (Dec) in Other Postemp Benefit Oblig (0560)	22,477			22,477	
0061 Inc (Dec) in Payroll Deductions/Withholding (0462)					
0062 Inc (Dec) in Unearned Revenue (0480)					
0063 Inc (Dec) in Other Current or Noncurrent Liabilities					
0067 Deferred Inflows (0950)					
Total Adjustments	(\$58,707)			(\$58,707)	
Cash Provided By (Used for) Total	(\$2,827,347)			(\$2,827,347)	

#### LEA : 124151902 Coatesville Area SD

Printed 12/23/2020 8:55:27 AM

Page - 4 of 4

#### COMBINED STATEMENT OF CASH FLOWS

#### SCHEDULE OF NONCASH INVESTING, CAPITAL, AND FINANCING ACTIVITIES

Explanation of Transaction and Balance Sheet Effect

Total

Amount

#### LEA : 124151902 Coatesville Area SD

Printed 12/23/2020 8:55:40 AM

_		
Page -	1 of 4	

Amounts Expressed in Whole Dollars	Private Purpose Trust (71)	Investment Trust (72)	Pension Trust (73)	Student Activity Custodial (81)
Assets And Deferred Outflows Of Resources				
Assets				
0100 Cash and Cash Equivalents	183,442			145,048
0110 Investments				
0130 Due From Other Funds				
0140 Due from Other Governments, Primary Government and Compor Units	nent			
0150 Other Receivables				
0170 Inventories				
0180 Prepaid Expenses (Expenditures)				
0190 Other Current Assets				
0220 Buildings and Building Improvements (Net)				
0230 Machinery, Equipment and Furniture (Net)				
Total Assets	\$183,442			\$145,048
0910 Deferred Outflows of Resources				
Total Assets And Deferred Outflows Of Resources	\$183,442			\$145,048

Page - 2 of 4

#### LEA : 124151902 Coatesville Area SD

Printed 12/23/2020 8:55:40 AM

Amounts Expressed in Whole Dollars	<u>Other Custodial</u> (89)	Fiduciary Component Units (98)	Total Fiduciary Funds
Assets And Deferred Outflows Of Resources			
Assets			
0100 Cash and Cash Equivalents	146,135		474,625
0110 Investments			
0130 Due From Other Funds			
0140 Due from Other Governments, Primary Government and Compone Units	ent		
0150 Other Receivables			
0170 Inventories			
0180 Prepaid Expenses (Expenditures)			
0190 Other Current Assets			
0220 Buildings and Building Improvements (Net)			
0230 Machinery, Equipment and Furniture (Net)			
Total Assets	\$146,135		\$474,625
0910 Deferred Outflows of Resources			
Total Assets And Deferred Outflows Of Resources	\$146,135		\$474,625

Page - 3 of 4

#### LEA : 124151902 Coatesville Area SD

Printed 12/23/2020 8:55:40 AM

Amounts Expressed in Whole Dollars	<u>Private Purpose Trust</u> (71)	<u>Investment Trust</u> (72)	<u>Pension Trust</u> <u>(73)</u>	<u>Student Activity Custodial</u> (81)
Liabilities, Deferred Inflows Of Resources And Net Position				
Liabilities				
0400 Due to Other Funds				
0410 Due to Other Governments, Primary Government and Comp Units	ponent			
0420 Accounts Payable	1,035			
0430 Contracts Payable				
0450 Short-Term Payables				
0460 Payroll Accruals and Withholdings				
0480 Unearned Revenues				
0490 Other Current Liabilities				145,048
Total Liabilities	\$1,035			\$145,048
0950 Deferred Inflows of Resources				
Net Position				
0791 Net Investment in Capital Assets				
0009 Restricted Net Position (0792 - 0798)				
0799 Unrestricted Net Position	182,407			
Total Net Position	\$182,407			
Total Liabilities, Deferred Inflows Of Resources And Net Position	\$183,442			\$145,048

Page - 4 of 4

#### LEA : 124151902 Coatesville Area SD

Printed 12/23/2020 8:55:40 AM

Amounts Expressed in Whole Dollars	<u>Other Custodial</u> (89)	Fiduciary Component Units (98)	Total Fiduciary Funds
Liabilities, Deferred Inflows Of Resources And Net Position			
Liabilities			
0400 Due to Other Funds			
0410 Due to Other Governments, Primary Government and Compo Units	onent		
0420 Accounts Payable	3,140		4,175
0430 Contracts Payable			
0450 Short-Term Payables			
0460 Payroll Accruals and Withholdings			
0480 Unearned Revenues			
0490 Other Current Liabilities	142,995		288,043
Total Liabilities	\$146,135		\$292,218
0950 Deferred Inflows of Resources			
Net Position			
0791 Net Investment in Capital Assets			
0009 Restricted Net Position (0792 - 0798)			
0799 Unrestricted Net Position			182,407
Total Net Position			\$182,407
Total Liabilities, Deferred Inflows Of Resources And Net Position	\$146,135		\$474,625

#### LEA : 124151902 Coatesville Area SD

Printed 12/23/2020 8:55:49 AM

Page - 1 of 2

Amounts Expressed in Whole Dollars	Private Purpose Trust (71)	Investment Trust (72)	<u>Pension Trust</u> (73)	<u>Student Activity</u> <u>Custodial</u> (81)	Other Custodial Fiduciary Component (89) Units (98)
Additions					
0091 Gifts and Contributions					
0095 Net Investment Earnings					
0092 Other Additions	2,557				
Deductions					
0093 Scholarships Awarded	5,200				
0094 Other Deductions					
Change In Net Position	(\$2,643)				
0006 Net Position – Beginning of Fiscal Year	185,049				
0007 Net Position Held in Trust for Pension Benefits					
Net Position - End of Fiscal Year	\$182,406				

#### LEA : 124151902 Coatesville Area SD

Printed 12/23/2020 8:55:49 AM

Amounts Expressed in Whole Dollars	<u>Total Fiduciary</u> <u>Funds</u>
Additions	
0091 Gifts and Contributions	
0095 Net Investment Earnings	
0092 Other Additions	2,557
Deductions	
0093 Scholarships Awarded	5,200
0094 Other Deductions	
Change In Net Position	(\$2,643)
0006 Net Position – Beginning of Fiscal Year	185,049
0007 Net Position Held in Trust for Pension Benefits	
Net Position - End of Fiscal Year	\$182,406

Page - 2 of 2

LEA : 124151902 Coatesville Area SD

Printed 12/23/2020 8:55:54 AM

General Fund (10)

Page - 1 of 4

	Revenue Reported In Current Year	Current Year <u>Tax Accrual</u>	Prior Year <u>Tax Accrual</u>	Taxes Collected In Current Year
Revenue from Local Sources				
6111 Current Real Estate Taxes	102,288,725.95			102,288,725.95
6112 Interim Real Estate Taxes	596,714.97			596,714.97
6113 Public Utility Realty Taxes	99,842.51			99,842.51
6114 Payments in Lieu of Current Taxes - State / Local	234.10			234.10
6143 Current Act 511 Local Services Taxes	82,095.28			82,095.28
6151 Current Act 511 Earned Income Taxes	8,679,619.74	1,821,801.83	1,668,224.99	8,526,042.90
6153 Current Act 511 Real Estate Transfer Taxes	1,729,870.53	88,118.63	163,214.81	1,804,966.71
6411 Delinquent Real Estate Taxes	4,132,305.68	1,163,882.28	800,580.24	3,769,003.64
6500 Earnings on Investments	745,518.25			
6700 Revenues from LEA Activities	178,908.96			
6832 Federal IDEA Revenue Received as Pass Through	1,203,674.17			
6910 Rentals	228,752.71			
6920 Contributions and Donations from Private Sources	421,989.10			
6944 Receipts from Other LEAs in Pennsylvania - Education	269,021.34			
6992 Energy Efficiency Revenues and Incentives	52,266.40			
6999 Other Revenues Not Specified Above	193,336.85			
TOTAL Revenue from Local Sources	\$120,902,876.54	\$3,073,802.74	\$2,632,020.04	\$117,167,626.06

#### Revenue Reported In Current Year

Revenue from State Sources		
7111 Basic Education Funding-Formula	25,838,044.67	
7112 Basic Education Funding-Social Security	1,428,908.87	
7160 Tuition for Orphans Subsidy	21,730.22	
7271 Special Education funds for School-Aged Pupils	5,613,400.04	
7311 Pupil Transportation Subsidy	5,860,652.49	
7312 Nonpublic and Charter School Pupil Transportation Subsidy	1,425,655.00	
7320 Rental and Sinking Fund Payments / Building Reimbursement Subsidy	520,412.13	
7330 Health Services (Medical, Dental, Nurse, Act 25)	112,446.72	
7340 State Property Tax Reduction Allocation	3,929,788.97	
7361 School Safety and Security Grants	138,000.00	
7505 Ready to Learn Block Grant	1,103,925.00	
7506 PAsmart Grants	7,777.76	
7820 State Share of Retirement Contributions	7,304,167.17	
TOTAL Revenue from State Sources	\$53,304,909.04	

#### Revenue Reported In Current Year

Revenue from Federal Sources		
8514 NCLB, Title I - Improving the Academic Achievement of the Disadvantaged	1,544,062.36	
8515 NCLB, Title II - Preparing, Training and Recruiting High Quality Teachers and Principals	157,552.53	
8516 NCLB, Title III - Language Instruction for Limited English Proficient and Immigrant Students	102,237.01	
8517 NCLB, Title IV - 21St Century Schools	55,195.44	
8749 Other CARES Act Funding	11,278.00	
8810 School-Based Access Medicaid Reimbursement Program (SBAP) Reimbursements (Access)	1,586,253.31	
8820 Medical Assistance Reimbursement for Administrative Claiming (Quarterly) Program	140,198.76	
TOTAL Revenue from Federal Sources	\$3,596,777.41	

# Page - 4 of 4

Revenue	Reported
In Cu	ront Voor

#### In Current Year

Other Financing Sources				
9990 Insurance Recoveries	38,201.65			
TOTAL Other Financing Sources	\$38,201.65			
TOTAL FROM ALL SOURCES	\$177,842,764.64	\$3,073,802.74	\$2,632,020.04	\$117,167,626.06

Printed 12/23/2020 8:55:59 AM

Page - 1 of 4

	<u>General Fund (10)</u>	Student Sponsored Activity Fund (21)	<u>Public Purpose</u> <u>Trust (27)</u>	Other Compt Approved (28)	<u>Athletic / Activity</u> (29)	<u>Capital Reserve</u> (690, 1850) (31)
6000 Revenue from Local Sources						
6111 Current Real Estate Taxes	102,288,725.95					
6112 Interim Real Estate Taxes	596,714.97					
6113 Public Utility Realty Taxes	99,842.51					
6114 Payments in Lieu of Current Taxes - State / Local	234.10					
6143 Current Act 511 Local Services Taxes	82,095.28					
6151 Current Act 511 Earned Income Taxes	8,679,619.74					
6153 Current Act 511 Real Estate Transfer Taxes	1,729,870.53					
6411 Delinquent Real Estate Taxes	4,132,305.68					
6500 Earnings on Investments	745,518.25					
6700 Revenues from LEA Activities	178,908.96					
6832 Federal IDEA Revenue Received as Pass Through	1,203,674.17					
6910 Rentals	228,752.71					
6920 Contributions and Donations from Private Sources	421,989.10					
6944 Receipts from Other LEAs in Pennsylvania - Education	269,021.34					
6992 Energy Efficiency Revenues and Incentives	52,266.40					
6999 Other Revenues Not Specified Above	193,336.85					
6000 Total Revenue from Local Sources	\$120,902,876.54					
7000 Revenue from State Sources						
7111 Basic Education Funding-Formula	25,838,044.67					
7112 Basic Education Funding-Social Security	1,428,908.87					
7160 Tuition for Orphans Subsidy	21,730.22					
7271 Special Education funds for School-Aged Pupils	5,613,400.04					
7311 Pupil Transportation Subsidy	5,860,652.49					
7312 Nonpublic and Charter School Pupil Transportation Subsidy	1,425,655.00					
7320 Rental and Sinking Fund Payments / Building Reimbursement Subsidy	520,412.13					
7330 Health Services (Medical, Dental, Nurse, Act 25)	112,446.72					
7340 State Property Tax Reduction Allocation	3,929,788.97					
7361 School Safety and Security Grants	138,000.00					
7505 Ready to Learn Block Grant	1,103,925.00					
7506 PAsmart Grants	7,777.76					
7820 State Share of Retirement Contributions	7,304,167.17					
7000 Total Revenue from State Sources	\$53,304,909.04					
8000 Revenue from Federal Sources						
8514 NCLB, Title I - Improving the Academic Achievement of the Disadvantaged	1,544,062.36					

#### LEA : 124151902 Coatesville Area SD

Printed 12/23/2020 8:55:59 AM

Page -	2	of	4	
--------	---	----	---	--

	<u>Capital Reserve</u> (1431) (32)	<u>Other Capital</u> Projects Fund (39)	<u>Debt Service (40)</u>	Permanent (90)	<u>Total</u>
6000 Revenue from Local Sources					
6111 Current Real Estate Taxes					102,288,725.95
6112 Interim Real Estate Taxes					596,714.97
6113 Public Utility Realty Taxes					99,842.51
6114 Payments in Lieu of Current Taxes - State / Local					234.10
6143 Current Act 511 Local Services Taxes					82,095.28
6151 Current Act 511 Earned Income Taxes					8,679,619.74
6153 Current Act 511 Real Estate Transfer Taxes					1,729,870.53
6411 Delinquent Real Estate Taxes					4,132,305.68
6500 Earnings on Investments	11,629.39	62,038.82			819,186.46
6700 Revenues from LEA Activities					178,908.96
6832 Federal IDEA Revenue Received as Pass Through					1,203,674.17
6910 Rentals					228,752.71
6920 Contributions and Donations from Private Sources					421,989.10
6944 Receipts from Other LEAs in Pennsylvania - Education					269,021.34
6992 Energy Efficiency Revenues and Incentives					52,266.40
6999 Other Revenues Not Specified Above					193,336.85
6000 Total Revenue from Local Sources	\$11,629.39	\$62,038.82			\$120,976,544.75
7000 Revenue from State Sources					
7111 Basic Education Funding-Formula					25,838,044.67
7112 Basic Education Funding-Social Security					1,428,908.87
7160 Tuition for Orphans Subsidy					21,730.22
7271 Special Education funds for School-Aged Pupils					5,613,400.04
7311 Pupil Transportation Subsidy					5,860,652.49
7312 Nonpublic and Charter School Pupil Transportation Subsidy					1,425,655.00
7320 Rental and Sinking Fund Payments / Building Reimbursement Subsidy					520,412.13
7330 Health Services (Medical, Dental, Nurse, Act 25)					112,446.72
7340 State Property Tax Reduction Allocation					3,929,788.97
7361 School Safety and Security Grants					138,000.00
7505 Ready to Learn Block Grant					1,103,925.00
7506 PAsmart Grants					7,777.76
7820 State Share of Retirement Contributions					7,304,167.17
7000 Total Revenue from State Sources					\$53,304,909.04
8000 Revenue from Federal Sources					

 $8514\ \text{NCLB},\ \text{Title I}$  - Improving the Academic Achievement of the Disadvantaged

#### LEA : 124151902 Coatesville Area SD

Printed 12/23/2020 8:55:59 AM

Page -	3 of 4
--------	--------

	<u>General Fund (10)</u>	Student Sponsored Activity Fund (21)	Public Purpose Trust (27)	Other Compt Approved (28)	<u>Athletic / Activity</u> (29)	<u>Capital Reserve</u> (690, 1850) (31)
8000 Revenue from Federal Sources						
8515 NCLB, Title II - Preparing, Training and Recruiting High Quality Teachers and Principals	157,552.53					
8516 NCLB, Title III - Language Instruction for Limited English Proficient and Immigrant Students	102,237.01					
8517 NCLB, Title IV - 21St Century Schools	55,195.44					
8749 Other CARES Act Funding	11,278.00					
8810 School-Based Access Medicaid Reimbursement Program (SBAP) Reimbursements (Access)	1,586,253.31					
8820 Medical Assistance Reimbursement for Administrative Claiming (Quarterly) Program	140,198.76					
8000 Total Revenue from Federal Sources	\$3,596,777.41					
9000 Other Financing Sources						
9120 Proceeds from Refunding of Bonds						
9990 Insurance Recoveries	38,201.65					
9000 Total Other Financing Sources	\$38,201.65					
Total From All Sources	\$177,842,764.64					

#### LEA : 124151902 Coatesville Area SD

Printed 12/23/2020 8:55:59 AM

Page -	4	of	4
--------	---	----	---

	<u>Capital Reserve</u> (1431) (32)	Other Capital Projects Fund (39)	Debt Service (40)	Permanent (90)	<u>Total</u>
8000 Revenue from Federal Sources					
8515 NCLB, Title II - Preparing, Training and Recruiting High Quality Teachers and Principals					157,552.53
8516 NCLB, Title III - Language Instruction for Limited English Proficient and Immigrant Students					102,237.01
8517 NCLB, Title IV - 21St Century Schools					55,195.44
8749 Other CARES Act Funding					11,278.00
8810 School-Based Access Medicaid Reimbursement Program (SBAP) Reimbursements (Access)					1,586,253.31
8820 Medical Assistance Reimbursement for Administrative Claiming (Quarterly) Program					140,198.76
8000 Total Revenue from Federal Sources					\$3,596,777.41
9000 Other Financing Sources					
9120 Proceeds from Refunding of Bonds		28,986,000.00			28,986,000.00
9990 Insurance Recoveries					38,201.65
9000 Total Other Financing Sources		\$28,986,000.00			\$29,024,201.65
Total From All Sources	\$11,629.39	\$29,048,038.82			\$206,902,432.85

LEA : 124151902 Coatesville Area SD

Printed 12/23/2020 8:56:06 AM

Page -	1	of	2
--------	---	----	---

	<u>General Fund (10)</u>	Student Sponsored Public Purpose Trust (27) Activity Fund (21)	Other Compt Approved (28)	Athletic / Activity (29)	<u>Capital Reserve (690, 1850) (31)</u>
Revenue from Local Sources	120,902,876.54				
Revenue from State Sources	53,304,909.04				
Revenue from Federal Sources	3,596,777.41				
Other Financing Sources	38,201.65				
Total From All Sources	\$177,842,764.64				

LEA : 124151902 Coatesville Area SD

Printed 12/23/2020 8:56:06 AM

Page -	2	of	2
--------	---	----	---

	<u>Capital Reserve (1431)</u> ( <u>32)</u>	<u>Other Capital Projects</u> <u>Fund (39)</u>	Debt Service (40)	Permanent (90)	Total
Revenue from Local Sources	11,629.39	62,038.82			120,976,544.75
Revenue from State Sources					53,304,909.04
Revenue from Federal Sources					3,596,777.41
Other Financing Sources		28,986,000.00			29,024,201.65
Total From All Sources	\$11,629.39	\$29,048,038.82			\$206,902,432.85

# LEA : 124151902 Coatesville Area SD

Board Portices - Salaries       30.0000         100 Percental       30.00000         200 Percental Services - Salaries       30.00000         200 Services Beamberg       30.00000         200 Services Beamberg       30.00000         200 Services Beamberg       30.00000         200 Percental Services - Employee Beambe	Printed 12/23/2020 8:56:15 AM	Page - 1 of 25
100         Personnel Services - Salaries         39.028/7.1           100         Personnel Services - Salaries         59.0328/7.5           200         Personnel Services - Employee Bandits         80.013.0           200         Service - Employee Bandits         80.017.60.0           200         Worker Compensation         90.017.408.30           200         Worker Compensation         80.017.60.03           200         Worker Compensation         80.017.60.03           200         Worker Compensation         80.017.60.03           200         Worker Compensation         80.00.00.00.00.00.00.00.00.00.00.00.00.0	General Fund (10)	
100 Prosonal Services - Salaries         30.362.87.18           200 Personal Services - Employee Benefits         80.01.10           201 Strop, Insurance - Contract Pervices         20.00000000000000000000000000000000000	1000 Instruction	Total
100 Prosonal Services - Salaries         30.302.275.18           200 Personal Services - Employee Benefits         80.01.0           210 from pinsurance - Contract Provider         20.302.775.18           200 Personal Services - Employee Benefits         20.302.775.18           200 Services - Employee Benefits         20.302.775.18           200 Service - Contract Provider         20.302.775.18           200 Services - Services - Contract Provider         20.302.775.18           200 Service - Compensation         20.302.775.18           200 Service - Services - Employee Benefits         30.302.775.18           201 Foreits Foreits and Int Services - Employee Benefits         31.302.302.775.18           202 Foreits Foreits and Services - Other         31.302.302.302.302.302.302.302.302.302.302	100 Personnel Services – Salaries	
200         Extractional Starvisces - Employee Benefits         98011310           210         Group Insurance - Controllations         2.285,778,78           200         Specific Quartinations         2.285,778,78           200         Picer Starvisce         3.56,661.12           200         Picer Starvisce         3.56,661.12           200         Vicer Scarvisce         6.047,884.33           201         Brain Starvisce         5.66,601.23           202         Wicer Scarvisce         5.46,601.23           202         Wicer Scarvisce         5.46,601.23           202         Havin Starvisce         5.32,446.01           202         Havin Starvisce         5.32,446.01           203         Professional Enviroles         5.45,46.00           204         Havin Starvisce         5.34,246.01           204         Havin Starvisce         5.34,246.01           204         Havin Starvisce         5.34,246.01           204         Havina		30,362,875.18
1-0.1 Group Insurance - Caritacted Provider     88,013.0       220 Social Sociel Social	Total Personnel Services – Salaries	\$30,362,875.18
1-0.1 Group Insurance - Caritacted Provider     88,013.0       220 Social Sociel Social	200 Personnel Services – Employee Benefits	
20 PSERS Retirment Contributions         10.380,075.60           250 Unerphyment Compensation         17.408.30           200 Workery Compensation         6.477,468.30           200 PserSe Retirment Contributions         6.477,468.30           201 PserSe Retirment Contributions         5.466.00           Total Personnel Services - Employee Benefits         5.466.00           300 PserSex Personnel Services - Unerphysica         5.466.00           301 PserSex Personnel Services - Unerphysica         5.789.343.46           302 Other Professional Educational Services - Other         5.454.40.00           303 Other Professional Educational Services - Other         3.248.01           304 Other Professional Educational Services - Other         3.248.01           305 Other Professional Educational Services - Other         3.248.01           300 Other Professional Educational Services - Other         3.2		88,013.10
250       Unempioyment Compensation       177.403.30         270       Group Insurance - Self-Insurance       6,447.684.39         282       Heast Savings Accounts       544.550.00         7010       Processional Educational Services - Employee Beenfits       599.033,883.84         300       Prachased Professional Educational Services - Other       5,789,243.46         330       Other Processional Educational Services       5,879,243.46         330       Other Processional Educational Services       5,879,243.46         330       Deter Processional and Technical Services       5,879,243.46         330       Other Processional Educational Services       5,879,243.46         330       Deter Processional Educational Services       5,879,243.46         330       Deter Processional and Technical Services       5,878,243.46         330       Deter Processional and Technical Services       5,878,243.46         340       Processional and Technical Services       5,878,243.46         340       Repairs and Maintenance Services       5,878,243.46         340       Repairs and Maintenance Services       3,000.444,444.44         340       Repairs and Maintenance Services       3,000.444,444.44         350       Deter Services       3,000.444.44.45         351<	220 Social Security Contributions	2,259,776.79
240       Workers' Compensation       177,40.30         270       Group Insurance - Self Insurance       6,47,664.30         232       Health Savings Accounts       64,455.00         Total Personnel Services - Employee Benefits       519,063,863.84         309       Purchased Professional and Technical Services       12,862,964.82         322       Professional Educational Services - Other       5,782,924.84         330       Other Professional Educational Services - Other       5,324.801         330       Other Professional Educational Services - Other       5,454.00         330       Other Professional Educational Services - Other       5,454.00         330       Other Professional Educational Services       5,454.00         330       Other Professional Educational Services       30,00         7014       Prochased Professional and Technical Services       30,00         700       Other Educational Services       30,00         7014       Prochased Professional Educational Services       30,00         7014       Prochased Profe	230 PSERS Retirement Contributions	
270       Gioug Insurance - Self-Insurance in Self-Insurance - Self-Insurance in Self-Insurance - Self		
222       Health Savings Accounts       54,560.00         Total Personnel Services - Employee Benefits       513,063,063.04         300       Purchased Professional Ind Technical Services       12,862,954,82         322       Professional Educational Services - Us       53,448,01         330       Other Professional Bervices - Other       53,448,01         330       Other Professional and Technical Services       53,448,01         330       Other Professional and Technical Services       5,454,40,00         7041       Purchased Professional and Technical Services       2,846,00         7041       Purchased Professional and Technical Services       30,000         7041       Purchased Professional and Technical Services       30,000         7041       Purchased Professional and Technical Services       30,000         7041       Purchased Professional and Technical Services       30,054,85         500       Other Purchased Services       30,054,85         5010       Student Transportation Services       30,054,85         5020       Other School Districts Within the State       63,056,05         5031       Total Porovel Private Schools (APS) and P A Chartered Schools for the Deat and Blind       3,700,885,25         5031       Total Other School (APS) and P A Chartered Schools for the Deat and		
Total Personnel Services - Employee Benefits         \$19,063,863,84           300 Purchased Professional Educational Services - Uus         12,862,964,82           320 Professional Educational Services - Other         5,789,423,46           330 Other Professional Educational Services - Other         5,789,423,46           330 Other Professional and Technical Services         5,784,840           340 Other Professional and Technical Services         54,544,00           340 Other Purchased Professional and Technical Services         2,846,00           740 Purchased Professional and Technical Services         340,000           750 Other Purchased Professional And Technical Services         340,000           751 Situdin To Resprofesional And Pielotin Services		
300       Purchased Professional And Technical Services       12 882 976         312       Professional Educational Services – Use       12 882 976         312       Difference       5789,243 48         313       Other Professional Services – Other       53248.01         310       Difference       53248.01         310       Other Professional and Technical Services       53248.01         310       Other Purchased Professional and Technical Services       2486.00         701       Purchased Professional and Technical Services       3400.00         701       Purchased Professional Maintenance Services       3400.00         500       Other Purchased Services       3400.00         500       Other Services       3400.00         500       Other Services       3400.00         511       Stution To Pensyle Anding and Starvices       3599.16         513       Tution To Pensyle Anding and Starvices       3599.16         514       Tution To Pensyle Anding and Starvices       3599.16		
322       Professional Educational Services - Other       12,862,954,82         330       Other Professional Bevices - Other       5,789,243,61         300       Dither Professional and Development Services       5,248,61         300       Other Professional and Technical Services       2,846,00         701       Purchased Professional and Technical Services       340,00         704       Purchased Professional and Technical Services       340,00         705       Other Professional Services       340,00         706       Purchased Professional and Technical Services       340,00         707       Professional Services       340,00         708       Purchased Professional and Technical Services       340,00         709       Professional Services       340,00         700       Professional Services       340,00         701       Purchased Professional and Technical Services       340,00         700       Professional Services       340,00         701       Professional Services       340,00         703       Services       340,00         704       Professional Services       340,00         705       Services       340,00         705       Services       340,00		\$19,063,863.84
220 Professional Educational Services       5,786,234,86         330 Other Professional Services       53,248,01         330 Other Professional Services       53,248,01         330 Other Professional Services       2,248,00         330 Professional And Technical Services       2,248,00         330 Professional And Technical Services       38,000         430 Repairs and Maintenance Services       38,000         500 Duter Purchased Professional And Technical Services       38,000         500 Duter Purchased Services       38,000         500 Duter Purchased Services       30,554,65         500 Duter Purchased Services       30,554,65         500 Duter Purchased Coorder Services       30,554,65         500 Printing and Binding       58,240,841,73         561 Tuition To Pensylvania Charter Schools       58,240,841,73         561 Tuition To Pensylvania Charter Schools for the Deaf and Bind       3,692,144,00         562 Tuition To Pensylvania Charter Schools for the Deaf and Bind       3,700,588,52         563 Tuition To Pensylvania Charter Schools for the Deaf and Bind       3,700,588,52         565 Tuition To Pensylvania School Juitize Institutionalized Children's Programs – Special Classes       3,700,588,52         565 Tuition To Pensylvania Schools for the Deaf and Bind       3,700,588,52         565 Tuition To Pensylvania School		12 962 054 92
330Other Protessional Services53,248,01330Other Pruchased Protessional and Development Services2,846,00330Other Pruchased Protessional and Technical Services318,762,838,20Total Purchased Protessional and Technical Services340,00400Purchased Property Services340,00Total Purchased Services340,00500Other Purchased Services340,00501Student Transportation Services301,554,85505Printing and Binding99,916511Student Transportation Services301,554,85502Other Purchased Services359,254,40,00563Tution To Other School Districts Within the State58,240,841,73564Tution To Cherres Technology Centers35,852,144,00565Tution To Pennsylvania Charter Schools for the Deaf and Binding37,0688,52566Tution To Private Residential Rehabilitative Institutions (PRIN) [In-State] and Detention Centers107,713,88568Tution To Private Residential Rehabilitative Institutions (PRIN) [In-State] and Detention Centers299,709,92560Supplies566,179,302,44200,62561SuppliesState]299,709,92563Fool Supplies299,709,9229,709,92563Fool Supplies299,709,9229,709,92563Fool Supplies566,179,302,4446,566,17570Property700290,709,82299,709,92570Property700290,709,82299,709,92570 <td></td> <td></td>		
380       Employee Training and Development Services       54/54/00         390       Other Purchased Professional and Technical Services       2,846.30         400       Purchased Property Services       340.00         430       Repairs and Maintenance Services       340.00         500       Other Purchased Services       340.00         500       Other Purchased Services       340.00         500       Other Purchased Services       341.00         510       Student Transportation Services       341.00         500       Other Services       351.65         510       Student Transportation Services       351.65         500       Other Services       351.65         510       Student Transportation Services       351.65         520       Other School Stricts Whin the State       63.195.00         621       Tution To Chreer and Technoidal Institutes       3.592.144.00         626       Tution To Career and Technoidal Institutes       3.592.144.00         626       Tution To Career and Technoidal Institutes       3.592.144.00         626       Tution To Approved Private Schools for the Deaf and Blind       3.592.144.00         626       Tution To Approved Private Schools (APS) and PA Charered Schools for the Deaf and Blind       3.700.		
390 Other Purchased Professional and Technical Services       \$18,762,886,29         Total Purchased Professional and Technical Services       340,00         400 Purchased Professional and Technical Services       340,00         Total Purchased Professional and Technical Services       340,00         Total Purchased Profest Services       340,00         500 Other Purchased Services       311,554,85         550 Printing and Binding       959,16         561 Tution To Other School Districts Within the State       63,195,00         562 Tution To Pennsylvania Charter Schools       532,214,00         563 F51 Tution To Pennsylvania Charter Schools (APS) and PA Chartered Schools for the Deaf and Blind       3,700,588,52         564 Tution To Pintate Residential Rehabilitative Institutes       163,600,00         565 Tution To Private Residential Rehabilitative Institutions (PRRI) [In-State] and Detention Centers       163,700,588,52         568 Tution To Private Residential Rehabilitative Institutionalized Children's Programs – Special Classes       7,921,34         560 Supplies       299,709,92       200,62         601 General Supplies       299,709,92         603 Good       299,709,92       299,709,92         604 Other Purchased Services       566,713,302,48         605 Supplies A Fees – Technology Related       451,512,303         610 General Supplies		
400       Purchased Property Services       340.00         430       Repairs and Maintenance Services       340.00         Total Purchased Property Services       340.00         500       Other Purchased Services       301,554.85         510       Student Transportation Services (391,554.85)       301,554.85         550       Printing and Binding       959.16         551       Tuition To Oher School Districts Within the State       659.31         561       Tuition To Charser and Technology Centers       3,592,144.00         566       Tuition To Institutions of Higher Education and Technical Institutes       163,800.00         567       Tuition To Approved Private Schools (APS) and PA Chartered Schools for the Deaf and Blind       3,700,783.82         568       Tuition To Approved Private Schools (APS) and PA Chartered Schools for the Deaf and Blind       3,700,783.82         569       Tuition To Approved Private Schools (APRI) [In-State] and Detention Centers       94,00         569       Tuition To Institutionalized Children's Programs – Special Classes       7,921.34         600       Supplies       640       640.00         610       General Supplies       29,709.92       200.62         620       Gode       20,90.62       20,20.62       20,20.62       20,20.62       20,		
430 Repairs and Maintenance Services       340.00         Total Purchased Property Services       530         500 Other Purchased Services       301.554.85         510 Student Transportation Services       301.554.85         550 Printing and Binding       63.195.00         651 Tution To Other School Districts Within the State       63.195.00         652 Tution To Career and Technology Centers       3.592.144.00         566 Tution To Carporeved Private Schools (APS) and PA Chartered Schools for the Deaf and Blind       3.700.588.52         656 Tution To Private Residential Rehabilitative Institutions (PRRI) [In-State] and Detention Centers       107.713.88         658 Tution To Other Schools (APS) and PA Chartered Schools for the Deaf and Blind       3.700.588.52         650 Supplies       694.00       694.00         654 Tution To Charper Alphane Schools (APS) and PA Chartered Schools Classes       7.921.34         700 Degree Private Residential Rehabilitative Institutionalized Children's Programs – Special Classes       7.921.34         600 Supplies       299.709.92       200.62         610 General Supplies       299.709.92       200.62         630 Food       200.62       200.62         640 Books and Periodicals       445.129.30       45.159.30         650 Supplies & Fees – Technology Related       45.46.17       299.709.92 </td <td>Total Purchased Professional and Technical Services</td> <td>\$18,762,836.29</td>	Total Purchased Professional and Technical Services	\$18,762,836.29
430 Repairs and Maintenance Services       340.00         Total Purchased Property Services       530         500 Other Purchased Services       301.554.85         510 Student Transportation Services       301.554.85         550 Printing and Binding       63.195.00         651 Tution To Other School Districts Within the State       63.195.00         652 Tution To Career and Technology Centers       3.592.144.00         566 Tution To Asproved Private Schools (APS) and PA Chartered Schools for the Deaf and Blind       3.700.588.52         656 Tution To Private Residential Rehabilitative Institutions (PRRI) [In-State] and Detention Centers       107.713.88         658 Tution To Other Schools (APS) and PA Chartered Schools for the Deaf and Blind       3.700.588.52         650 Suption - Other       3.700.581.52         650 Suption - Other       3.700.581.52         650 Supplies       7.921.34         650 Supplies       7.921.34         650 Supplies       2.99,709.92         630 Food       2.00.62         640 Books and Periodicals       46.546.17         650 Supplies       3.40.560         650 Supplies       3.40.560         650 Supplies & Fees - Technology Related       46.546.17         700 Property       7.82 Capitalized Equipment - Replacement       3.40.956 <td>400 Purchased Property Services</td> <td></td>	400 Purchased Property Services	
500Other Purchased Services510Student Transportation Services301,554,85550Printing and Binding959,16561Tuition To Other School Districts Within the State63,195,00562Tuition To Other School Districts Within the State58,240,841,73564Tuition To Career and Technology Centers58,240,841,73566Tuition To Career and Technology Centers3,592,144,00566Tuition To Neproved Private Schools (APS) and PA Chartered Schools for the Deaf and Blind3,700,588,52567Tuition To Private Residential Rehabilitative Institutions (PRRI) [In-State] and Detention Centers107,713.88569Tuition To Private Residential Rehabilitative Institutions (PRRI) [In-State] and Detention Centers107,713.88569Tuition To Private Residential Rehabilitative Institutions (PRRI) [In-State] and Detention Centers107,713.88569Tuition To Private Residential Rehabilitative Institutions (PRRI) [In-State] and Detention Centers206,92594IU Payment By Withholding for Institutionalized Children's Programs – Special Classes7,921,34Total Other Purchased Services299,709,92600Supplies200,62610General Supplies200,62640Books and Periodicals219,709,92650Spiplies & Fees – Technology Related219,203650Supplies & Fees – Technology Related214,52,90700Property762240,128700Property7623,409,56		340.00
510       Student Transportation Services       301,554,85         550       Printing and Binding       959,16         561       Tuition To Pennsylvania Charter School       63195,00         562       Tuition To Pennsylvania Charter Schools       58,240,841,73         564       Tuition To Career and Technology Centers       3,692,080,00         565       Tuition To Approved Private Schools for the Deaf and Blind       3,700,588,52         566       Tuition To Private Residential Rehabilitative Institutions (PRRI) [In-State] and Detention Centers       107,713,88         566       Tuition To Private Residential Rehabilitative Institutions (PRRI) [In-State] and Detention Centers       107,713,88         567       Tuition To Institutions of Higher Education and Technical Institutions (PRRI) [In-State] and Detention Centers       107,713,88         568       Tuition To Institutions of Higher Education and Technical Institutions (PRRI) [In-State] and Detention Centers       107,713,88         569       Tuition To Institutions of Higher Education and Technical Institutions (PRRI) [In-State] and Detention Centers       108,000         569       Tuition To Private Residential Rehabilitative Institutions (PRRI) [In-State] and Detention Centers       107,713,88         560       Supplies       666,179,302,48       29,009,92         610       General Supplies       29,009,92       200,62	Total Purchased Property Services	\$340.00
550Printing and Binding959.16561Tuition To Other School Districts With the State66.319.50.0562Tuition To Pennsylvania Charter Schools56.82.08.41.73564Tuition To Career and Technology Centers3.592.144.00566Tuition To Institutions of Higher Education and Technical Institutes163.890.00567Tuition To Private Residential Rehabilitative Institutions (PRN) [In-State] and Detention Centers107.713.88568Tuition To Private Residential Rehabilitative Institutions (PRN) [In-State] and Detention Centers107.713.88569Tuition To Institutionalized Children's Programs – Special Classes7.921.34560Supplies66.179.302.48600Supplies299.709.92610General Supplies299.709.92630Food200.62640Books and Periodicals145.129.30650Supplies & Fees – Technology Related465.48.17700Property7622apitalized Equipment - Replacement762Capitalized Equipment - Replacement3.409.56	500 Other Purchased Services	
561Tuition To Other School Districts Within the State63,195.00562Tuition To Pennsylvania Charter Schools58,240,841.73564Tuition To Career and Technology Centers3,592,144.00566Tuition To Institutions of Higher Education and Technical Institutes163,690.00567Tuition To Approved Private Schools (APS) and PA Chartered Schools for the Deaf and Blind3,700,588.52568Tuition To Private Residential Rehabilitative Institutions (PRI) [In-State] and Detention Centers107,713.88569Tuition - Other664.00594Total Other Purchased Services566,179,302.48600Supplies560610General Supplies299,709.92630Food200.62640Supplies299,709.92630Food200.62640Supplies46,546.17700Property46,546.17700Property3,409,56762Capitalized Equipment - Replacement3,409,56762Capitalized Equipment - Replacement3,409,56	510 Student Transportation Services	301,554.85
562       Tuition To Pennsylvania Charter Schools       58,240,841.73         564       Tuition To Career and Technology Centers       3,592,144.00         566       Tuition To Institutions of Higher Education and Technical Institutes       163,690.00         567       Tuition To Approved Private Schools (APS) and PA Chartered Schools for the Deaf and Blind       3,700,588.52         568       Tuition To Private Residential Rehabilitative Institutions (PRRI) [In-State] and Detention Centers       107,713.88         569       Tu P Ayment By Withholding for Institutionalized Children's Programs – Special Classes       7,921.34         701       Total Other Purchased Services       \$6617,9302.48         600       Supplies       209,709.92         610       General Supplies       209,709.92         630       Food       200.61         640       Books and Periodicals       465,546.17         701       Supplies & Fees – Technology Related       465,546.17         701       Supplies & Steps – Technology Related       \$491,586.01         702       Property       762       Capitalized Equipment - Replacement       3,409.56	550 Printing and Binding	959.16
564 Tuition To Career and Technology Centers3,592,144.00566 Tuition To Institutions of Higher Education and Technical Institutes163,690.00567 Tuition To Approved Private Schools (APS) and PA Chartered Schools for the Deaf and Blind3,700,588.52568 Tuition To Private Residential Rehabilitative Institutions (PRRI) [In-State] and Detention Centers3,700,788.52569 Tuition - Other694.00594 IU Payment By Withholding for Institutionalized Children's Programs – Special Classes7,921.347otal Other Purchased Services\$66,179,302.48610 Supplies299,709.92630 Food200.62640 Books and Periodicals209,629650 Supplies & Fees – Technology Related46,546.177otal Supplies\$491,586.017otal Supplies\$491,586.01700 Property762 Capitalized Equipment - Replacement3,409.56700 Property762 Capitalized Equipment - Replacement3,409.56	561 Tuition To Other School Districts Within the State	63,195.00
566Tuition To Institutions of Higher Education and Technical Institutes163,690.00567Tuition To Approved Private Schools (APS) and PA Chartered Schools for the Deaf and Blind3,700,588.52568Tuition To Private Residential Rehabilitative Institutions (PRRI) [In-State] and Detention Centers107,713.88569Tuition – Other694.00594IU Payment By Withholding for Institutionalized Children's Programs – Special Classes7,921.34Total Other Purchased Services\$66,179,302.48600Supplies299,709.92630Food200.62640Books and Periodicals145,129.30650Supplies & Fees – Technology Related46,546.17701Property\$491,586.01762Capitalized Equipment - Replacement3,409.56762Capitalized Equipment - Replacement3,409.56765Supplies3,409.56765Supplies - Technology Related3,409.56765Supplies - Technology Relatement3,409.56765Supplies Reperters3,409.56765Supplies Reperters3,409.56765Supplies Reperters3,409.56765Supplies Reperters3,409.56765Supplies Reperters3,409.56765Supplies Reperters3,409.56765Supplies Reperters3,409.56765Supplies Reperters3,409.56765Supplies Reperters3,409.56765Supplies Reperters3,409.56765Supplies<		
567Tuition To Approved Private Schools (APS) and PA Chartered Schools for the Deaf and Blind3,700,588.52568Tuition To Private Residential Rehabilitative Institutions (PRRI) [In-State] and Detention Centers107,713.88569Tuition – Other694.00594IU Payment By Withholding for Institutionalized Children's Programs – Special Classes7,921.34Total Other Purchased Services\$66,179.302.48600Supplies\$66,179.302.48610General Supplies299,709.92630Food200.62640Books and Periodicals200.62650Supplies & Fees – Technology Related46,546.177otal Supplies\$491,586.017otal Supplies\$491,586.017otal Supplies\$491,586.017otal Property3,409.56762Capitalized Equipment - Replacement762Capitalized Equipment - Replacement3,409.56764Foregrety5491,586.01765Supplies\$491,586.01765Capitalized Equipment - Replacement3,409.56765Capitalized Equipment - Replacement3,409.56765SuppliesSupplies765SupliesSupplies <td></td> <td></td>		
568Tuition To Private Residential Rehabilitative Institutions (PRR) [In-State] and Detention Centers107,713.88569Tuition – Other694.00594IU Payment By Withholding for Institutionalized Children's Programs – Special Classes7,921.34Total Other Purchased Services\$66,179,302.48600Supplies\$66,179,302.48610General Supplies299,709.92630Food200.62640Books and Periodicals145,129.30650Supplies & Fees – Technology Related46,546.177otal Supplies\$491,586.01700Property3,409.56762Capitalized Equipment - Replacement3,409.56704Supplies Institution Supplies3,409.56	•	
569 Tuition - Other694.00594 IU Payment By Withholding for Institutionalized Children's Programs - Special Classes7,921.34Total Other Purchased Services\$66,179,302.48600 Supplies\$60,179,302.48610 General Supplies299,709.92630 Food200.62640 Books and Periodicals145,129.30650 Supplies & Fees - Technology Related46,546.17Total Supplies\$401,586.01700 Property762 Capitalized Equipment - Replacement3,409.56704 Densent50.000705 Capitalized Equipment - Replacement50.000.50706 Densent50.000.50707 Densent50.000.50708 Densent50.000.50709 Densent50.000.50700 De		
594 IU Payment By Withholding for Institutionalized Children's Programs – Special Classes7,921.34Total Other Purchased Services\$66,179,302.48600Supplies299,709.92610General Supplies299,709.92630Food200.62640Books and Periodicals145,203.0650Supplies & Fees – Technology Related349,566.17Total SuppliesSeres – Technology Related\$491,586.17700Property3,409.56762Capitalized Equipment - Replacement3,409.56		
Total Other Purchased Services\$66,179,302.48600 Supplies600 Supplies610 General Supplies299,709.92630 Food200.62640 Books and Periodicals145,129.30650 Supplies & Fees – Technology Related46,546.17Total Supplies\$491,586.01700 Property 762 Capitalized Equipment - Replacement3,409.56		
600Supplies610General Supplies610General Supplies630Food630Food640Books and Periodicals650Supplies & Fees – Technology Related650Supplies & Fees – Technology Related701Supplies702Property 762762Capitalized Equipment - Replacement764Supplies		
610       General Supplies       299,709.92         630       Food       200.62         640       Books and Periodicals       145,129.30         650       Supplies & Fees – Technology Related       346,546.17         Total Supplies         700 Property         762       Capitalized Equipment - Replacement       3,409.56	600 Supplies	
630 Food       200.62         640 Books and Periodicals       145,129.30         650 Supplies & Fees – Technology Related       46,546.17         Total Supplies       \$491,586.01         700 Property       \$491,586.01         762 Capitalized Equipment - Replacement       3,409.56		299,709.92
650 Supplies & Fees – Technology Related Total Supplies 700 Property 762 Capitalized Equipment - Replacement Total Bransaty		
Total Supplies       \$491,586.01         700       Property         762       Capitalized Equipment - Replacement         Total Brenenty       3,409.56	640 Books and Periodicals	
700       Property         762       Capitalized Equipment - Replacement         3,409.56         Total Property	650 Supplies & Fees – Technology Related	46,546.17
762 Capitalized Equipment - Replacement 3,409.56	Total Supplies	\$491,586.01
Total Property         Page 51         \$3,409.56	762 Capitalized Equipment - Replacement	· · · · · · · · · · · · · · · · · · ·
	Total Property Page 51	\$3,409.56

#### LEA : 124151902 Coatesville Area SD

Printed 12/23/2020 8:56:15 AM	Page - 2 of 25
General Fund (10)	
1000 Instruction	<u>Total</u>
800 <u>Other Objects</u>	
820 Claims and Judgments Against the LEA	(9.01)
890 Miscellaneous Expenditures	31,600.50
Total Other Objects	\$31,591.49
Total 1000 Instruction	\$134,895,804.85

## LEA : 124151902 Coatesville Area SD

Printed 12/23/2020 8:56:15 AM

General Fund (10)

Page - 3 of 25

1100 Regular Programs – Elementary / Secondary	Elementary	<u>Secondary</u>	Federal	Total
100 Personnel Services – Salaries				
100 Personnel Services – Salaries	12,694,166.65	11,530,197.39	793,589.03	25,017,953.07
Total Personnel Services – Salaries	\$12,694,166.65	\$11,530,197.39	\$793,589.03	\$25,017,953.07
200 Personnel Services – Employee Benefits				
210 Group Insurance – Contracted Provider	36,717.51	33,578.63	1,861.61	72,157.75
220 Social Security Contributions	946,327.69	855,338.84	58,755.16	1,860,421.69
230 PSERS Retirement Contributions	4,353,491.30	3,934,625.77	268,969.10	8,557,086.17
250 Unemployment Compensation	23,906.60	20,409.93	768.89	45,085.42
260 Workers' Compensation 270 Group Insurance – Self-Insurance	66,218.14 2,563,859.91	55,694.23 2,319,323.80	7,174.03 146,585.64	129,086.40 5,029,769.35
292 Health Savings Accounts	17,615.50	12,484.50	850.00	30,950.00
Total Personnel Services – Employee Benefits	\$8,008,136.65	\$7,231,455.70	\$484,964.43	\$15,724,556.78
300 Purchased Professional and Technical Services				
322 Professional Educational Services – lus	3,291.11	37,712.89		41,004.00
329 Professional Educational Services – Other	228,881.48	206,401.62	2,682.96	437,966.06
330 Other Professional Services	2,388.00	2,388.00	42,434.26	47,210.26
Total Purchased Professional and Technical Services	\$234,560.59	\$246,502.51	\$45,117.22	\$526,180.32
400 Purchased Property Services				
430 Repairs and Maintenance Services	56.61	283.39		340.00
Total Purchased Property Services	\$56.61	\$283.39		\$340.00
500 Other Purchased Services				
510 Student Transportation Services	7,202.78	9,813.27		17,016.05
550 Printing and Binding	549.69	409.47		959.16
561 Tuition To Other School Districts Within the State	31,597.50	31,597.50		63,195.00
562 Tuition To Pennsylvania Charter Schools	18,282,219.32	18,282,219.31		36,564,438.63
566 Tuition To Institutions of Higher Education and Technical Institutes 568 Tuition To Private Residential Rehabilitative Institutions (PRRI) [In-State] and Detention Centers	53,772.94	163,690.00 53,772.94		163,690.00 107,545.88
Total Other Purchased Services	\$18,375,342.23	\$18,541,502.49		\$36,916,844.72
600 <u>Supplies</u>	126 502 70	127.061.67	10 700 00	283.294.49
610 General Supplies 640 Books and Periodicals	136,503.79 39,594.25	33,807.72	19,729.03 71,135.16	283,294.49 144,537.13
650 Supplies & Fees – Technology Related	33,334.23	22,610.14	11,999.94	34,610.08
Total Supplies	\$176,098.04	\$183,479.53	\$102,864.13	\$462,441.70
700 Property				
762 Capitalized Equipment - Replacement	2,243.00	1,166.56		3,409.56
Total Property	\$2,243.00	\$1,166.56		\$3,409.56
800 <u>Other Objects</u>				
890 Miscellaneous Expenditures	24,780.88	6,819.62		31,600.50
Total Other Objects	\$24,780.88	\$6,819.62		\$31,600.50
Total 1100 Regular Programs – Elementary / Secondary	\$39,515,384.65	\$37,741,407.19	\$1,426,534.81	\$78,683,326.65

## LEA : 124151902 Coatesville Area SD

Printed 12/23/2020 8:56:15 AM

General Fund (10)

Page - 4 of 25

1110 Regular Programs	Elementary	<u>Secondary</u>	Federal Total
100 Personnel Services – Salaries			
100 Personnel Services – Salaries	12,694,166.65	11,530,197.39	24,224,364.04
Total Personnel Services – Salaries	\$12,694,166.65	\$11,530,197.39	\$24,224,364.04
200 Personnel Services – Employee Benefits			
210 Group Insurance – Contracted Provider	36,717.51	33,578.63	70,296.14
220 Social Security Contributions	946,327.69	855,338.84	1,801,666.53
230 PSERS Retirement Contributions	4,353,491.30	3,934,625.77	8,288,117.07
250 Unemployment Compensation	23,906.60	20,409.93	44,316.53
260 Workers' Compensation	66,218.14	55,694.23	121,912.37
270 Group Insurance – Self-Insurance	2,563,859.91	2,319,323.80	4,883,183.71
292 Health Savings Accounts	17,615.50	12,484.50	30,100.00
Total Personnel Services – Employee Benefits	\$8,008,136.65	\$7,231,455.70	\$15,239,592.35
300 Purchased Professional and Technical Services			
322 Professional Educational Services – lus	3,291.11	37,712.89	41,004.00
329 Professional Educational Services – Other	228,881.48	206,401.62	435,283.10
330 Other Professional Services	2,388.00	2,388.00	4,776.00
Total Purchased Professional and Technical Services	\$234,560.59	\$246,502.51	\$481,063.10
400 Purchased Property Services			
430 Repairs and Maintenance Services	56.61	283.39	340.00
Total Purchased Property Services	\$56.61	\$283.39	\$340.00
500 Other Purchased Services			
510 Student Transportation Services	7,202.78	9,813.27	17,016.05
550 Printing and Binding	549.69	409.47	959.16
561 Tuition To Other School Districts Within the State	31,597.50	31,597.50	63,195.00
562 Tuition To Pennsylvania Charter Schools	18,282,219.32	18,282,219.31	36,564,438.63
566 Tuition To Institutions of Higher Education and Technical Institutes		163,690.00	163,690.00
568 Tuition To Private Residential Rehabilitative Institutions (PRRI) [In-State] and Detention Centers	53,772.94	53,772.94	107,545.88
Total Other Purchased Services	\$18,375,342.23	\$18,541,502.49	\$36,916,844.72
600 <u>Supplies</u>			
610 General Supplies	136,503.79	127,061.67	263,565.46
640 Books and Periodicals	39,594.25	33,807.72	73,401.97
650 Supplies & Fees – Technology Related		22,610.14	22,610.14
Total Supplies	\$176,098.04	\$183,479.53	\$359,577.57
700 Property			
762 Capitalized Equipment - Replacement	2,243.00	1,166.56	3,409.56
Total Property	\$2,243.00	\$1,166.56	\$3,409.56
800 <u>Other Objects</u>			
890 Miscellaneous Expenditures	24,780.88	6,819.62	31,600.50
Total Other Objects	\$24,780.88	\$6,819.62	\$31,600.50
Total 1110 Regular Programs	\$39,515,384.65	\$37,741,407.19	\$77,256,791.84

# LEA : 124151902 Coatesville Area SD

Printed 12/23/2020 8:56:15 AM

Page - 5 of 25

General Fund (10)				
1190 Federally-Funded Regular Programs	Elementary	<u>Secondary</u>	<b>Federal</b>	<u>Total</u>
100 Personnel Services – Salaries				
100 Personnel Services – Salaries			793,589.03	793,589.03
Total Personnel Services – Salaries			\$793,589.03	\$793,589.03
200 Personnel Services – Employee Benefits				
210 Group Insurance – Contracted Provider			1,861.61	1,861.61
220 Social Security Contributions			58,755.16	58,755.16
230 PSERS Retirement Contributions			268,969.10	268,969.10
250 Unemployment Compensation			768.89	768.89
260 Workers' Compensation			7,174.03	7,174.03
270 Group Insurance – Self-Insurance			146,585.64	146,585.64
292 Health Savings Accounts			850.00	850.00
Total Personnel Services – Employee Benefits			\$484,964.43	\$484,964.43
300 Purchased Professional and Technical Services				
329 Professional Educational Services – Other			2,682.96	2,682.96
330 Other Professional Services			42,434.26	42,434.26
Total Purchased Professional and Technical Services			\$45,117.22	\$45,117.22
600 <u>Supplies</u>				
610 General Supplies			19,729.03	19,729.03
640 Books and Periodicals			71,135.16	71,135.16
650 Supplies & Fees – Technology Related			11,999.94	11,999.94
Total Supplies			\$102,864.13	\$102,864.13
Total 1190 Federally-Funded Regular Programs			\$1,426,534.81	\$1,426,534.81

## LEA : 124151902 Coatesville Area SD

Printed 12/23/2020 8:56:15 AM

General Fund (10)

Page - 6 of 25

1200 Special Programs – Elementary / Secondary	<u>Elementary</u>	<u>Secondary</u>	<u>Federal</u>	<u>Total</u>
100 Personnel Services – Salaries				
100 Personnel Services – Salaries	2,508,778.99	2,329,318.99		4,838,097.98
Total Personnel Services – Salaries	\$2,508,778.99	\$2,329,318.99		\$4,838,097.98
200 Personnel Services – Employee Benefits				
210 Group Insurance – Contracted Provider	7,507.09	6,869.25		14,376.34
220 Social Security Contributions	187,058.83	174,231.00		361,289.83
230 PSERS Retirement Contributions	858,924.67	794,419.01		1,653,343.68
250 Unemployment Compensation	5,252.70	4,646.52		9,899.22
260 Workers' Compensation	22,678.42	21,056.72		43,735.14
270 Group Insurance – Self-Insurance	497,135.55	438,425.71	(442.67)	935,118.59
292 Health Savings Accounts	8,098.80	14,301.20		22,400.00
Total Personnel Services – Employee Benefits	\$1,586,656.06	\$1,453,949.41	(\$442.67)	\$3,040,162.80
300 Purchased Professional and Technical Services				
322 Professional Educational Services – Ius	5,804,777.15	5,813,529.50	1,203,644.17	12,821,950.82
329 Professional Educational Services – Other	1,882,266.53	1,882,266.53	1,586,253.30	5,350,786.36
330 Other Professional Services	3,018.88	3,018.87		6,037.75
390 Other Purchased Professional and Technical Services	1,423.00	1,423.00		2,846.00
Total Purchased Professional and Technical Services	\$7,691,485.56	\$7,700,237.90	\$2,789,897.47	\$18,181,620.93
500 Other Purchased Services				
510 Student Transportation Services	142,239.35	142,299.45		284,538.80
562 Tuition To Pennsylvania Charter Schools	10,838,201.55	10,838,201.55		21,676,403.10
567 Tuition To Approved Private Schools (APS) and PA Chartered Schools for the Deaf and Blind	1,850,294.26	1,850,294.26		3,700,588.52
568 Tuition To Private Residential Rehabilitative Institutions (PRRI) [In-State] and Detention Centers	84.00	84.00		168.00
569 Tuition – Other	347.00	347.00		694.00
594 IU Payment By Withholding for Institutionalized Children's Programs – Special Classes	3,960.67	3,960.67		7,921.34
Total Other Purchased Services	\$12,835,126.83	\$12,835,186.93		\$25,670,313.76
600 <u>Supplies</u>				
610 General Supplies	1,179.03	1,339.49		2,518.52
650 Supplies & Fees – Technology Related	5,643.70	5,643.69		11,287.39
Total Supplies	\$6,822.73	\$6,983.18		\$13,805.91
800 Other Objects				
820 Claims and Judgments Against the LEA	(4.51)	(4.50)		(9.01)
Total Other Objects	(\$4.51)	(\$4.50)		(\$9.01)
Total 1200 Special Programs – Elementary / Secondary	\$24,628,865.66	\$24,325,671.91	\$2,789,454.80	\$51,743,992.37

# LEA : 124151902 Coatesville Area SD

Printed 12/23/2020 8:56:15 AM

Page - 7 of 25

General Fund (10)			
1210 Life Skills Support	<b>Elementary</b>	<u>Secondary</u>	Federal <u>Total</u>
100 Personnel Services – Salaries			
100 Personnel Services – Salaries	97,074.87	156,368.13	253,443.00
Total Personnel Services – Salaries	\$97,074.87	\$156,368.13	\$253,443.00
200 Personnel Services – Employee Benefits			
210 Group Insurance – Contracted Provider	283.72	399.20	682.92
220 Social Security Contributions	7,334.34	11,837.62	19,171.96
230 PSERS Retirement Contributions	33,286.91	53,618.53	86,905.44
250 Unemployment Compensation	106.65	133.37	240.02
260 Workers' Compensation	877.62	1,413.50	2,291.12
270 Group Insurance – Self-Insurance	10,060.18	12,580.88	22,641.06
Total Personnel Services – Employee Benefits	\$51,949.42	\$79,983.10	\$131,932.52
Total 1210 Life Skills Support	\$149,024.29	\$236,351.23	\$385,375.52

#### LEA : 124151902 Coatesville Area SD

Printed 12/23/2020 8:56:15 AM

Page - 8 of 25

General Fund (10)				
1220 Sensory Support	Elementary	<u>Secondary</u>	<b>Federal</b>	<u>Total</u>
300 Purchased Professional and Technical Services				
322 Professional Educational Services – Ius			2,800.00	2,800.00
Total Purchased Professional and Technical Services			\$2,800.00	\$2,800.00
600 <u>Supplies</u>				
610 General Supplies	978.04	978.03		1,956.07
Total Supplies	\$978.04	\$978.03		\$1,956.07
Total 1220 Sensory Support	\$978.04	\$978.03	\$2,800.00	\$4,756.07

# LEA : 124151902 Coatesville Area SD

Printed 12/23/2020 8:56:15 AM

General Fund (10)

```
Page - 9 of 25
```

1230 Emotional Support	Elementary	<u>Secondary</u>	Federal	Total
100 <u>Personnel Services – Salaries</u>				
100 Personnel Services – Salaries	128,662.00	78,638.91		207,300.91
Total Personnel Services – Salaries	\$128,662.00	\$78,638.91		\$207,300.91
200 Personnel Services – Employee Benefits				
210 Group Insurance – Contracted Provider	404.96	322.63		727.59
220 Social Security Contributions	9,199.52	5,965.92		15,165.44
230 PSERS Retirement Contributions	44,118.11	26,965.32		71,083.43
250 Unemployment Compensation	160.01	160.01		320.02
260 Workers' Compensation	1,163.01	710.99		1,874.00
270 Group Insurance – Self-Insurance	32,365.82	16,182.91	(442.67)	48,106.06
292 Health Savings Accounts		1,800.00		1,800.00
Total Personnel Services – Employee Benefits	\$87,411.43	\$52,107.78	(\$442.67)	\$139,076.54
600 <u>Supplies</u>				
610 General Supplies	60.88	60.88		121.76
Total Supplies	\$60.88	\$60.88		\$121.76
Total 1230 Emotional Support	\$216,134.31	\$130,807.57	(\$442.67)	\$346,499.21

# LEA : 124151902 Coatesville Area SD

Printed 12/23/2020 8:56:15 AM

General Fund (10)

Page - 10 of 25

1240 Academic Support	Elementary	<u>Secondary</u>	Federal	Total
100 Personnel Services – Salaries				
100 Personnel Services – Salaries	2,241,228.41	2,047,438.70		4,288,667.11
Total Personnel Services – Salaries	\$2,241,228.41	\$2,047,438.70		\$4,288,667.11
200 Personnel Services – Employee Benefits				
210 Group Insurance – Contracted Provider	6,755.68	6,076.44		12,832.12
220 Social Security Contributions	167,359.15	152,895.87		320,255.02
230 PSERS Retirement Contributions	767,226.95	697,762.30		1,464,989.25
250 Unemployment Compensation	4,897.91	4,239.97		9,137.88
260 Workers' Compensation	20,259.76	18,508.42		38,768.18
270 Group Insurance – Self-Insurance	443,435.36	395,183.30		838,618.66
292 Health Savings Accounts	5,699.40	11,300.60		17,000.00
Total Personnel Services – Employee Benefits	\$1,415,634.21	\$1,285,966.90		\$2,701,601.11
300 Purchased Professional and Technical Services				
329 Professional Educational Services – Other	1,882,266.53	1,882,266.53	1,586,253.30	5,350,786.36
390 Other Purchased Professional and Technical Services	1,423.00	1,423.00		2,846.00
Total Purchased Professional and Technical Services	\$1,883,689.53	\$1,883,689.53	\$1,586,253.30	\$5,353,632.36
500 Other Purchased Services				
510 Student Transportation Services	142,239.35	142,299.45		284,538.80
Total Other Purchased Services	\$142,239.35	\$142,299.45		\$284,538.80
600 <u>Supplies</u>				
610 General Supplies	128.21	288.69		416.90
650 Supplies & Fees – Technology Related	5,643.70	5,643.69		11,287.39
Total Supplies	\$5,771.91	\$5,932.38		\$11,704.29
800 Other Objects				
820 Claims and Judgments Against the LEA	(4.51)	(4.50)		(9.01)
Total Other Objects	(\$4.51)	(\$4.50)		(\$9.01)
Total 1240 Academic Support	\$5,688,558.90	\$5,365,322.46	\$1,586,253.30	\$12,640,134.66

# LEA : 124151902 Coatesville Area SD

Printed 12/23/2020 8:56:15 AM

General Fund (10)

Page - 11 of 25

1241 Learning Support – Public	<u>Elementary</u>	<u>Secondary</u>	<u>Federal</u>	<u>Total</u>
100 Personnel Services – Salaries				
100 Personnel Services – Salaries	2,107,968.83	1,878,676.70		3,986,645.53
Total Personnel Services – Salaries	\$2,107,968.83	\$1,878,676.70		\$3,986,645.53
200 Personnel Services – Employee Benefits				
210 Group Insurance – Contracted Provider	6,398.68	5,619.76		12,018.44
220 Social Security Contributions	157,713.86	140,349.21		298,063.07
230 PSERS Retirement Contributions	721,532.44	639,893.83		1,361,426.27
250 Unemployment Compensation	4,690.60	4,079.96		8,770.56
260 Workers' Compensation	19,055.21	16,982.69		36,037.90
270 Group Insurance – Self-Insurance	416,515.48	368,874.32		785,389.80
292 Health Savings Accounts	5,699.40	10,450.60		16,150.00
Total Personnel Services – Employee Benefits	\$1,331,605.67	\$1,186,250.37		\$2,517,856.04
300 Purchased Professional and Technical Services				
329 Professional Educational Services – Other	1,882,266.53	1,882,266.53	1,586,253.30	5,350,786.36
390 Other Purchased Professional and Technical Services	1,423.00	1,423.00		2,846.00
Total Purchased Professional and Technical Services	\$1,883,689.53	\$1,883,689.53	\$1,586,253.30	\$5,353,632.36
500 Other Purchased Services				
510 Student Transportation Services	142,083.26	142,143.37		284,226.63
Total Other Purchased Services	\$142,083.26	\$142,143.37		\$284,226.63
600 <u>Supplies</u>				
610 General Supplies		31.90		31.90
650 Supplies & Fees – Technology Related	5,643.70	5,643.69		11,287.39
Total Supplies	\$5,643.70	\$5,675.59		\$11,319.29
800 Other Objects				
820 Claims and Judgments Against the LEA	(4.51)	(4.50)		(9.01)
Total Other Objects	(\$4.51)	(\$4.50)		(\$9.01)
Total 1241 Learning Support – Public	\$5,470,986.48	\$5,096,431.06	\$1,586,253.30	\$12,153,670.84

# LEA : 124151902 Coatesville Area SD

Printed 12/23/2020 8:56:15 AM

General Fund (10)

Page - 12 of 25

1243 Gifted Support	<b>Elementary</b>	<u>Secondary</u>	Federal <u>Total</u>
100 Personnel Services – Salaries			
100 Personnel Services – Salaries	133,259.58	168,762.00	302,021.58
Total Personnel Services – Salaries	\$133,259.58	\$168,762.00	\$302,021.58
200 Personnel Services – Employee Benefits			
210 Group Insurance – Contracted Provider	357.00	456.68	813.68
220 Social Security Contributions	9,645.29	12,546.66	22,191.95
230 PSERS Retirement Contributions	45,694.51	57,868.47	103,562.98
250 Unemployment Compensation	207.31	160.01	367.32
260 Workers' Compensation	1,204.55	1,525.73	2,730.28
270 Group Insurance – Self-Insurance	26,919.88	26,308.98	53,228.86
292 Health Savings Accounts		850.00	850.00
Total Personnel Services – Employee Benefits	\$84,028.54	\$99,716.53	\$183,745.07
500 Other Purchased Services			
510 Student Transportation Services	156.09	156.08	312.17
Total Other Purchased Services	\$156.09	\$156.08	\$312.17
600 <u>Supplies</u>			
610 General Supplies	128.21	256.79	385.00
Total Supplies	\$128.21	\$256.79	\$385.00
Total 1243 Gifted Support	\$217,572.42	\$268,891.40	\$486,463.82

## LEA : 124151902 Coatesville Area SD Printed 12/23/2020 8:56:15 AM

Page - 13 of 25

General Fund (10)				
1270 Multi-Handicapped Support	Elementary	Secondary	<b>Federal</b>	<u>Total</u>
300 Purchased Professional and Technical Services				
322 Professional Educational Services – Ius			1,200,844.17	1,200,844.17
Total Purchased Professional and Technical Services			\$1,200,844.17	\$1,200,844.17
Total 1270 Multi-Handicapped Support			\$1,200,844.17	\$1,200,844.17

## LEA : 124151902 Coatesville Area SD

Printed 12/23/2020 8:56:15 AM

General Fund (10)

Page - 14 of 25

1290 Special Programs - Other Support	Elementary	<u>Secondary</u>	Federal <u>Total</u>
100 Personnel Services – Salaries			
100 Personnel Services – Salaries	41,813.71	46,873.25	88,686.96
Total Personnel Services – Salaries	\$41,813.71	\$46,873.25	\$88,686.96
200 Personnel Services – Employee Benefits			
210 Group Insurance – Contracted Provider	62.73	70.98	133.71
220 Social Security Contributions	3,165.82	3,531.59	6,697.41
230 PSERS Retirement Contributions	14,292.70	16,072.86	30,365.56
250 Unemployment Compensation	88.13	113.17	201.30
260 Workers' Compensation	378.03	423.81	801.84
270 Group Insurance – Self-Insurance	11,274.19	14,478.62	25,752.81
292 Health Savings Accounts	2,399.40	1,200.60	3,600.00
Total Personnel Services – Employee Benefits	\$31,661.00	\$35,891.63	\$67,552.63
300 Purchased Professional and Technical Services			
322 Professional Educational Services – lus	5,804,777.15	5,813,529.50	11,618,306.65
330 Other Professional Services	3,018.88	3,018.87	6,037.75
Total Purchased Professional and Technical Services	\$5,807,796.03	\$5,816,548.37	\$11,624,344.40
500 Other Purchased Services			
562 Tuition To Pennsylvania Charter Schools	10,838,201.55	10,838,201.55	21,676,403.10
567 Tuition To Approved Private Schools (APS) and PA Chartered Schools for the Deaf and Blind	1,850,294.26	1,850,294.26	3,700,588.52
568 Tuition To Private Residential Rehabilitative Institutions (PRRI) [In-State] and Detention Centers	84.00	84.00	168.00
569 Tuition – Other	347.00	347.00	694.00
594 IU Payment By Withholding for Institutionalized Children's Programs – Special Classes	3,960.67	3,960.67	7,921.34
Total Other Purchased Services	\$12,692,887.48	\$12,692,887.48	\$25,385,774.96
600 <u>Supplies</u>			
610 General Supplies	11.90	11.89	23.79
Total Supplies	\$11.90	\$11.89	\$23.79
Total 1290 Special Programs - Other Support	\$18,574,170.12	\$18,592,212.62	\$37,166,382.74

# LEA : 124151902 Coatesville Area SD

Printed 12/23/2020 8:56:15 AM

General Fund (10)

Page - 15 of 25

1300 Vocational Education	Elementary	<u>Secondary</u>	Federal	<u>Total</u>
100 Personnel Services – Salaries				
100 Personnel Services – Salaries		397,352.00		397,352.00
Total Personnel Services – Salaries		\$397,352.00		\$397,352.00
200 Personnel Services – Employee Benefits				
210 Group Insurance – Contracted Provider		1,130.90		1,130.90
220 Social Security Contributions		29,857.67		29,857.67
230 PSERS Retirement Contributions		133,098.25		133,098.25
250 Unemployment Compensation		398.30		398.30
260 Workers' Compensation		3,592.30		3,592.30
270 Group Insurance – Self-Insurance		53,854.89		53,854.89
292 Health Savings Accounts		600.00		600.00
Total Personnel Services – Employee Benefits		\$222,532.31		\$222,532.31
500 Other Purchased Services				
564 Tuition To Career and Technology Centers		3,592,144.00		3,592,144.00
Total Other Purchased Services		\$3,592,144.00		\$3,592,144.00
600 <u>Supplies</u>				
610 General Supplies		13,893.82		13,893.82
640 Books and Periodicals		592.17		592.17
650 Supplies & Fees – Technology Related		648.70		648.70
Total Supplies		\$15,134.69		\$15,134.69
Total 1300 Vocational Education		\$4,227,163.00		\$4,227,163.00

#### LEA : 124151902 Coatesville Area SD

Printed 12/23/2020 8:56:15 AM

Page - 16 of 25

1400 Other Instructional Programs – Elementary / Secondary	Elementary	<u>Secondary</u>	Federal	Total
100 Personnel Services – Salaries				
100 Personnel Services – Salaries	13,286.28	70,251.55		83,537.83
Total Personnel Services – Salaries	\$13,286.28	\$70,251.55		\$83,537.83
200 Personnel Services – Employee Benefits				
210 Group Insurance – Contracted Provider		116.70		116.70
220 Social Security Contributions	1,011.15	5,280.90		6,292.05
230 PSERS Retirement Contributions	4,525.74	24,028.90		28,554.64
250 Unemployment Compensation	8.81	62.52		71.33
260 Workers' Compensation	120.04	634.97		755.01
270 Group Insurance – Self-Insurance		12,300.60		12,300.60
Total Personnel Services – Employee Benefits	\$5,665.74	\$42,424.59		\$48,090.33
300 Purchased Professional and Technical Services				
329 Professional Educational Services – Other			491.04	491.04
Total Purchased Professional and Technical Services			\$491.04	\$491.04
Total 1400 Other Instructional Programs – Elementary / Secondary	\$18,952.02	\$112,676.14	\$491.04	\$132,119.20

#### LEA : 124151902 Coatesville Area SD

Printed 12/23/2020 8:56:15 AM

Page - 17 of 25

General Fund (10)				
1420 Summer School	<b>Elementary</b>	<u>Secondary</u>	<b>Federal</b>	<u>Total</u>
100 Personnel Services – Salaries				
100 Personnel Services – Salaries		25,187.25		25,187.25
Total Personnel Services – Salaries		\$25,187.25		\$25,187.25
200 Personnel Services – Employee Benefits				
220 Social Security Contributions		1,925.57		1,925.57
230 PSERS Retirement Contributions		8,636.66		8,636.66
260 Workers' Compensation		227.62		227.62
Total Personnel Services – Employee Benefits		\$10,789.85		\$10,789.85
Total 1420 Summer School		\$35,977.10		\$35,977.10

#### LEA : 124151902 Coatesville Area SD

Printed 12/23/2020 8:56:15 AM

```
Page - 18 of 25
```

General Fund (10)				
1430 Homebound Instruction	<b>Elementary</b>	<u>Secondary</u>	<b>Federal</b>	<u>Total</u>
100 Personnel Services – Salaries				
100 Personnel Services – Salaries	13,286.28	9,516.72		22,803.00
Total Personnel Services – Salaries	\$13,286.28	\$9,516.72		\$22,803.00
200 Personnel Services – Employee Benefits				
220 Social Security Contributions	1,011.15	723.48		1,734.63
230 PSERS Retirement Contributions	4,525.74	3,202.92		7,728.66
250 Unemployment Compensation	8.81	22.52		31.33
260 Workers' Compensation	120.04	86.02		206.06
Total Personnel Services – Employee Benefits	\$5,665.74	\$4,034.94		\$9,700.68
Total 1430 Homebound Instruction	\$18,952.02	\$13,551.66		\$32,503.68

#### LEA : 124151902 Coatesville Area SD

Printed 12/23/2020 8:56:15 AM

Page - 19 of 25

General Fund (10)				
1440 Alternative Regular Education Programs	<b>Elementary</b>	<u>Secondary</u>	<b>Federal</b>	<u>Total</u>
100 Personnel Services – Salaries				
100 Personnel Services – Salaries		33,765.58		33,765.58
Total Personnel Services – Salaries		\$33,765.58		\$33,765.58
200 Personnel Services – Employee Benefits				
210 Group Insurance – Contracted Provider		116.70		116.70
220 Social Security Contributions		2,499.75		2,499.75
230 PSERS Retirement Contributions		11,578.27		11,578.27
250 Unemployment Compensation		40.00		40.00
260 Workers' Compensation		305.24		305.24
270 Group Insurance – Self-Insurance		12,300.60		12,300.60
Total Personnel Services – Employee Benefits		\$26,840.56		\$26,840.56
Total 1440 Alternative Regular Education Programs		\$60,606.14		\$60,606.14

#### LEA : 124151902 Coatesville Area SD

Printed 12/23/2020 8:56:15 AM

General Fund (10)		
1442 Alternative Education Programs	Elementary Second	ary <u>Federal</u> <u>Total</u>
100 Personnel Services – Salaries		
100 Personnel Services – Salaries	33,765	.58 33,765.58
Total Personnel Services – Salaries	\$33,765	.58 \$33,765.58
200 Personnel Services – Employee Benefits		
210 Group Insurance – Contracted Provider	116	.70 116.70
220 Social Security Contributions	2,499	.75 2,499.75
230 PSERS Retirement Contributions	11,578	.27 11,578.27
250 Unemployment Compensation	40	.00 40.00
260 Workers' Compensation	305	.24 305.24
270 Group Insurance – Self-Insurance	12,300	.60 12,300.60
Total Personnel Services – Employee Benefits	\$26,840	.56 \$26,840.56
Total 1442 Alternative Education Programs	\$60,606	.14 \$60,606.14

Detail of Governmental Fund Expenditures and Other Financing Uses - (EXP)

# LEA : 124151902 Coatesville Area SD

Printed 12/23/2020 8:56:15 AM

Page - 21 of 25

General Fund (10)				
1490 Additional Other Instructional Programs	<b>Elementary</b>	<u>Secondary</u>	<b>Federal</b>	<u>Total</u>
100 <u>Personnel Services – Salaries</u> 100 Personnel Services – Salaries		1,782.00		1,782.00
Total Personnel Services – Salaries		\$1,782.00		\$1,782.00
<ul> <li>200 Personnel Services – Employee Benefits</li> <li>220 Social Security Contributions</li> <li>230 PSERS Retirement Contributions</li> <li>260 Workers' Compensation</li> </ul>		132.10 611.05 16.09		132.10 611.05 16.09
Total Personnel Services – Employee Benefits		\$759.24		\$759.24
<ul> <li>300 <u>Purchased Professional and Technical Services</u></li> <li>329 Professional Educational Services – Other</li> </ul>			491.04	491.04
Total Purchased Professional and Technical Services			\$491.04	\$491.04
Total 1490 Additional Other Instructional Programs		\$2,541.24	\$491.04	\$3,032.28

## LEA : 124151902 Coatesville Area SD Printed 12/23/2020 8:56:15 AM

Page - 22 of 25

General Fund (10)				
1500 Nonpublic School Programs	<b>Elementary</b>	<u>Secondary</u>	<u>Federal</u>	<u>Total</u>
300 Purchased Professional and Technical Services				
360 Employee Training and Development Services			54,544.00	54,544.00
Total Purchased Professional and Technical Services			\$54,544.00	\$54,544.00
600 <u>Supplies</u>				
610 General Supplies			1.00	1.00
Total Supplies			\$1.00	\$1.00
Total 1500 Nonpublic School Programs			\$54,545.00	\$54,545.00

#### LEA : 124151902 Coatesville Area SD

Printed 12/23/2020 8:56:15 AM

Page - 23 of 25

General Fund (10)				
1800 Pre-Kindergarten	Elementary	<u>Secondary</u>	<b>Federal</b>	<u>Total</u>
100         Personnel Services – Salaries           100         Personnel Services – Salaries				25,934.30
Total Personnel Services – Salaries				\$25,934.30
200       Personnel Services – Employee Benefits         210       Group Insurance – Contracted Provider         220       Social Security Contributions         230       PSERS Retirement Contributions         250       Unemployment Compensation         260       Workers' Compensation         270       Group Insurance – Self-Insurance         292       Health Savings Accounts				231.41 1,915.55 8,892.86 5.85 234.45 16,641.50 600.00 <b>\$28,521.62</b>
600 <u>Supplies</u> 610 General Supplies 630 Food				2.09 200.62
Total Supplies				\$202.71
Total 1800 Pre-Kindergarten				\$54,658.63

#### LEA : 124151902 Coatesville Area SD

Printed 12/23/2020 8:56:15 AM

Page - 24 of 25

General Fund (10)				
1801 Pre-K Instruction	Elementary	<u>Secondary</u>	<u>Federal</u>	<u>Total</u>
100         Personnel Services – Salaries           100         Personnel Services – Salaries				21,602.48
Total Personnel Services – Salaries				\$21,602.48
<ul> <li>200 Personnel Services – Employee Benefits</li> <li>210 Group Insurance – Contracted Provider</li> <li>220 Social Security Contributions</li> <li>230 PSERS Retirement Contributions</li> <li>250 Unemployment Compensation</li> <li>260 Workers' Compensation</li> <li>270 Group Insurance – Self-Insurance</li> <li>292 Health Savings Accounts</li> </ul> Total Personnel Services – Employee Benefits				203.76 1,589.66 7,407.48 5.85 195.29 14,471.39 600.00 <b>\$24,473.43</b>
600 <u>Supplies</u>				
610 General Supplies				2.09
Total Supplies				\$2.09
Total 1801 Pre-K Instruction				\$46,078.00

### LEA : 124151902 Coatesville Area SD

Printed 12/23/2020 8:56:15 AM

Page - 25 of 25

General Fund (10)				
1802 Pre-K Administrative Support	<b>Elementary</b>	<u>Secondary</u>	<b>Federal</b>	<u>Total</u>
100 <u>Personnel Services – Salaries</u> 100 Personnel Services – Salaries				4,331.82
Total Personnel Services – Salaries				\$4,331.82
200       Personnel Services – Employee Benefits         210       Group Insurance – Contracted Provider         220       Social Security Contributions         230       PSERS Retirement Contributions         260       Workers' Compensation         270       Group Insurance – Self-Insurance				27.65 325.89 1,485.38 39.16 2,170.11
Total Personnel Services – Employee Benefits				\$4,048.19
600 <u>Supplies</u> 630 Food				200.62
Total Supplies				\$200.62
Total 1802 Pre-K Administrative Support				\$8,580.63

#### LEA : 124151902 Coatesville Area SD

Printed 12/23/2020 8:56:42 AM	Page - 1 of 49
General Fund (10)	
2000 Support Services	Total
100 Personnel Services – Salaries	
100 Personnel Services – Salaries	10,634,264.76
Total Personnel Services – Salaries	\$10,634,264.76
200 Personnel Services – Employee Benefits	
210 Group Insurance – Contracted Provider	34,915.11
220 Social Security Contributions	775,680.76
230 PSERS Retirement Contributions	3,508,084.26
240 Tuition Reimbursement	244,408.28
250 Unemployment Compensation	13,862.43
260 Workers' Compensation	96,140.98
270 Group Insurance – Self-Insurance 291 Other Retirement Plans	2,221,288.89 56,000.00
291 Other Neurennent Flains 292 Health Savings Accounts	146,652.38
Total Personnel Services – Employee Benefits	\$7,097,033.09
300 Purchased Professional and Technical Services	<i>ψ</i> 1,001,000.00
330 Other Professional Services	985,518.98
340 Technical Services	636,925.01
350 Security / Safety Services	201,422.79
360 Employee Training and Development Services	296,195.10
390 Other Purchased Professional and Technical Services	784,249.72
Total Purchased Professional and Technical Services	\$2,904,311.60
400 Purchased Property Services	
410 Cleaning Services	1,807,284.28
420 Utility Services	257,631.28
430 Repairs and Maintenance Services	489,017.82
440 Rentals	1,075,001.69
460 Extermination Services	15,787.00
Total Purchased Property Services	\$3,644,722.07
500 <u>Other Purchased Services</u>	1,112.57
510 Student Transportation Services 513 Contracted Carriers	10,028,567.95
516 Student Transportation Services From the IU	55,545.26
519 Student Transportation Services From Other Sources	3,986.31
522 Automotive Liability Insurance	19,881.00
523 General Property and Liability Insurance	163,344.00
529 Other Insurance	199,578.00
530 Communications	178,393.57
549 Other Advertising/Public Relations	29,763.39
550 Printing and Binding	1,900.00
580 Travel	6,099.08
595 IU Payments By Withholding	48,512.15
Total Other Purchased Services	\$10,736,683.28
600 <u>Supplies</u>	100 011 10

#### LEA : 124151902 Coatesville Area SD

Printed 12/23/2020 8:56:42 AM	Page - 2 of 49
General Fund (10)	
2000 Support Services	Total
600 <u>Supplies</u>	
620 Energy	1,410,322.39
630 Food	3,889.39
640 Books and Periodicals	194,206.36
650 Supplies & Fees – Technology Related	575,489.08
Total Supplies	\$2,613,251.32
700 Property	
752 Capital Equipment – Original and Additional	16,976.38
762 Capitalized Equipment - Replacement	12,449.50
Total Property	\$29,425.88
800 Other Objects	
810 Dues and Fees	361,153.17
820 Claims and Judgments Against the LEA	342,882.31
890 Miscellaneous Expenditures	1,896.65
Total Other Objects	\$705,932.13
Total 2000 Support Services	\$38,365,624.13

#### LEA : 124151902 Coatesville Area SD

Printed 12/23/2020 8:56:42 AM

General Fund (10)

Page - 3 of 49

2100 Support Services – Students	Elementary	Secondary	Federal Total
100 Personnel Services – Salaries	<u>Liomontal y</u>	<u>ooonaary</u>	<u></u>
100 Personnel Services – Salaries	759,193.91	1,083,641.40	2,128,343.26
Total Personnel Services – Salaries	,	, ,	
	\$759,193.91	\$1,083,641.40	\$2,128,343.26
200 Personnel Services – Employee Benefits			
210 Group Insurance – Contracted Provider	2,400.58	3,137.30	6,526.37
220 Social Security Contributions	56,091.52	80,277.83	157,776.16
230 PSERS Retirement Contributions	260,327.71	371,580.87	728,696.96
250 Unemployment Compensation	1,085.26	1,300.73	2,935.53
260 Workers' Compensation	6,863.20	9,796.27	19,240.25
270 Group Insurance – Self-Insurance	181,497.95	219,045.76	463,390.83
292 Health Savings Accounts	900.00	4,500.00	9,000.00
Total Personnel Services – Employee Benefits	\$509,166.22	\$689,638.76	\$1,387,566.10
500 Other Purchased Services			
510 Student Transportation Services		1,112.57	1,112.57
Total Other Purchased Services		\$1,112.57	\$1,112.57
600 <u>Supplies</u>			
610 General Supplies	9,199.17	14,683.72	23,947.88
Total Supplies	\$9,199.17	\$14,683.72	\$23,947.88
800 Other Objects			
890 Miscellaneous Expenditures		1,896.65	1,896.65
Total Other Objects		\$1,896.65	\$1,896.65
Total 2100 Support Services – Students	\$1,277,559.30	\$1,790,973.10	\$3,542,866.46

#### LEA : 124151902 Coatesville Area SD

Printed 12/23/2020 8:56:42 AM

Page - 4 of 49

General Fund (10)			
2110 Supervision of Student Services	<b>Elementary</b>	<u>Secondary</u>	Federal <u>Total</u>
100 Personnel Services – Salaries			
100 Personnel Services – Salaries	15,450.00	15,450.00	30,900.00
Total Personnel Services – Salaries	\$15,450.00	\$15,450.00	\$30,900.00
200 Personnel Services – Employee Benefits			
210 Group Insurance – Contracted Provider	79.05	79.04	158.09
220 Social Security Contributions	1,135.92	1,135.91	2,271.83
230 PSERS Retirement Contributions	5,297.85	5,297.85	10,595.70
250 Unemployment Compensation	40.17	40.17	80.34
260 Workers' Compensation	139.62	139.62	279.24
270 Group Insurance – Self-Insurance	7,371.80	7,371.79	14,743.59
292 Health Savings Accounts	900.00	900.00	1,800.00
Total Personnel Services – Employee Benefits	\$14,964.41	\$14,964.38	\$29,928.79
600 <u>Supplies</u>			
610 General Supplies	546.88	546.87	1,093.75
Total Supplies	\$546.88	\$546.87	\$1,093.75
Total 2110 Supervision of Student Services	\$30,961.29	\$30,961.25	\$61,922.54

#### LEA : 124151902 Coatesville Area SD

Printed 12/23/2020 8:56:42 AM

Page - 5 of 49

2111 Supervision of Student Services – Head of Component	Elementary	<u>Secondary</u>	Federal <u>Total</u>
100 Personnel Services – Salaries			
100 Personnel Services – Salaries	15,450.00	15,450.00	30,900.00
Total Personnel Services – Salaries	\$15,450.00	\$15,450.00	\$30,900.00
200 Personnel Services – Employee Benefits			
210 Group Insurance – Contracted Provider	79.05	79.04	158.09
220 Social Security Contributions	1,135.92	1,135.91	2,271.83
230 PSERS Retirement Contributions	5,297.85	5,297.85	10,595.70
250 Unemployment Compensation	40.17	40.17	80.34
260 Workers' Compensation	139.62	139.62	279.24
270 Group Insurance – Self-Insurance	7,371.80	7,371.79	14,743.59
292 Health Savings Accounts	900.00	900.00	1,800.00
Total Personnel Services – Employee Benefits	\$14,964.41	\$14,964.38	\$29,928.79
600 <u>Supplies</u>			
610 General Supplies	546.88	546.87	1,093.75
Total Supplies	\$546.88	\$546.87	\$1,093.75
Total 2111 Supervision of Student Services – Head of Component	\$30,961.29	\$30,961.25	\$61,922.54

## LEA : 124151902 Coatesville Area SD

Printed 12/23/2020 8:56:42 AM

General Fund (10)

Page - 6 of 49

2120 Guidance Services	Elementary	<u>Secondary</u>	Federal Total
100 Personnel Services – Salaries			
100 Personnel Services – Salaries	537,310.22	836,779.81	1,374,090.03
Total Personnel Services – Salaries	\$537,310.22	\$836,779.81	\$1,374,090.03
200 Personnel Services – Employee Benefits			
210 Group Insurance – Contracted Provider	1,652.67	2,423.22	4,075.89
220 Social Security Contributions	39,367.17	62,328.04	101,695.21
230 PSERS Retirement Contributions	184,243.72	286,931.99	471,175.71
250 Unemployment Compensation	695.29	847.30	1,542.59
260 Workers' Compensation	4,857.40	7,564.62	12,422.02
270 Group Insurance – Self-Insurance	137,674.54	160,208.04	297,882.58
292 Health Savings Accounts		3,600.00	3,600.00
Total Personnel Services – Employee Benefits	\$368,490.79	\$523,903.21	\$892,394.00
500 Other Purchased Services			
510 Student Transportation Services		1,112.57	1,112.57
Total Other Purchased Services		\$1,112.57	\$1,112.57
600 <u>Supplies</u>			
610 General Supplies	3,131.26	8,615.83	11,747.09
Total Supplies	\$3,131.26	\$8,615.83	\$11,747.09
800 Other Objects			
890 Miscellaneous Expenditures		1,896.65	1,896.65
Total Other Objects		\$1,896.65	\$1,896.65
Total 2120 Guidance Services	\$908,932.27	\$1,372,308.07	\$2,281,240.34

#### LEA : 124151902 Coatesville Area SD

Printed 12/23/2020 8:56:42 AM

Page - 7 of 49

General Fund (10)				
2130 Attendance Services	<u>Elementary</u>	<u>Secondary</u>	<b>Federal</b>	<u>Total</u>
100 Personnel Services – Salaries				
100 Personnel Services – Salaries				285,507.95
Total Personnel Services – Salaries				\$285,507.95
200 Personnel Services – Employee Benefits				
210 Group Insurance – Contracted Provider				988.49
220 Social Security Contributions				21,406.81
230 PSERS Retirement Contributions				96,788.38
250 Unemployment Compensation				549.54
260 Workers' Compensation				2,580.78
270 Group Insurance – Self-Insurance				62,847.12
292 Health Savings Accounts				3,600.00
Total Personnel Services – Employee Benefits				\$188,761.12
Total 2130 Attendance Services				\$474,269.07

Detail of Governmental Fund Expenditures and Other Financing Uses - (EXP)

#### LEA : 124151902 Coatesville Area SD

Printed 12/23/2020 8:56:42 AM

```
Page - 8 of 49
```

General Fund (10)				
2140 Psychological Services	<b>Elementary</b>	<u>Secondary</u>	<b>Federal</b>	<u>Total</u>
100 Personnel Services – Salaries				
100 Personnel Services – Salaries	206,433.69	231,411.59		437,845.28
Total Personnel Services – Salaries	\$206,433.69	\$231,411.59		\$437,845.28
200 Personnel Services – Employee Benefits				
210 Group Insurance – Contracted Provider	668.86	635.04		1,303.90
220 Social Security Contributions	15,588.43	16,813.88		32,402.31
230 PSERS Retirement Contributions	70,786.14	79,351.03		150,137.17
250 Unemployment Compensation	349.80	413.26		763.06
260 Workers' Compensation	1,866.18	2,092.03		3,958.21
270 Group Insurance – Self-Insurance	36,451.61	51,465.93		87,917.54
Total Personnel Services – Employee Benefits	\$125,711.02	\$150,771.17		\$276,482.19
600 <u>Supplies</u>				
610 General Supplies	5,521.03	5,521.02		11,042.05
Total Supplies	\$5,521.03	\$5,521.02		\$11,042.05
Total 2140 Psychological Services	\$337,665.74	\$387,703.78		\$725,369.52

LEA : 124151902         Coatesville Area SD           Printed 12/23/2020 8:56:42 AM				Page - 9 of 49
General Fund (10)				
2170 Student Accounting Services	<b>Elementary</b>	<u>Secondary</u>	<u>Federal</u>	<u>Total</u>
600 <u>Supplies</u>				
610 General Supplies				64.99
Total Supplies				\$64.99
Total 2170 Student Accounting Services				\$64.99

#### LEA : 124151902 Coatesville Area SD

Printed 12/23/2020 8:56:42 AM

General Fund (10)

Page - 10 of 49

2200 Support Services – Instructional Staff	<u>Elementary</u>	<u>Secondary</u>	Federal	Total
100 Personnel Services – Salaries				
100 Personnel Services – Salaries	1,117,008.79	596,437.76	43,321.90	1,756,768.45
Total Personnel Services – Salaries	\$1,117,008.79	\$596,437.76	\$43,321.90	\$1,756,768.45
200 Personnel Services – Employee Benefits				
210 Group Insurance – Contracted Provider	3,746.81	2,037.83	244.27	6,028.91
220 Social Security Contributions	84,064.71	44,749.84	3,138.76	131,953.31
230 PSERS Retirement Contributions	374,196.98	194,879.86	14,855.06	583,931.90
240 Tuition Reimbursement	129,558.08	89,647.80		219,205.88
250 Unemployment Compensation	1,604.40	926.93	79.99	2,611.32
260 Workers' Compensation	10,098.05	5,391.95	391.70	15,881.70
270 Group Insurance – Self-Insurance	185,366.65	131,052.68	27,454.03	343,873.36
292 Health Savings Accounts	22,434.32	16,504.94		38,939.26
Total Personnel Services – Employee Benefits	\$811,070.00	\$485,191.83	\$46,163.81	\$1,342,425.64
300 Purchased Professional and Technical Services				
360 Employee Training and Development Services	35,242.57	35,242.56	224,081.29	294,566.42
Total Purchased Professional and Technical Services	\$35,242.57	\$35,242.56	\$224,081.29	\$294,566.42
500 Other Purchased Services				
580 Travel	922.26	2,186.73		3,108.99
Total Other Purchased Services	\$922.26	\$2,186.73		\$3,108.99
600 Supplies				
610 General Supplies	72,347.97	1,658.23		74,006.20
640 Books and Periodicals	98,309.47	95,902.45		194,211.92
650 Supplies & Fees – Technology Related	328.24	491.76		820.00
Total Supplies	\$170,985.68	\$98,052.44		\$269,038.12
800 Other Objects				
810 Dues and Fees		295.00		295.00
Total Other Objects		\$295.00		\$295.00
Total 2200 Support Services – Instructional Staff	\$2,135,229.30	\$1,217,406.32	\$313,567.00	\$3,666,202.62

### LEA : 124151902 Coatesville Area SD

Printed 12/23/2020 8:56:42 AM

Page - 11 of 49

General Fund (10)			
2240 Computer-Assisted Instruction Support Services	<b>Elementary</b>	<u>Secondary</u>	Federal Total
100 <u>Personnel Services – Salaries</u>			
100 Personnel Services – Salaries	135,014.03	135,014.02	270,028.05
Total Personnel Services – Salaries	\$135,014.03	\$135,014.02	\$270,028.05
200 Personnel Services – Employee Benefits			
210 Group Insurance – Contracted Provider	655.90	655.89	1,311.79
220 Social Security Contributions	10,026.16	10,026.16	20,052.32
230 PSERS Retirement Contributions	46,296.28	46,296.28	92,592.56
250 Unemployment Compensation	240.02	240.01	480.03
260 Workers' Compensation	1,220.55	1,220.54	2,441.09
270 Group Insurance – Self-Insurance	49,293.31	49,293.29	98,586.60
292 Health Savings Accounts	3,750.00	3,750.00	7,500.00
Total Personnel Services – Employee Benefits	\$111,482.22	\$111,482.17	\$222,964.39
Total 2240 Computer-Assisted Instruction Support Services	\$246,496.25	\$246,496.19	\$492,992.44

#### -2007 Annual Emancial Report - 00/30/2020 FISCAL Teal Ella

#### LEA : 124151902 Coatesville Area SD

Printed 12/23/2020 8:56:42 AM

General Fund (10)

Page - 12 of 49

2250 School Library Services	Elementary	<u>Secondary</u>	Federal To	otal
100 Personnel Services – Salaries				
100 Personnel Services – Salaries	235,351.23	81,899.32	317,250	.55
Total Personnel Services – Salaries	\$235,351.23	\$81,899.32	\$317,250	.55
200 Personnel Services – Employee Benefits				
210 Group Insurance – Contracted Provider	731.16	338.74	1,069	.90
220 Social Security Contributions	17,594.26	6,131.15	23,725	.41
230 PSERS Retirement Contributions	79,851.67	26,380.13	106,231	.80
250 Unemployment Compensation	306.26	359.62	665.	.88
260 Workers' Compensation	2,127.83	740.47	2,868	.30
270 Group Insurance – Self-Insurance	54,318.10	39,801.44	94,119	.54
292 Health Savings Accounts	799.70	3,754.94	4,554	.64
Total Personnel Services – Employee Benefits	\$155,728.98	\$77,506.49	\$233,235	.47
600 <u>Supplies</u>				
610 General Supplies	706.05	1,411.55	2,117.	.60
640 Books and Periodicals	2,921.47	514.45	3,435	.92
650 Supplies & Fees – Technology Related	328.24	491.76	820.	.00
Total Supplies	\$3,955.76	\$2,417.76	\$6,373	.52
800 Other Objects				
810 Dues and Fees		295.00	295	.00
Total Other Objects		\$295.00	\$295.	.00
Total 2250 School Library Services	\$395,035.97	\$162,118.57	\$557,154	.54

#### LEA : 124151902 Coatesville Area SD

Printed 12/23/2020 8:56:42 AM

General Fund (10)

Page - 13 of 49

2260 Instruction and Curriculum Development Services	Elementary	<u>Secondary</u>	Federal	<u>Total</u>
100 Personnel Services – Salaries				
100 Personnel Services – Salaries	746,643.53	379,524.42	43,321.90	1,169,489.85
Total Personnel Services – Salaries	\$746,643.53	\$379,524.42	\$43,321.90	\$1,169,489.85
200 Personnel Services – Employee Benefits				
210 Group Insurance – Contracted Provider	2,359.75	1,043.20	244.27	3,647.22
220 Social Security Contributions	56,444.29	28,592.53	3,138.76	88,175.58
230 PSERS Retirement Contributions	248,049.03	122,203.45	14,855.06	385,107.54
250 Unemployment Compensation	1,058.12	327.30	79.99	1,465.41
260 Workers' Compensation	6,749.67	3,430.94	391.70	10,572.31
270 Group Insurance – Self-Insurance	81,755.24	41,957.95	27,454.03	151,167.22
292 Health Savings Accounts	17,884.62	9,000.00		26,884.62
Total Personnel Services – Employee Benefits	\$414,300.72	\$206,555.37	\$46,163.81	\$667,019.90
500 Other Purchased Services				
580 Travel		1,264.47		1,264.47
Total Other Purchased Services		\$1,264.47		\$1,264.47
600 <u>Supplies</u>				
610 General Supplies	71,641.92	246.68		71,888.60
640 Books and Periodicals	95,388.00	95,388.00		190,776.00
Total Supplies	\$167,029.92	\$95,634.68		\$262,664.60
Total 2260 Instruction and Curriculum Development Services	\$1,327,974.17	\$682,978.94	\$89,485.71	\$2,100,438.82

#### LEA : 124151902 Coatesville Area SD

Printed 12/23/2020 8:56:42 AM

Page - 14 of 49

General Fund (10)				
2270 Instructional Staff Professional Development Services	<b>Elementary</b>	<u>Secondary</u>	<b>Federal</b>	<u>Total</u>
200 Personnel Services – Employee Benefits				
240 Tuition Reimbursement	129,558.08	89,647.80		219,205.88
Total Personnel Services – Employee Benefits	\$129,558.08	\$89,647.80		\$219,205.88
300 Purchased Professional and Technical Services				
360 Employee Training and Development Services	35,242.57	35,242.56	224,081.29	294,566.42
Total Purchased Professional and Technical Services	\$35,242.57	\$35,242.56	\$224,081.29	\$294,566.42
500 Other Purchased Services				
580 Travel	922.26	922.26		1,844.52
Total Other Purchased Services	\$922.26	\$922.26		\$1,844.52
Total 2270 Instructional Staff Professional Development Services	\$165,722.91	\$125,812.62	\$224,081.29	\$515,616.82

#### LEA : 124151902 Coatesville Area SD

Printed 12/23/2020 8:56:42 AM

General Fund (10)

Page - 15 of 49

2300 Support Services – Administration	Elementary	<u>Secondary</u>	<u>Federal</u>	<u>Total</u>
100 Personnel Services – Salaries				
100 Personnel Services – Salaries	1,459,925.58	1,579,688.39		3,739,466.23
Total Personnel Services – Salaries	\$1,459,925.58	\$1,579,688.39		\$3,739,466.23
200 Personnel Services – Employee Benefits				
210 Group Insurance – Contracted Provider	4,949.34	5,440.11		12,000.58
220 Social Security Contributions	110,179.21	118,784.46		263,776.67
230 PSERS Retirement Contributions	493,684.09	532,175.40		1,176,811.64
250 Unemployment Compensation	1,839.75	1,609.33		3,901.65
260 Workers' Compensation	13,197.57	14,280.41		33,804.58
270 Group Insurance – Self-Insurance	256,273.33	279,576.24		611,082.70
291 Other Retirement Plans				56,000.00
292 Health Savings Accounts	32,528.33	27,615.90		64,944.23
Total Personnel Services – Employee Benefits	\$912,651.62	\$979,481.85		\$2,222,322.05
300 Purchased Professional and Technical Services				
330 Other Professional Services			500.00	800,701.92
390 Other Purchased Professional and Technical Services	65,027.65	51,112.14		309,240.96
Total Purchased Professional and Technical Services	\$65,027.65	\$51,112.14	\$500.00	\$1,109,942.88
400 Purchased Property Services				
440 Rentals				1,805.20
Total Purchased Property Services				\$1,805.20
500 Other Purchased Services				
530 Communications				47,658.82
549 Other Advertising/Public Relations				29,763.39
550 Printing and Binding				1,900.00
Total Other Purchased Services				\$79,322.21
600 <u>Supplies</u>				
610 General Supplies	1,000.13	1,672.79		21,448.95
630 Food	719.65	1,035.60		3,775.33
640 Books and Periodicals	(8.51)	(17.04)		(25.55)
Total Supplies	\$1,711.27	\$2,691.35		\$25,198.73
800 Other Objects				
810 Dues and Fees	2,877.84	8,568.82		313,335.71
820 Claims and Judgments Against the LEA				342,882.31
Total Other Objects	\$2,877.84	\$8,568.82		\$656,218.02
Total 2300 Support Services – Administration	\$2,442,193.96	\$2,621,542.55	\$500.00	\$7,834,275.32

#### LEA : 124151902 Coatesville Area SD

Printed 12/23/2020 8:56:42 AM

Page - 16 of 49

General Fund (10)				
2310 Board Services	<u>Elementary</u>	<u>Secondary</u>	Federal	<u>Total</u>
100 Personnel Services – Salaries           100 Personnel Services – Salaries				51,896.68
Total Personnel Services – Salaries				\$51,896.68
<ul> <li>200 Personnel Services – Employee Benefits</li> <li>210 Group Insurance – Contracted Provider</li> <li>220 Social Security Contributions</li> <li>230 PSERS Retirement Contributions</li> <li>250 Unemployment Compensation</li> <li>260 Workers' Compensation</li> <li>270 Group Insurance – Self-Insurance</li> </ul>				260.00 3,895.03 17,795.42 80.01 469.05 13,282.98
Total Personnel Services – Employee Benefits				\$35,782.49
<ul> <li>300 <u>Purchased Professional and Technical Services</u> <ul> <li>330 Other Professional Services</li> <li>390 Other Purchased Professional and Technical Services</li> </ul> </li> <li>Total Purchased Professional and Technical Services</li> <li>500 <u>Other Purchased Services</u></li> </ul>				33,650.00 403.00 <b>\$34,053.00</b>
<ul><li>530 Communications</li><li>549 Other Advertising/Public Relations</li><li>550 Printing and Binding</li></ul>				41,504.13 29,763.39 300.00
Total Other Purchased Services				\$71,567.52
600 <u>Supplies</u> 610 General Supplies 630 Food				1,593.50 2,002.33
Total Supplies				\$3,595.83
<ul> <li>800 <u>Other Objects</u></li> <li>810 Dues and Fees</li> <li>820 Claims and Judgments Against the LEA</li> </ul>				2,609.00 342,882.31
Total Other Objects				\$345,491.31
Total 2310 Board Services				\$542,386.83

# LEA : 124151902 Coatesville Area SD

Page - 17 of 49

General Fund (10)				
2330 Tax Assessment and Collection Services	Elementary	<u>Secondary</u>	<b>Federal</b>	<u>Total</u>
100         Personnel Services – Salaries           100         Personnel Services – Salaries				3,966.50
Total Personnel Services – Salaries				\$3,966.50
<ul> <li>200 Personnel Services – Employee Benefits</li> <li>220 Social Security Contributions</li> <li>250 Unemployment Compensation</li> <li>260 Workers' Compensation</li> </ul>				303.45 31.73 35.85
Total Personnel Services – Employee Benefits				\$371.03
<b>300</b> <u>Purchased Professional and Technical Services</u> 330 Other Professional Services				59,843.71
Total Purchased Professional and Technical Services				\$59,843.71
500 Other Purchased Services         530 Communications         Total Other Purchased Services				6,154.69 <b>\$6,154.69</b>
800 Other Objects				
810 Dues and Fees				297,295.05
Total Other Objects				\$297,295.05
Total 2330 Tax Assessment and Collection Services				\$367,630.98

LEA : 124151902 Coatesville Area SD				
Printed 12/23/2020 8:56:42 AM				Page - 18 of 49
				•
General Fund (10)				
2350 Legal and Accounting Services	<b>Elementary</b>	<u>Secondary</u>	<b>Federal</b>	Total
300 Purchased Professional and Technical Services				

330 Other Professional Services	704,795.71
Total Purchased Professional and Technical Services	\$704,795.71
Total 2350 Legal and Accounting Services	\$704,795.71

## LEA : 124151902 Coatesville Area SD

Printed 12/23/2020 8:56:42 AM

#### General Fund (10)

Page - 19 of 49

2360 Office of the Superintendent / Executive Director Services	<b>Elementary</b>	<u>Secondary</u>	<b>Federal</b>	<u>Total</u>
100 Personnel Services – Salaries				
100 Personnel Services – Salaries				629,989.08
Total Personnel Services – Salaries				\$629,989.08
200 Personnel Services – Employee Benefits				
210 Group Insurance – Contracted Provider				1,315.88
220 Social Security Contributions				29,568.73
230 PSERS Retirement Contributions				128,356.13
250 Unemployment Compensation				332.83
260 Workers' Compensation				5,695.14
270 Group Insurance – Self-Insurance				59,782.68
291 Other Retirement Plans				56,000.00
292 Health Savings Accounts				4,800.00
Total Personnel Services – Employee Benefits				\$285,851.39
300 Purchased Professional and Technical Services				
330 Other Professional Services			500.00	500.00
390 Other Purchased Professional and Technical Services				192,698.17
Total Purchased Professional and Technical Services			\$500.00	\$193,198.17
600 <u>Supplies</u>				
610 General Supplies				944.58
630 Food				17.75
Total Supplies				\$962.33
800 Other Objects				
810 Dues and Fees				1,985.00
Total Other Objects				\$1,985.00
Total 2360 Office of the Superintendent / Executive Director Services			\$500.00	\$1,111,985.97

#### LEA : 124151902 Coatesville Area SD

Printed 12/23/2020 8:56:42 AM

General Fund (10)

```
Page - 20 of 49
```

2380 Office of the Principal Services	<u>Elementary</u>	<u>Secondary</u>	Federal <u>Total</u>
100 Personnel Services – Salaries			
100 Personnel Services – Salaries	1,459,925.58	1,579,688.39	3,039,613.97
Total Personnel Services – Salaries	\$1,459,925.58	\$1,579,688.39	\$3,039,613.97
200 Personnel Services – Employee Benefits			
210 Group Insurance – Contracted Provider	4,949.34	5,440.11	10,389.45
220 Social Security Contributions	110,179.21	118,784.46	228,963.67
230 PSERS Retirement Contributions	493,684.09	532,175.40	1,025,859.49
250 Unemployment Compensation	1,839.75	1,609.33	3,449.08
260 Workers' Compensation	13,197.57	14,280.41	27,477.98
270 Group Insurance – Self-Insurance	256,273.33	279,576.24	535,849.57
292 Health Savings Accounts	32,528.33	27,615.90	60,144.23
Total Personnel Services – Employee Benefits	\$912,651.62	\$979,481.85	\$1,892,133.47
300 Purchased Professional and Technical Services			
390 Other Purchased Professional and Technical Services	65,027.65	51,112.14	116,139.79
Total Purchased Professional and Technical Services	\$65,027.65	\$51,112.14	\$116,139.79
600 <u>Supplies</u>			
610 General Supplies	1,000.13	1,672.79	2,672.92
630 Food	719.65	1,035.60	1,755.25
640 Books and Periodicals	(8.51)	(17.04)	(25.55)
Total Supplies	\$1,711.27	\$2,691.35	\$4,402.62
800 Other Objects			
810 Dues and Fees	2,877.84	8,568.82	11,446.66
Total Other Objects	\$2,877.84	\$8,568.82	\$11,446.66
Total 2380 Office of the Principal Services	\$2,442,193.96	\$2,621,542.55	\$5,063,736.51

#### LEA : 124151902 Coatesville Area SD

Printed 12/23/2020 8:56:42 AM

Page - 21 of 49

General Fund (10)				
2390 Other Administration Services	Elementary	<u>Secondary</u>	<b>Federal</b>	<u>Total</u>
100 Personnel Services – Salaries				
100 Personnel Services – Salaries				14,000.00
Total Personnel Services – Salaries				\$14,000.00
200 Personnel Services – Employee Benefits				
210 Group Insurance – Contracted Provider				35.25
220 Social Security Contributions				1,045.79
230 PSERS Retirement Contributions 250 Unemployment Compensation				4,800.60 8.00
260 Workers' Compensation				126.56
270 Group Insurance – Self-Insurance				2,167.47
Total Personnel Services – Employee Benefits				\$8,183.67
300 Purchased Professional and Technical Services				
330 Other Professional Services				1,912.50
Total Purchased Professional and Technical Services				\$1,912.50
400 Purchased Property Services				
440 Rentals				1,805.20
Total Purchased Property Services				\$1,805.20
500 Other Purchased Services				
550 Printing and Binding				1,600.00
Total Other Purchased Services				\$1,600.00
600 <u>Supplies</u>				
610 General Supplies				16,237.95
Total Supplies				\$16,237.95
Total 2390 Other Administration Services				\$43,739.32

### **LEA : 124151902 Coatesville Area SD** Printed 12/23/2020 8:56:42 AM

Page - 22 of 49

General Fund (10)				
2400 Support Services – Pupil Health	<b>Elementary</b>	<u>Secondary</u>	<u>Federal</u>	<u>Total</u>
100 Personnel Services – Salaries				
100 Personnel Services – Salaries				504,831.44
Total Personnel Services – Salaries				\$504,831.44
200 Personnel Services – Employee Benefits				
210 Group Insurance – Contracted Provider				1,451.95
220 Social Security Contributions				37,525.19
230 PSERS Retirement Contributions				172,935.14
250 Unemployment Compensation				614.39
260 Workers' Compensation				4,563.91
270 Group Insurance – Self-Insurance				114,379.86
292 Health Savings Accounts				1,800.00
Total Personnel Services – Employee Benefits				\$333,270.44
300 Purchased Professional and Technical Services				
330 Other Professional Services				68,760.55
Total Purchased Professional and Technical Services				\$68,760.55
400 Purchased Property Services				
430 Repairs and Maintenance Services				1,707.50
Total Purchased Property Services				\$1,707.50
600 <u>Supplies</u>				
610 General Supplies				14,113.18
Total Supplies				\$14,113.18
Total 2400 Support Services – Pupil Health				\$922,683.11

#### LEA : 124151902 Coatesville Area SD

Printed 12/23/2020 8:56:42 AM

Page - 23 of 49

General Fund (10)				
2420 Medical Services	<b>Elementary</b>	<u>Secondary</u>	Federal	<u>Total</u>
100         Personnel Services – Salaries           100         Personnel Services – Salaries				504,831.44
Total Personnel Services – Salaries				\$504,831.44
<ul> <li>200 Personnel Services – Employee Benefits</li> <li>210 Group Insurance – Contracted Provider</li> <li>220 Social Security Contributions</li> <li>230 PSERS Retirement Contributions</li> <li>250 Unemployment Compensation</li> <li>260 Workers' Compensation</li> <li>270 Group Insurance – Self-Insurance</li> <li>292 Health Savings Accounts</li> </ul>				1,451.95 37,525.19 172,935.14 614.39 4,563.91 114,379.86 1,800.00
Total Personnel Services – Employee Benefits				\$333,270.44
300 Purchased Professional and Technical Services         330 Other Professional Services         Total Purchased Professional and Technical Services				68,760.55 <b>\$68,760.55</b>
400 <u>Purchased Property Services</u> 430 Repairs and Maintenance Services				1,707.50 <b>\$1,707.50</b>
Total Purchased Property Services         600 Supplies       610 General Supplies				14,113.18
Total Supplies				\$14,113.18
Total 2420 Medical Services				\$922,683.11

#### LEA : 124151902 Coatesville Area SD

Printed 12/23/2020 8:56:42 AM

General Fund (10)

Page - 24 of 49

2500 Support Services – Business	<b>Elementary</b>	Secondary	Federal	<u>Total</u>
100 Personnel Services – Salaries				
100 Personnel Services – Salaries				489,474.78
Total Personnel Services – Salaries				\$489,474.78
200 Personnel Services – Employee Benefits				
210 Group Insurance – Contracted Provider				2,176.57
220 Social Security Contributions				36,255.15
230 PSERS Retirement Contributions				164,628.85
250 Unemployment Compensation				639.95
260 Workers' Compensation				4,424.76
270 Group Insurance – Self-Insurance 292 Health Savings Accounts				93,428.59 12,068.97
Total Personnel Services – Employee Benefits				\$313,622.84
300 Purchased Professional and Technical Services				. ,
330 Other Professional Services				29,000.00
390 Other Purchased Professional and Technical Services				191,544.92
Total Purchased Professional and Technical Services				\$220,544.92
500 Other Purchased Services				
530 Communications				28,957.44
Total Other Purchased Services				\$28,957.44
600 <u>Supplies</u>				
610 General Supplies				7,914.61
650 Supplies & Fees – Technology Related				33,244.00
Total Supplies				\$41,158.61
800 Other Objects				
810 Dues and Fees				34,651.69
Total Other Objects				\$34,651.69
Total 2500 Support Services – Business				\$1,128,410.28

#### LEA : 124151902 Coatesville Area SD

Printed 12/23/2020 8:56:42 AM

Page - 25 of 49

General Fund (10)				
2510 Fiscal Services	<u>Elementary</u>	<u>Secondary</u>	<b>Federal</b>	<u>Total</u>
100         Personnel Services – Salaries           100         Personnel Services – Salaries				489,474.78
Total Personnel Services – Salaries				\$489,474.78
200       Personnel Services – Employee Benefits         210       Group Insurance – Contracted Provider         220       Social Security Contributions         230       PSERS Retirement Contributions         250       Unemployment Compensation         260       Workers' Compensation         270       Group Insurance – Self-Insurance         292       Health Savings Accounts				2,176.57 36,255.15 164,628.85 639.95 4,424.76 93,428.59 12,068.97
Total Personnel Services – Employee Benefits				\$313,622.84
<ul> <li>300 Purchased Professional and Technical Services</li> <li>330 Other Professional Services</li> <li>390 Other Purchased Professional and Technical Services</li> </ul>				29,000.00 191,544.92
Total Purchased Professional and Technical Services				\$220,544.92
500       Other Purchased Services         530       Communications         Total Other Purchased Services				28,957.44 <b>\$28,957.44</b>
<ul> <li>600 <u>Supplies</u></li> <li>610 General Supplies</li> <li>650 Supplies &amp; Fees – Technology Related</li> </ul>				7,914.61 33,244.00
Total Supplies				\$41,158.61
800 <u>Other Objects</u> 810 Dues and Fees				34,651.69
Total Other Objects				\$34,651.69
Total 2510 Fiscal Services				\$1,128,410.28

# LEA : 124151902 Coatesville Area SD

Printed 12/23/2020 8:56:42 AM

General Fund (10)

Page - 26 of 49

2511 Supervision of Fiscal Services - Head of Component	Elementary	<u>Secondary</u>	Federal	Total
100 Personnel Services – Salaries				
100 Personnel Services – Salaries				76,347.24
Total Personnel Services – Salaries				\$76,347.24
200 Personnel Services – Employee Benefits				
210 Group Insurance – Contracted Provider				310.16
220 Social Security Contributions				5,712.64
230 PSERS Retirement Contributions				23,950.07
250 Unemployment Compensation				79.99
260 Workers' Compensation				690.18
270 Group Insurance – Self-Insurance				16,192.72
292 Health Savings Accounts				3,000.00
Total Personnel Services – Employee Benefits				\$49,935.76
300 Purchased Professional and Technical Services				
390 Other Purchased Professional and Technical Services				184,194.92
Total Purchased Professional and Technical Services				\$184,194.92
600 <u>Supplies</u>				
610 General Supplies				1,533.76
650 Supplies & Fees – Technology Related				33,244.00
Total Supplies				\$34,777.76
800 Other Objects				
810 Dues and Fees				26,331.69
Total Other Objects				\$26,331.69
Total 2511 Supervision of Fiscal Services - Head of Component				\$371,587.37

# LEA : 124151902 Coatesville Area SD

General Fund (10)

Page - 27 of 49

2513 Receiving and Disbursing Funds Services	Elementary	<u>Secondary</u>	Federal	Total
100 Personnel Services – Salaries				
100 Personnel Services – Salaries				354,621.91
Total Personnel Services – Salaries				\$354,621.91
200 Personnel Services – Employee Benefits				
210 Group Insurance – Contracted Provider				1,559.49
220 Social Security Contributions				26,340.13
230 PSERS Retirement Contributions				121,001.59
250 Unemployment Compensation				479.98
260 Workers' Compensation				3,205.81
270 Group Insurance – Self-Insurance				57,555.17
292 Health Savings Accounts				7,268.97
Total Personnel Services – Employee Benefits				\$217,411.14
300 Purchased Professional and Technical Services				
330 Other Professional Services				29,000.00
390 Other Purchased Professional and Technical Services				7,350.00
Total Purchased Professional and Technical Services				\$36,350.00
500 Other Purchased Services				
530 Communications				28,957.44
Total Other Purchased Services				\$28,957.44
600 <u>Supplies</u>				
610 General Supplies				5,126.99
Total Supplies				\$5,126.99
800 Other Objects				
810 Dues and Fees				8,320.00
Total Other Objects				\$8,320.00
Total 2513 Receiving and Disbursing Funds Services				\$650,787.48

#### LEA : 124151902 Coatesville Area SD

Printed 12/23/2020 8:56:42 AM

Page - 28 of 49

General Fund (10)				
2514 Payroll Services	<b>Elementary</b>	<u>Secondary</u>	<u>Federal</u>	<u>Total</u>
<b>100</b> <u>Personnel Services – Salaries</u> 100 Personnel Services – Salaries				58,505.63
Total Personnel Services – Salaries				\$58,505.63
200 Personnel Services – Employee Benefits				
210 Group Insurance – Contracted Provider				306.92
220 Social Security Contributions				4,202.38
230 PSERS Retirement Contributions				19,677.19
250 Unemployment Compensation				79.98
260 Workers' Compensation				528.77
270 Group Insurance – Self-Insurance				19,680.70
292 Health Savings Accounts				1,800.00
Total Personnel Services – Employee Benefits				\$46,275.94
600 <u>Supplies</u>				
610 General Supplies				1,253.86
Total Supplies				\$1,253.86
Total 2514 Payroll Services				\$106,035.43

# LEA : 124151902 Coatesville Area SD

Printed 12/23/2020 8:56:42 AM

General Fund (10)

Page - 29 of 49

2600 Operation and Maintenance of Plant Services	<u>EI</u>	lementary	<u>Secondary</u>	<b>Federal</b>	<u>Total</u>
100 Personnel Services – Salaries					
100 Personnel Services – Salaries					1,490,811.50
Total Personnel Services – Salaries					\$1,490,811.50
200       Personnel Services – Employee Benefits         210       Group Insurance – Contracted Provider         220       Social Security Contributions         230       PSERS Retirement Contributions         250       Unemployment Compensation         260       Workers' Compensation         270       Group Insurance – Self-Insurance         292       Health Savings Accounts					4,799.89 109,668.08 506,795.13 2,519.61 13,477.24 497,443.32 3,900.00
Total Personnel Services – Employee Benefits					\$1,138,603.27
<ul> <li>300 Purchased Professional and Technical Services</li> <li>330 Other Professional Services</li> <li>350 Security / Safety Services</li> <li>390 Other Purchased Professional and Technical Services</li> </ul>					(48,862.17) 201,422.79 259,074.07
Total Purchased Professional and Technical Services					\$411,634.69
<ul> <li>400 Purchased Property Services</li> <li>410 Cleaning Services</li> <li>420 Utility Services</li> <li>430 Repairs and Maintenance Services</li> <li>440 Rentals</li> <li>460 Extermination Services</li> </ul>					1,807,284.28 257,631.28 481,657.94 9,631.18 15,787.00
Total Purchased Property Services					\$2,571,991.68
<ul> <li>500 Other Purchased Services</li> <li>522 Automotive Liability Insurance</li> <li>523 General Property and Liability Insurance</li> <li>529 Other Insurance</li> <li>580 Travel</li> </ul>					19,881.00 163,344.00 199,578.00 352.90
Total Other Purchased Services					\$383,155.90
<ul> <li>600 <u>Supplies</u></li> <li>610 General Supplies</li> <li>620 Energy</li> <li>650 Supplies &amp; Fees – Technology Related</li> </ul>	1	118,844.81	139,166.85	10,777.74	268,789.40 1,410,322.39 124,992.85
Total Supplies	\$1	118,844.81	\$139,166.85	\$10,777.74	\$1,804,104.64
700 <u>Property</u> 762 Capitalized Equipment - Replacement					12,449.50
Total Property					\$12,449.50
800 <u>Other Objects</u> 810 Dues and Fees					9,612.77
Total Other Objects					\$9,612.77
Total 2600 Operation and Maintenance of Plant Services	Page 104 \$1	118,844.81	\$139,166.85	\$10,777.74	\$7,822,363.95

# LEA : 124151902 Coatesville Area SD

Printed 12/23/2020 8:56:42 AM

## General Fund (10)

Page - 30 of 49

2610 Supervision of Operation and Maintenance of Plant Services	Elementary	<u>Secondary</u>	Federal	<u>Total</u>
100 <u>Personnel Services – Salaries</u> 100 Personnel Services – Salaries				35,080.00
Total Personnel Services – Salaries				\$35,080.00
<ul> <li>200 Personnel Services – Employee Benefits</li> <li>210 Group Insurance – Contracted Provider</li> <li>220 Social Security Contributions</li> <li>230 PSERS Retirement Contributions</li> <li>250 Unemployment Compensation</li> </ul>				180.24 2,586.22 12,028.82 79.97
260 Workers' Compensation 270 Group Insurance – Self-Insurance 292 Health Savings Accounts				317.19 7,547.02 900.00
Total Personnel Services – Employee Benefits				\$23,639.46
<ul> <li>300 <u>Purchased Professional and Technical Services</u></li> <li>330 Other Professional Services</li> <li>390 Other Purchased Professional and Technical Services</li> </ul>				(48,862.17) 258,315.69
Total Purchased Professional and Technical Services				\$209,453.52
600 <u>Supplies</u> 610 General Supplies	209.36	209.35		418.71
Total Supplies	\$209.36	\$209.35		\$418.71
Total 2610 Supervision of Operation and Maintenance of Plant Services	\$209.36	\$209.35		\$268,591.69

## LEA : 124151902 Coatesville Area SD

Printed 12/23/2020 8:56:42 AM

#### General Fund (10)

Page - 31 of 49

2611 Supervision of Operation and Maintenance of Plant Services – Head of Component	Elementary	Secondary	Federal	Total
100 <u>Personnel Services – Salaries</u>				
100 Personnel Services – Salaries				35,080.00
Total Personnel Services – Salaries				\$35,080.00
200 Personnel Services – Employee Benefits				
210 Group Insurance – Contracted Provider				180.24
220 Social Security Contributions				2,586.22
230 PSERS Retirement Contributions				12,028.82
250 Unemployment Compensation				79.97
260 Workers' Compensation				317.19
270 Group Insurance – Self-Insurance				7,547.02
292 Health Savings Accounts				900.00
Total Personnel Services – Employee Benefits				\$23,639.46
300 Purchased Professional and Technical Services				
330 Other Professional Services				(48,862.17)
390 Other Purchased Professional and Technical Services				258,315.69
Total Purchased Professional and Technical Services				\$209,453.52
600 <u>Supplies</u>				
610 General Supplies	209.36	209.35		418.71
Total Supplies	\$209.36	\$209.35		\$418.71
Total 2611 Supervision of Operation and Maintenance of Plant Services – Head of Component	\$209.36	\$209.35		\$268,591.69

## LEA : 124151902 Coatesville Area SD

Printed 12/23/2020 8:56:42 AM

General Fund (10)

Page - 32 of 49

2620 Operation of Buildings Services	Elementary	<u>Secondary</u>	<b>Federal</b>	<u>Total</u>
100 <u>Personnel Services – Salaries</u>				
100 Personnel Services – Salaries				1,269,448.93
Total Personnel Services – Salaries				\$1,269,448.93
200       Personnel Services – Employee Benefits         210       Group Insurance – Contracted Provider         220       Social Security Contributions         230       PSERS Retirement Contributions         250       Unemployment Compensation         260       Workers' Compensation         270       Group Insurance – Self-Insurance         Total Personnel Services – Employee Benefits				3,900.28 93,257.59 430,912.38 2,181.60 11,475.93 424,236.04 <b>\$965,963.82</b>
				\$905,905.62
300 <u>Purchased Professional and Technical Services</u> 390 Other Purchased Professional and Technical Services				(284.28)
Total Purchased Professional and Technical Services				(\$284.28)
400 Purchased Property Services				()
<ul> <li>410 Cleaning Services</li> <li>420 Utility Services</li> <li>430 Repairs and Maintenance Services</li> <li>440 Rentals</li> <li>460 Extermination Services</li> </ul>				1,604,772.78 257,631.28 482,496.36 9,631.18 15,787.00
Total Purchased Property Services				\$2,370,318.60
<ul> <li>500 <u>Other Purchased Services</u></li> <li>522 Automotive Liability Insurance</li> <li>523 General Property and Liability Insurance</li> <li>529 Other Insurance</li> <li>580 Travel</li> </ul>				19,881.00 163,344.00 199,578.00 352.90
Total Other Purchased Services				\$383,155.90
600 <u>Supplies</u> 610 General Supplies 620 Energy	117,814.65	138,136.71	10,777.74	266,729.10 1,410,322.39
Total Supplies	\$117,814.65	\$138,136.71	\$10,777.74	\$1,677,051.49
700 <u>Property</u> 762 Capitalized Equipment - Replacement				12,449.50
Total Property				\$12,449.50
800 <u>Other Objects</u> 810 Dues and Fees				9,612.77
Total Other Objects				\$9,612.77
Total 2620 Operation of Buildings Services	\$117,814.65	\$138,136.71	\$10,777.74	\$6,687,716.73

## LEA : 124151902 Coatesville Area SD

Printed 12/23/2020 8:56:42 AM

Page - 33 of 49

General Fund (10)				
2630 Care and Upkeep of Grounds Services	<b>Elementary</b>	<u>Secondary</u>	<b>Federal</b>	<u>Total</u>
100         Personnel Services – Salaries           100         Personnel Services – Salaries				94,878.38
Total Personnel Services – Salaries				\$94,878.38
200 Personnel Services – Employee Benefits				
210 Group Insurance – Contracted Provider				309.36
220 Social Security Contributions				6,894.05
230 PSERS Retirement Contributions				32,511.42
250 Unemployment Compensation				160.04
260 Workers' Compensation				857.73
270 Group Insurance – Self-Insurance				40,426.69
Total Personnel Services – Employee Benefits				\$81,159.29
400 Purchased Property Services				
410 Cleaning Services				202,511.50
Total Purchased Property Services				\$202,511.50
Total 2630 Care and Upkeep of Grounds Services				\$378,549.17

#### LEA : 124151902 Coatesville Area SD Printed 12/23/2020 8:56:42 AM

Page - 34 of 49

Printed 12/23/2020 8:56:42 AM				Page - 34 of 49
General Fund (10)				
2650 Vehicle Operation and Maintenance Services (Other Than Student Transportation Vehicles)	Elementary	<u>Secondary</u>	Federal	<u>Total</u>
400 Purchased Property Services				
430 Repairs and Maintenance Services				(838.42)
Total Purchased Property Services				(\$838.42)
Total 2650 Vehicle Operation and Maintenance Services (Other Than Student Transportation Vehicles)				(\$838.42)

# LEA : 124151902 Coatesville Area SD

Printed 12/23/2020 8:56:42 AM

Page - 35 of 49

General Fund (10)				
2660 Safety and Security Services	<b>Elementary</b>	<u>Secondary</u>	<b>Federal</b>	<u>Total</u>
100 <u>Personnel Services – Salaries</u> 100 Personnel Services – Salaries				91,404.19
Total Personnel Services – Salaries				\$91,404.19
<ul> <li>200 Personnel Services – Employee Benefits</li> <li>210 Group Insurance – Contracted Provider</li> <li>220 Social Security Contributions</li> <li>230 PSERS Retirement Contributions</li> <li>250 Unemployment Compensation</li> <li>260 Workers' Compensation</li> <li>270 Group Insurance – Self-Insurance</li> <li>292 Health Savings Accounts</li> </ul>				410.01 6,930.22 31,342.51 98.00 826.39 25,233.57 3,000.00
Total Personnel Services – Employee Benefits				\$67,840.70
<ul> <li>300 <u>Purchased Professional and Technical Services</u></li> <li>350 Security / Safety Services</li> <li>390 Other Purchased Professional and Technical Services</li> </ul>				201,422.79 1,042.66
Total Purchased Professional and Technical Services				\$202,465.45
<ul> <li>600 <u>Supplies</u></li> <li>610 General Supplies</li> <li>650 Supplies &amp; Fees – Technology Related</li> </ul>	820.80	820.79		1,641.59 124,992.85
Total Supplies	\$820.80	\$820.79		\$126,634.44
Total 2660 Safety and Security Services	\$820.80	\$820.79		\$488,344.78

# LEA : 124151902 Coatesville Area SD

Printed 12/23/2020 8:56:42 AM

General Fund (10)

Page - 36 of 49

2700 Student Transportation Services	Elementary	Secondary	Federal	Total
100 Personnel Services – Salaries				
100 Personnel Services – Salaries				115,293.40
Total Personnel Services – Salaries				\$115,293.40
200 Personnel Services – Employee Benefits				
210 Group Insurance – Contracted Provider				420.31
220 Social Security Contributions				8,653.35
230 PSERS Retirement Contributions				38,858.52
250 Unemployment Compensation				239.97
260 Workers' Compensation				1,048.56
270 Group Insurance – Self-Insurance				24,918.88
292 Health Savings Accounts				3,999.92
Total Personnel Services – Employee Benefits				\$78,139.51
300 Purchased Professional and Technical Services				
330 Other Professional Services				5,000.00
390 Other Purchased Professional and Technical Services				13,156.29
Total Purchased Professional and Technical Services				\$18,156.29
500 Other Purchased Services				
513 Contracted Carriers			40,245.12	10,028,567.95
516 Student Transportation Services From the IU				55,545.26
519 Student Transportation Services From Other Sources				3,986.31
530 Communications				3,977.68
580 Travel				31.78
Total Other Purchased Services			\$40,245.12	\$10,092,108.98
600 <u>Supplies</u>				
610 General Supplies				6,918.49
Total Supplies				\$6,918.49
800 Other Objects				
810 Dues and Fees				230.00
Total Other Objects				\$230.00
Total 2700 Student Transportation Services			\$40,245.12	\$10,310,846.67

# **LEA : 124151902 Coatesville Area SD** Printed 12/23/2020 8:56:42 AM

General Fund (10)

Page - 37 of 49

2710 Supervision of Student Transportation Services	Elementary	Secondary	Federal	Total
100 <u>Personnel Services – Salaries</u> 100 Personnel Services – Salaries				115,293.40
Total Personnel Services – Salaries				\$115,293.40
200Personnel Services – Employee Benefits210Group Insurance – Contracted Provider220Social Security Contributions230PSERS Retirement Contributions250Unemployment Compensation260Workers' Compensation270Group Insurance – Self-Insurance292Health Savings Accounts				420.31 8,653.35 38,858.52 239.97 1,048.56 24,918.88 3,999.92
Total Personnel Services – Employee Benefits				\$78,139.51
300 Purchased Professional and Technical Services           390 Other Purchased Professional and Technical Services           Total Purchased Professional and Technical Services				13,156.29 <b>\$13,156.29</b>
500       Other Purchased Services         530       Communications         580       Travel				3,977.68 31.78
Total Other Purchased Services				\$4,009.46
600 <u>Supplies</u> 610 General Supplies Total Supplies				6,918.49 <b>\$6,918.49</b>
800 <u>Other Objects</u> 810 Dues and Fees				230.00
Total Other Objects				\$230.00
Total 2710 Supervision of Student Transportation Services				\$217,747.15

# LEA : 124151902 Coatesville Area SD

Printed 12/23/2020 8:56:42 AM

## General Fund (10)

Page - 38 of 49

2711 Supervision of Student Transportation Services – Head of Component	Elementary	<u>Secondary</u>	Federal	<u>Total</u>
100 <u>Personnel Services – Salaries</u>				
100 Personnel Services – Salaries				115,293.40
Total Personnel Services – Salaries				\$115,293.40
200       Personnel Services – Employee Benefits         210       Group Insurance – Contracted Provider         220       Social Security Contributions         230       PSERS Retirement Contributions         250       Unemployment Compensation         260       Workers' Compensation				420.31 8,653.35 38,858.52 239.97 1,048.56
270 Group Insurance – Self-Insurance 292 Health Savings Accounts				24,918.88 3,999.92
Total Personnel Services – Employee Benefits				\$78,139.51
<b>300</b> Purchased Professional and Technical Services 390 Other Purchased Professional and Technical Services				13,156.29
Total Purchased Professional and Technical Services				\$13,156.29
500 <u>Other Purchased Services</u> 530 Communications 580 Travel				3,977.68 31.78
Total Other Purchased Services				\$4,009.46
600 <u>Supplies</u> 610 General Supplies				6,918.49
Total Supplies				\$6,918.49
800 <u>Other Objects</u> 810 Dues and Fees				230.00
Total Other Objects				\$230.00
Total 2711 Supervision of Student Transportation Services – Head of Component				\$217,747.15

# **LEA : 124151902 Coatesville Area SD** Printed 12/23/2020 8:56:42 AM

Page - 39 of 49

General Fund (10)				
2720 Vehicle Operation Services	<u>Elementary</u>	<u>Secondary</u>	Federal	<u>Total</u>
300 Purchased Professional and Technical Services				
330 Other Professional Services				5,000.00
Total Purchased Professional and Technical Services				\$5,000.00
500 Other Purchased Services				
513 Contracted Carriers			40,245.12	8,829,969.23
516 Student Transportation Services From the IU				55,545.26
519 Student Transportation Services From Other Sources				3,986.31
Total Other Purchased Services			\$40,245.12	\$8,889,500.80
Total 2720 Vehicle Operation Services			\$40,245.12	\$8,894,500.80

LEA : 124151902 Coatesville Area SD				
Printed 12/23/2020 8:56:42 AM				Page - 40 of 49
General Fund (10)				
2750 Nonpublic Transportation	<b>Elementary</b>	<u>Secondary</u>	<b>Federal</b>	<u>Total</u>
500 Other Purchased Services				
513 Contracted Carriers				1,198,598.72
Total Other Purchased Services				\$1,198,598.72
Total 2750 Nonpublic Transportation				\$1,198,598.72

Printed 12/23/2020 8:56:42 AM

Page - 41 of 49

General Fund (10)				
2800 Support Services – Central	<u>Elementary</u>	<u>Secondary</u>	<u>Federal</u>	<u>Total</u>
100 Personnel Services – Salaries				
100 Personnel Services – Salaries				409,275.70
Total Personnel Services – Salaries				\$409,275.70
200       Personnel Services – Employee Benefits         210       Group Insurance – Contracted Provider         220       Social Security Contributions         230       PSERS Retirement Contributions         240       Tuition Reimbursement         250       Unemployment Compensation         260       Workers' Compensation         270       Group Insurance – Self-Insurance         292       Health Savings Accounts				1,510.53 30,072.85 135,426.12 25,202.40 400.01 3,699.98 72,771.35 12,000.00 <b>\$281,083.24</b>
300 Purchased Professional and Technical Services				φ201,003.24
<ul> <li>300 <u>Full fased Frofessional and Fechnical Services</u></li> <li>330 Other Professional Services</li> <li>340 Technical Services</li> <li>360 Employee Training and Development Services</li> <li>390 Other Purchased Professional and Technical Services</li> </ul>			150.00	55,856.42 636,925.01 1,628.68 11,233.48
Total Purchased Professional and Technical Services			\$150.00	\$705,643.59
<ul> <li>400 <u>Purchased Property Services</u></li> <li>430 Repairs and Maintenance Services</li> <li>440 Rentals</li> </ul>				5,652.38 1,063,565.31
Total Purchased Property Services				\$1,069,217.69
500       Other Purchased Services         530       Communications         580       Travel			1,786.34	97,799.63 2,605.41
Total Other Purchased Services			\$1,786.34	\$100,405.04
600       Supplies         610       General Supplies         630       Food         640       Books and Periodicals         650       Supplies & Fees – Technology Related				12,205.39 114.06 19.99 416,432.23
Total Supplies				\$428,771.67
700 Property				
752 Capital Equipment – Original and Additional Total Property				16,976.38 <b>\$16,976.38</b>
800 <u>Other Objects</u>				φ10,970.30
810 Dues and Fees				3,028.00
Total Other Objects				\$3,028.00
Total 2800 Support Services – Central			\$1,936.34	\$3,014,401.31

# LEA : 124151902 Coatesville Area SD

Printed 12/23/2020 8:56:42 AM

Page - 42 of 49

General Fund (10)				
2830 Staff Services	Elementary	<u>Secondary</u>	<b>Federal</b>	<u>Total</u>
100 <u>Personnel Services – Salaries</u> 100 Personnel Services – Salaries				409,275.70
Total Personnel Services – Salaries				\$409,275.70
<ul> <li>200 Personnel Services – Employee Benefits</li> <li>210 Group Insurance – Contracted Provider</li> <li>220 Social Security Contributions</li> <li>230 PSERS Retirement Contributions</li> <li>240 Tuition Reimbursement</li> <li>250 Unemployment Compensation</li> <li>260 Workers' Compensation</li> <li>270 Group Insurance – Self-Insurance</li> <li>202 Health Servings Accounts</li> </ul>				1,510.53 30,072.85 135,426.12 25,202.40 400.01 3,699.98 72,771.35
292 Health Savings Accounts Total Personnel Services – Employee Benefits				12,000.00 <b>\$281,083.24</b>
<ul> <li>300 Purchased Professional and Technical Services</li> <li>330 Other Professional Services</li> <li>360 Employee Training and Development Services</li> <li>390 Other Purchased Professional and Technical Services</li> </ul>			150.00	55,856.42 1,628.68 7,090.55
Total Purchased Professional and Technical Services			\$150.00	\$64,575.65
500 Other Purchased Services         580 Travel         Total Other Purchased Services			1,786.34 <b>\$1,786.34</b>	2,605.41 <b>\$2,605.41</b>
600       Supplies         610       General Supplies         630       Food         640       Books and Periodicals				344.00 114.06 19.99
Total Supplies				\$478.05
800 <u>Other Objects</u> 810 Dues and Fees				2,978.00
Total Other Objects				\$2,978.00
Total 2830 Staff Services			\$1,936.34	\$760,996.05

# LEA : 124151902 Coatesville Area SD

Printed 12/23/2020 8:56:42 AM

Page - 43 of 49

General Fund (10)				
2832 Recruitment and Placement Services	<b>Elementary</b>	<u>Secondary</u>	<b>Federal</b>	<u>Total</u>
<ul> <li>300 <u>Purchased Professional and Technical Services</u></li> <li>330 Other Professional Services</li> <li>390 Other Purchased Professional and Technical Services</li> </ul>				55,856.42 7,090.55
Total Purchased Professional and Technical Services				\$62,946.97
500 <u>Other Purchased Services</u> 580 Travel Total Other Purchased Services				610.39 <b>\$610.39</b>
600 <u>Supplies</u>				•••••••
610 General Supplies 630 Food 640 Books and Periodicals				344.00 114.06 19.99
Total Supplies				\$478.05
800 <u>Other Objects</u> 810 Dues and Fees				2,978.00
Total Other Objects				\$2,978.00
Total 2832 Recruitment and Placement Services				\$67,013.41

#### LEA : 124151902 Coatesville Area SD

Printed 12/23/2020 8:56:42 AM

Page - 44 of 49

General Fund (10)				
2833 Staff Accounting Services	Elementary	<u>Secondary</u>	<b>Federal</b>	<u>Total</u>
100 Personnel Services – Salaries				
100 Personnel Services – Salaries				409,275.70
Total Personnel Services – Salaries				\$409,275.70
200 Personnel Services – Employee Benefits				
210 Group Insurance – Contracted Provider				1,510.53
220 Social Security Contributions				30,072.85
230 PSERS Retirement Contributions				135,426.12
250 Unemployment Compensation				400.01
260 Workers' Compensation				3,699.98
270 Group Insurance – Self-Insurance				72,771.35
292 Health Savings Accounts				12,000.00
Total Personnel Services – Employee Benefits				\$255,880.84
Total 2833 Staff Accounting Services				\$665,156.54

# **LEA : 124151902 Coatesville Area SD** Printed 12/23/2020 8:56:42 AM

Page - 45 of 49

General Fund (10)				
2834 Staff Development Services – Non-Instructional, Certified Staff Only	<b>Elementary</b>	<u>Secondary</u>	Federal	<u>Total</u>
200 Personnel Services – Employee Benefits				
240 Tuition Reimbursement				25,202.40
Total Personnel Services – Employee Benefits				\$25,202.40
300 Purchased Professional and Technical Services				
360 Employee Training and Development Services				850.00
Total Purchased Professional and Technical Services				\$850.00
Total 2834 Staff Development Services – Non-Instructional, Certified Staff Only				\$26,052.40

# **LEA : 124151902 Coatesville Area SD** Printed 12/23/2020 8:56:42 AM

Page - 46 of 49

General Fund (10)				
2836 Staff Development Services – Non-Instructional, Non-Certified Staff Only	<b>Elementary</b>	<u>Secondary</u>	<b>Federal</b>	<u>Total</u>
300 Purchased Professional and Technical Services				
360 Employee Training and Development Services			150.00	778.68
Total Purchased Professional and Technical Services			\$150.00	\$778.68
500 Other Purchased Services				
580 Travel			1,786.34	1,995.02
Total Other Purchased Services			\$1,786.34	\$1,995.02
Total 2836 Staff Development Services – Non-Instructional, Non-Certified Staff Only			\$1,936.34	\$2,773.70

# LEA : 124151902 Coatesville Area SD

Printed 12/23/2020 8:56:42 AM

Page - 47 of 49

General Fund (10)				
2840 Data Processing Services	Elementary	<u>Secondary</u>	Federal	<u>Total</u>
<ul> <li>300 <u>Purchased Professional and Technical Services</u></li> <li>340 Technical Services</li> <li>390 Other Purchased Professional and Technical Services</li> </ul>				636,925.01 4,142.93
Total Purchased Professional and Technical Services				\$641,067.94
<ul> <li>400 <u>Purchased Property Services</u></li> <li>430 Repairs and Maintenance Services</li> <li>440 Rentals</li> </ul>				5,652.38 1,063,565.31
Total Purchased Property Services				\$1,069,217.69
500 <u>Other Purchased Services</u> 530 Communications				97,799.63
Total Other Purchased Services				\$97,799.63
600 <u>Supplies</u> 610 General Supplies 650 Supplies & Fees – Technology Related Total Supplies				11,861.39 416,432.23 <b>\$428,293.62</b>
700 Property				•
752 Capital Equipment – Original and Additional				16,976.38
Total Property				\$16,976.38
800 <u>Other Objects</u> 810 Dues and Fees				50.00
Total Other Objects				\$50.00
Total 2840 Data Processing Services				\$2,253,405.26

# **LEA : 124151902 Coatesville Area SD** Printed 12/23/2020 8:56:42 AM

Page - 48 of 49

General Fund (10)				
2900 Other Support Services	Elementary	<u>Secondary</u>	<b>Federal</b>	<u>Total</u>
300 Purchased Professional and Technical Services				
330 Other Professional Services			75,062.26	75,062.26
Total Purchased Professional and Technical Services			\$75,062.26	\$75,062.26
500 Other Purchased Services				
595 IU Payments By Withholding				48,512.15
Total Other Purchased Services				\$48,512.15
Total 2900 Other Support Services			\$75,062.26	\$123,574.41

LEA : 124151902 Coatesville Area SD

Page - 49 of 49

General Fund (10)				
2910 Support Services Not Listed Elsewhere In the 2000 Series	Elementary	<u>Secondary</u>	<u>Federal</u>	<u>Total</u>
300 Purchased Professional and Technical Services				
330 Other Professional Services			75,062.26	75,062.26
Total Purchased Professional and Technical Services			\$75,062.26	\$75,062.26
500 Other Purchased Services				
595 IU Payments By Withholding				48,512.15
Total Other Purchased Services				\$48,512.15
Total 2910 Support Services Not Listed Elsewhere In the 2000 Series			\$75,062.26	\$123,574.41

LEA : 124151902 Coatesville Area SD	
Printed 12/23/2020 8:56:57 AM	Page - 1 of 3
General Fund (10)	
3000 Operation of Non-Instructional Services	Total
100 Personnel Services – Salaries	
100 Personnel Services – Salaries	480,973.75
Total Personnel Services – Salaries	\$480,973.75
200 <u>Personnel Services – Employee Benefits</u>	
210 Group Insurance – Contracted Provider	308.32
220 Social Security Contributions 230 PSERS Retirement Contributions	36,379.79 147,054.55
250 Unemployment Compensation	1,881.44
260 Workers' Compensation	4,333.26
270 Group Insurance – Self-Insurance	25,289.05
292 Health Savings Accounts	1,800.00
Total Personnel Services – Employee Benefits	\$217,046.41
300 Purchased Professional and Technical Services	
330 Other Professional Services	89,327.20
390 Other Purchased Professional and Technical Services	33,942.60
Total Purchased Professional and Technical Services	\$123,269.80
400 Purchased Property Services	
430 Repairs and Maintenance Services	8,708.91
Total Purchased Property Services	\$8,708.91
500 Other Purchased Services	
510 Student Transportation Services	89,753.71
580 Travel	52.46
Total Other Purchased Services	\$89,806.17
600 <u>Supplies</u>	51,481.25
610 General Supplies 640 Books and Periodicals	8,643.13
Total Supplies	\$60,124.38
800 Other Objects	\$00,124.00
810 Dues and Fees	30,831.37
Total Other Objects	\$30,831.37
Total 3000 Operation of Non-Instructional Services	\$1,010,760.79
	ψ1,010,700.75

# LEA : 124151902 Coatesville Area SD

Printed 12/23/2020 8:56:57 AM

Page - 2 of 3

General Fund (10)				
3200 Student Activities	<b>Elementary</b>	<u>Secondary</u>	Federal	<u>Total</u>
100 Personnel Services – Salaries				
100 Personnel Services – Salaries				480,016.75
Total Personnel Services – Salaries				\$480,016.75
200 Personnel Services – Employee Benefits				
210 Group Insurance – Contracted Provider				308.32
220 Social Security Contributions				36,308.62
230 PSERS Retirement Contributions				146,726.38
250 Unemployment Compensation 260 Workers' Compensation				1,881.17 4,324.61
270 Group Insurance – Self-Insurance				25,289.05
292 Health Savings Accounts				1,800.00
Total Personnel Services – Employee Benefits				\$216,638.15
300 Purchased Professional and Technical Services				
330 Other Professional Services				89,327.20
390 Other Purchased Professional and Technical Services				33,942.60
Total Purchased Professional and Technical Services				\$123,269.80
400 Purchased Property Services				
430 Repairs and Maintenance Services				8,708.91
Total Purchased Property Services				\$8,708.91
500 Other Purchased Services				
510 Student Transportation Services				89,753.71
580 Travel				52.46
Total Other Purchased Services				\$89,806.17
600 <u>Supplies</u>				
610 General Supplies				50,998.85
Total Supplies				\$50,998.85
800 <u>Other Objects</u>				
810 Dues and Fees				30,831.37
Total Other Objects				\$30,831.37
Total 3200 Student Activities				\$1,000,270.00

# LEA : 124151902 Coatesville Area SD

Printed 12/23/2020 8:56:57 AM

Page - 3 of 3

General Fund (10)				
3300 Community Services	<b>Elementary</b>	<u>Secondary</u>	<b>Federal</b>	<u>Total</u>
100 Personnel Services – Salaries				
100 Personnel Services – Salaries			957.00	957.00
Total Personnel Services – Salaries			\$957.00	\$957.00
200 Personnel Services – Employee Benefits				
220 Social Security Contributions			71.17	71.17
230 PSERS Retirement Contributions			328.17	328.17
250 Unemployment Compensation			0.27	0.27
260 Workers' Compensation			8.65	8.65
Total Personnel Services – Employee Benefits			\$408.26	\$408.26
600 <u>Supplies</u>				
610 General Supplies			482.40	482.40
640 Books and Periodicals			8,643.13	8,643.13
Total Supplies			\$9,125.53	\$9,125.53
Total 3300 Community Services			\$10,490.79	\$10,490.79

# LEA : 124151902 Coatesville Area SD

Printed 12/23/2020 8:57:14 AM	Page - 1 of 4
General Fund (10)	
5000 Other Expenditures and Financing Uses	Total
800 Other Objects	
830 Interest	6,694,215.97
880 Refunds of Prior Years' Receipts	1,270.05
Total Other Objects	\$6,695,486.02
900 Other Uses of Funds	
910 Redemption of Principal	3,140,000.00
920 Authority Obligations	5,000.00
Total Other Uses of Funds	\$3,145,000.00
Total 5000 Other Expenditures and Financing Uses	\$9,840,486.02

# LEA : 124151902 Coatesville Area SD

Printed 12/23/2020 8:57:14 AM

# Page - 2 of 4

Detail of Governmental Fund Expenditures and Other Financing Uses - (EXP)

General Fund (10)				
5100 Debt Service / Other Expenditures and Financing Uses	<b>Elementary</b>	<u>Secondary</u>	Federal	<u>Total</u>
800 Other Objects				
830 Interest				6,694,215.97
880 Refunds of Prior Years' Receipts				1,270.05
Total Other Objects				\$6,695,486.02
900 Other Uses of Funds				
910 Redemption of Principal				3,140,000.00
920 Authority Obligations				5,000.00
Total Other Uses of Funds				\$3,145,000.00
Total 5100 Debt Service / Other Expenditures and Financing Uses				\$9,840,486.02

#### LEA : 124151902 Coatesville Area SD

Printed 12/23/2020 8:57:14 AM

General Fund (10)				
5110 Debt Service	<u>Elementary</u>	<u>Secondary</u>	Federal	<u>Total</u>
800 <u>Other Objects</u> 830 Interest				6,694,215.97
Total Other Objects				\$6,694,215.97
<ul> <li>900 Other Uses of Funds</li> <li>910 Redemption of Principal</li> <li>920 Authority Obligations</li> </ul>				3,140,000.00 5,000.00
Total Other Uses of Funds				\$3,145,000.00
Total 5110 Debt Service				\$9,839,215.97

2019-2020 PDE-2057 Annual Financial Report - 06/30/2020 Fiscal Year End	Detail of Gov	vernmental Fund Expenditu	res and Other Finan	cing Uses - (EXP)
LEA : 124151902 Coatesville Area SD				
Printed 12/23/2020 8:57:14 AM				Page - 4 of 4
General Fund (10)				
5130 Refund of Prior Year Revenues / Receipts	<b>Elementary</b>	<u>Secondary</u>	<u>Federal</u>	<u>Total</u>
800 Other Objects				
880 Refunds of Prior Years' Receipts				1,270.05
Total Other Objects				\$1,270.05
Total 5130 Refund of Prior Year Revenues / Receipts				\$1,270.05

#### LEA : 124151902 Coatesville Area SD

Printed 12/23/2020 8:56:48 AM	Page - 1 of 3
Capital Reserve Fund - § 1431 (32)	
2000 Support Services	<u>Total</u>
600 <u>Supplies</u>	
650 Supplies & Fees – Technology Related	18,000.00
Total Supplies	\$18,000.00
Total 2000 Support Services	\$18,000.00

LEA : 124151902         Coatesville Area SD           Printed 12/23/2020 8:56:48 AM         Page -	2 of 3
Capital Reserve Fund - § 1431 (32)	
2800 Support Services – Central <u>Elementary</u> <u>Secondary</u> <u>Federal</u>	Total
600 <u>Supplies</u>	
650 Supplies & Fees – Technology Related 18,0	00.00
Total Supplies \$18,0	00.00
Total 2800 Support Services – Central \$18,0	00.00

LEA : 124151902Coatesville Area SDPrinted 12/23/2020 8:56:48 AM				Page - 3 of 3
Capital Reserve Fund - § 1431 (32)				
2840 Data Processing Services	<u>Elementary</u>	<u>Secondary</u>	<u>Federal</u>	<u>Total</u>
600 <u>Supplies</u>				
650 Supplies & Fees – Technology Related				18,000.00
Total Supplies				\$18,000.00
Total 2840 Data Processing Services				\$18,000.00

### LEA : 124151902 Coatesville Area SD

Printed 12/23/2020 8:56:51 AM	Page - 1 of 8
Other Capital Projects Fund (39)	
2000 Support Services	Total
<ul> <li>700 Property</li> <li>752 Capital Equipment – Original and Additional</li> <li>756 Capitalized Technology Equipment – Original</li> </ul>	46,821.00 66,338.42
Total Property	\$113,159.42
800 <u>Other Objects</u> 810 Dues and Fees	545,230.00
Total Other Objects	\$545,230.00
Total 2000 Support Services	\$658,389.42

LEA : 124151902 Coatesville Area SD				
Printed 12/23/2020 8:56:51 AM				Page - 2 of 8
Other Capital Projects Fund (39)				
2300 Support Services – Administration	<b>Elementary</b>	<u>Secondary</u>	Federal	<u>Total</u>
800 Other Objects				
810 Dues and Fees				545,230.00
Total Other Objects				\$545,230.00
Total 2300 Support Services – Administration				\$545,230.00

LEA : 124151902 Coatesville Area SD Printed 12/23/2020 8:56:51 AM				Page - 3 of 8
Other Capital Projects Fund (39)				
2390 Other Administration Services	<b>Elementary</b>	<u>Secondary</u>	Federal	<u>Total</u>
800 Other Objects				
810 Dues and Fees				545,230.00
Total Other Objects				\$545,230.00
Total 2390 Other Administration Services				\$545,230.00

2019-2020 PDE-2057 Annual Financial Report - 06/30/2020 Fiscal Year End	Detail of Governmental Fund Expenditures and Other Financing Uses - (EXP)			
LEA : 124151902 Coatesville Area SD				
Printed 12/23/2020 8:56:51 AM				Page - 4 of 8
Other Capital Projects Fund (39)				
2600 Operation and Maintenance of Plant Services	Elementary	Secondary	<b>Federal</b>	Total
700 Property				
752 Capital Equipment – Original and Additional				46,821.00
Total Property				\$46,821.00
Total 2600 Operation and Maintenance of Plant Services				\$46,821.00

LEA : 124151902 Coatesville Area SD Printed 12/23/2020 8:56:51 AM

Page - 5 of 8

Other Capital Projects Fund (39)				
2650 Vehicle Operation and Maintenance Services (Other Than Student Transportation Vehicles)	<b>Elementary</b>	<u>Secondary</u>	Federal	<u>Total</u>
700 Property				
752 Capital Equipment – Original and Additional				46,821.00
Total Property				\$46,821.00
Total 2650 Vehicle Operation and Maintenance Services (Other Than Student Transportation Vehicles)				\$46,821.00

LEA : 124151902 Coatesville Area SD				
Printed 12/23/2020 8:56:51 AM				Page - 6 of 8
Other Capital Projects Fund (39)				
2800 Support Services – Central	Elementary	Secondary	Federal	<u>Total</u>
700 Property				
756 Capitalized Technology Equipment – Original				66,338.42
Total Property				\$66,338.42
Total 2800 Support Services – Central				\$66,338.42

LEA : 124151902 Coatesville Area SD				
Printed 12/23/2020 8:56:51 AM				Page - 7 of 8
Other Capital Projects Fund (39)				
2820 Information Services	<b>Elementary</b>	Secondary	Federal	<u>Total</u>
700 Property				
756 Capitalized Technology Equipment – Original				66,338.42
Total Property				\$66,338.42
Total 2820 Information Services				\$66,338.42

LEA : 124151902 Coatesville Area SD				
Printed 12/23/2020 8:56:51 AM				Page - 8 of 8
Other Capital Projects Fund (39)				
2829 Other Information Services	Elementary	Secondary	Federal	<u>Total</u>
700 Property				
756 Capitalized Technology Equipment – Original				66,338.42
Total Property				\$66,338.42
Total 2829 Other Information Services				\$66,338.42

# LEA : 124151902 Coatesville Area SD

Printed 12/23/2020 8:57:06 AM	Page - 1 of 2
Other Capital Projects Fund (39)	
4000 Facilities Acquisition, Construction and Improvement Services	Total
300 Purchased Professional and Technical Services	
330 Other Professional Services	958,444.30
Total Purchased Professional and Technical Services	\$958,444.30
400 Purchased Property Services	
430 Repairs and Maintenance Services	47,225.00
450 Construction Services	1,345,944.93
Total Purchased Property Services	\$1,393,169.93
Total 4000 Facilities Acquisition, Construction and Improvement Services	\$2,351,614.23

# LEA : 124151902 Coatesville Area SD Printed 12/23/2020 8:57:06 AM

Page - 2 of 2

Other Capital Projects Fund (39)				
4600 Existing Building Improvement Services	<b>Elementary</b>	<u>Secondary</u>	<b>Federal</b>	<u>Total</u>
<b>300</b> <u>Purchased Professional and Technical Services</u> 330 Other Professional Services				958,444.30
Total Purchased Professional and Technical Services				\$958,444.30
<ul> <li>400 <u>Purchased Property Services</u></li> <li>430 Repairs and Maintenance Services</li> <li>450 Construction Services</li> </ul>				47,225.00 1,345,944.93
Total Purchased Property Services				\$1,393,169.93
Total 4600 Existing Building Improvement Services				\$2,351,614.23

LEA : 124151902 Coatesville Area SD	
Printed 12/23/2020 8:57:17 AM	Page - 1 of 4
Other Capital Projects Fund (39)	
5000 Other Expenditures and Financing Uses	<u>Total</u>
800 Other Objects	
830 Interest	535,771.00
Total Other Objects	\$535,771.00
900 Other Uses of Funds	
910 Redemption of Principal	27,905,000.00
Total Other Uses of Funds	\$27,905,000.00
Total 5000 Other Expenditures and Financing Uses	\$28,440,771.00

LEA : 124151902 Coatesville Area SD

Printed 12/23/2020 8:57:17 AM				Page - 2 of 4
Other Capital Projects Fund (39)				
5100 Debt Service / Other Expenditures and Financing Uses	Elementary	<u>Secondary</u>	<b>Federal</b>	<u>Total</u>
800 Other Objects				
830 Interest				535,771.00
Total Other Objects				\$535,771.00
900 Other Uses of Funds				
910 Redemption of Principal				27,905,000.00
Total Other Uses of Funds				\$27,905,000.00
Total 5100 Debt Service / Other Expenditures and Financing Uses				\$28,440,771.00

LEA : 124151902 Coatesville Area SD Printed 12/23/2020 8:57:17 AM				Page - 3 of 4
Other Capital Projects Fund (39)				
5110 Debt Service	<b>Elementary</b>	<u>Secondary</u>	<b>Federal</b>	<u>Total</u>
800 Other Objects				
830 Interest				4,804.00
Total Other Objects				\$4,804.00
Total 5110 Debt Service				\$4,804.00

LEA : 124151902 Coatesville Area SD Printed 12/23/2020 8:57:17 AM

Other Capital Projects Fund (39)				
5120 Debt Service – Refunded Bonds	<b>Elementary</b>	<u>Secondary</u>	<u>Federal</u>	<u>Total</u>
800 Other Objects				
830 Interest				530,967.00
Total Other Objects				\$530,967.00
900 Other Uses of Funds				
910 Redemption of Principal				27,905,000.00
Total Other Uses of Funds				\$27,905,000.00
Total 5120 Debt Service – Refunded Bonds				\$28,435,967.00

Summary of Governmental Fund Expenditures and Other Financing Uses - (EXPGS)

# LEA : 124151902 Coatesville Area SD

Printed 12/23/2020 8:57:44 AM

	<u>General Fund(10)</u>	Student Sponsored Activity Fund(21)	Public Purpose Trust(27)	<u>Other Compt Approved</u> (28)	<u>Athletic / Activity(29)</u>
1000 Instruction					
1100 Regular Programs - Elementary / Secondary	78,683,326.65				
1200 Special Programs - Elementary / Secondary	51,743,992.37				
1300 Vocational Education	4,227,163.00				
1400 Other Instructional Programs - Elementary / Secondary	132,119.20				
1500 Nonpublic School Programs	54,545.00				
1800 Pre-Kindergarten	54,658.63				
Total Instruction	\$134,895,804.85				
2000 Support Services					
2100 Support Services - Students	3,542,866.46				
2200 Support Services - Instructional Staff	3,666,202.62				
2300 Support Services - Administration	7,834,275.32				
2400 Support Services - Pupil Health	922,683.11				
2500 Support Services - Business	1,128,410.28				
2600 Operation and Maintenance of Plant Services	7,822,363.95				
2700 Student Transportation Services	10,310,846.67				
2800 Support Services - Central	3,014,401.31				
2900 Other Support Services	123,574.41				
Total Support Services	\$38,365,624.13				
3000 Operation of Non-Instructional Services					
3200 Student Activities	1,000,270.00				
3300 Community Services	10,490.79				
Total Operation of Non-Instructional Services	\$1,010,760.79				
4000 <u>Facilities Acquisition, Construction and Improvement Services</u> 4600 Existing Building Improvement Services					
Total Facilities Acquisition, Construction and Improvement Services					
5000 Other Expenditures and Financing Uses					
5100 Debt Service / Other Expenditures and Financing Uses	9,840,486.02				
Total Other Expenditures and Financing Uses	\$9,840,486.02				
TOTAL ACTUAL EXPENDITURES & OTHER FINANCING USES	\$184,112,675.79				

#### LEA : 124151902 Coatesville Area SD

Printed 12/23/2020 8:57:44 AM

	<u>Capital Reserve (690, Capital Reserve (1431)(32)</u> <u>1850)(31)</u>	<u>Other Capital Projects</u> <u>Fund(39)</u>	Debt Service(40)	Permanent(90)
1000 Instruction				
1100 Regular Programs - Elementary / Secondary				
1200 Special Programs - Elementary / Secondary				
1300 Vocational Education				
1400 Other Instructional Programs - Elementary / Secondary				
1500 Nonpublic School Programs				
1800 Pre-Kindergarten				
Total Instruction				
2000 <u>Support Services</u> 2100 Support Services - Students				
2200 Support Services - Instructional Staff				
2300 Support Services - Administration		545,230.00		
2400 Support Services - Pupil Health				
2500 Support Services - Business				
2600 Operation and Maintenance of Plant Services		46,821.00		
2700 Student Transportation Services				
2800 Support Services - Central	18,000.00	66,338.42		
2900 Other Support Services				
Total Support Services	\$18,000.00	\$658,389.42		
3000 Operation of Non-Instructional Services				
3200 Student Activities				
3300 Community Services				
Total Operation of Non-Instructional Services				
4000 <u>Facilities Acquisition, Construction and Improvement Services</u> 4600 Existing Building Improvement Services		2,351,614.23		
Total Facilities Acquisition, Construction and Improvement Services		\$2,351,614.23		
5000 <u>Other Expenditures and Financing Uses</u> 5100 Debt Service / Other Expenditures and Financing Uses		28,440,771.00		
Total Other Expenditures and Financing Uses		\$28,440,771.00		
TOTAL ACTUAL EXPENDITURES & OTHER FINANCING USES	\$18,000.00	\$31,450,774.65		
	÷,000.00	÷= 1, 100, 1 1,00		

#### LEA : 124151902 Coatesville Area SD

Printed 12/23/2020 8:57:44 AM

1000 Instruction	
1100 Regular Programs - Elementary / Secondary	78,683,326.65
1200 Special Programs - Elementary / Secondary	51,743,992.37
1300 Vocational Education	4,227,163.00
1400 Other Instructional Programs - Elementary / Secondary	132,119.20
1500 Nonpublic School Programs	54,545.00
1800 Pre-Kindergarten	54,658.63
Total Instruction	\$134,895,804.85
2000 Support Services	
2100 Support Services - Students	3,542,866.46
2200 Support Services - Instructional Staff	3,666,202.62
2300 Support Services - Administration	8,379,505.32
2400 Support Services - Pupil Health	922,683.11
2500 Support Services - Business	1,128,410.28
2600 Operation and Maintenance of Plant Services	7,869,184.95
2700 Student Transportation Services	10,310,846.67
2800 Support Services - Central	3,098,739.73
2900 Other Support Services	123,574.41
Total Support Services	\$39,042,013.55
3000 Operation of Non-Instructional Services	
3200 Student Activities	1,000,270.00
3300 Community Services	10,490.79
Total Operation of Non-Instructional Services	\$1,010,760.79
4000 Facilities Acquisition, Construction and Improvement Services	
4600 Existing Building Improvement Services	2,351,614.23
Total Facilities Acquisition, Construction and Improvement Services	\$2,351,614.23
5000 <u>Other Expenditures and Financing Uses</u> 5100 Debt Service / Other Expenditures and Financing Uses	38,281,257.02
Total Other Expenditures and Financing Uses	\$38,281,257.02
TOTAL ACTUAL EXPENDITURES & OTHER FINANCING USES	\$215,581,450.44

#### LEA : 124151902 Coatesville Area SD

Printed 12/23/2020 8:57:58 AM

# PSERS Salary Data (Salary Data should relate to the General Fund only)

Amount Description	Amount
Total Salary Base for salaries subject to PSERS withholding	40,933,550.00
Total Federally Funded salaries subject to PSERS withholding	828,674.00
Title I Expenditure Data	
Amount Description	Amount
Expenditures Funded with Current Title I Funds	1,192,862.37

Expenditures Funded with Carry over Title I Funds	303,754.44
Total Title I Expenditure Data	\$1,496,616.81

Page - 1 of 1

#### Benefits for Staff Relative to Collective Bargaining Agreements

	OBJECT	COVERED	NOT COVERED	ΤΟΤΑ
10 General Fund				
	211 Medical Insurance			
	212 Dental Insurance			
	215 Eye Care Insurance			
	216 Prescription Insurance			
	271 Self-Insurance Medical Benefits	7,627,380.08		7,627,380.0
	272 Self-Insurance Dental Benefits	437,188.24		437,188.2
	275 Self-Insurance Eye Care Benefits	59,376.10		59,376.1
	276 Self-Insurance Prescription Benefits	170,318.45		170,318.4
	FUND TOTAL	\$8,294,262.87		\$8,294,262.8
50 Enterprise Fund				
	211 Medical Insurance			
	212 Dental Insurance			
	215 Eye Care Insurance			
	216 Prescription Insurance			
	271 Self-Insurance Medical Benefits	157,355.11		157,355.2
	272 Self-Insurance Dental Benefits	11,085.30		11,085.3
	275 Self-Insurance Eye Care Benefits	2,222.35		2,222.3
	276 Self-Insurance Prescription Benefits	37,676.48		37,676.4
	FUND TOTAL	\$208,339.24		\$208,339.2
60 Internal Service Fund	No Self Insurance data to report			
	211 Medical Insurance			
	212 Dental Insurance			
	215 Eye Care Insurance			
	216 Prescription Insurance			
	271 Self-Insurance Medical Benefits			
	272 Self-Insurance Dental Benefits			
	275 Self-Insurance Eye Care Benefits			
	276 Self-Insurance Prescription Benefits			
	FUND TOTAL			
Total of All Funds		\$8,502,602.11		\$8,502,602.1

#### LEA : 124151902 Coatesville Area SD

Printed 12/23/2020 8:58:15 AM

Function	Special Education (Prior Year)	Nonspecial Education (Prior Year)	Total (Prior Year)	Special Education (Current Year)	Nonspecial Education (Current Year)	Total (Current Year)
2120 Guidance Services	479,889.64	1,634,161.65	2,114,051.29	517,841.55	1,763,398.79	2,281,240.34
2140 Psychological Services	89,706.00	305,477.32	395,183.32	164,657.75	560,711.77	725,369.52
2150 Speech Pathology and Audiology Services						
2160 Social Work Services						
2260 Instruction and Curriculum Development Services	306,813.50	1,044,787.84	1,351,601.34	476,799.61	1,623,639.21	2,100,438.82
2350 Legal and Accounting Services	183,193.05	623,824.78	807,017.83	159,988.63	544,807.08	704,795.71
2420 Medical Services	234,989.93	800,208.02	1,035,197.95	209,449.06	713,234.05	922,683.11
2440 Nursing Services						
2700 Student Transportation Services	2,429,685.87	8,273,776.13	10,703,462.00	2,340,562.19	7,970,284.48	10,310,846.67
Total	\$3,724,277.99	\$12,682,235.74	\$16,406,513.73	\$3,869,298.79	\$13,176,075.38	\$17,045,374.17

#### LEA : 124151902 Coatesville Area SD

Printed 12/23/2020 8:58:22 AM

Page - 1 of 3

### (PRINCIPAL AMOUNTS ONLY)

<b>GOVERNMENTAL FUNDS/ ACTIVITIES</b>	Short-Term Borrowing	General Obligation Bonds/Notes	Authority Building Obligations	Other Long-Term Debt	Other Post- Employment Benefits (OPEB)	Compensated Absences	Net Pension Liability	Total
1. Debt at Beginning of Fiscal Year		146,264,104.90	12,400,000.00		14,322,069.00	1,261,343.00	153,363,000.00	327,610,516.90
2. Additional Debt Incurred During Year		28,986,000.00				213,844.00		29,199,844.00
3. Retirements and Repayments		30,805,989.00	5,000.00		2,133,662.00		15,607,000.00	48,551,651.00
4. Debt at End of Fiscal Year		144,444,115.90	12,395,000.00		12,188,407.00	1,475,187.00	137,756,000.00	308,258,709.90
5. Accreted Interest at End Of Fiscal Year								
6. Total Debt and Accreted Interest		144,444,115.90	12,395,000.00		12,188,407.00	1,475,187.00	137,756,000.00	308,258,709.90
7. Current Portion P&I - Due within 1 year		11,563,629.00	1,877,500.00					13,441,129.00
8. Interest Paid during current fiscal year		6,313,403.47	619,812.50					6,933,215.97

# (PRINCIPAL AMOUNTS ONLY)

PROPRIETARY FUNDS	Short-Term Borrowing	General Obligation Bonds/Notes	Authority Building	•	Other Post- Employment Benefits (OPEB)	Compensated Absences	Net Pension Liability	Total
1. Debt at Beginning of Fiscal Year					236,366.00	49,082.00	2,989,000.00	3,274,448.00
2. Additional Debt Incurred During Year						20,517.00		20,517.00
3. Retirements and Repayments					48,634.00		304,000.00	352,634.00
4. Debt at End of Fiscal Year					187,732.00	69,599.00	2,685,000.00	2,942,331.00
5. Accreted Interest at End Of Fiscal Year								
6. Total Debt and Accreted Interest					187,732.00	69,599.00	2,685,000.00	2,942,331.00
7. Current Portion P&I - Due within 1 year								

8. Interest Paid during current fiscal year

# 2019-2020 PDE-2057 Annual Financial Report - 06/30/2020 Fiscal Year End LEA : 124151902 Coatesville Area SD

Printed 12/23/2020 8:58:22 AM

Page - 2 of 3

Total Principal and Interest Payments Made by Your School - All Funds

Function	Fund		Principal (910)	Principal (920)	Interest (830)	Total (Principal +Interest)
5110	10	General Fund	3,140,000.00	5,000.00	6,694,215.97	9,839,215.97
5110	20	Special Revenue Funds				
5110	30	Capital Projects Funds			4,804.00	4,804.00
5110	40	Debt Service Fund				
5110	90	Permanent Fund				
5120	10	General Fund				
5120	20	Special Revenue Funds				
5120	30	Capital Projects Funds	27,905,000.00		530,967.00	28,435,967.00
120	40	Debt Service Fund				
	Total Debt	Payments - Governmental Funds	\$31,045,000.00	\$5,000.00	\$7,229,986.97	\$38,279,986.97
unction	Fund		Principal (910)	Principal (920)	Interest (830)	Total (Principal +Interest)
5110	50	Enterprise Fund				
5110	60	Internal Service Fund				
5120	50	Enterprise Fund				
120	60	Internal Service Fund				
	Total D	ebt Payments - Proprietary Funds				

#### LEA : 124151902 Coatesville Area SD

Printed 12/23/2020 8:58:22 AM

Net Pension Liability

Totals for Debt Entered:

Page - 3 of 3

<u>Debt Details</u> Governmental Funds/ Activities			Principal Amo	Current Portion			
Debt Category	Debt Issue Date (MM/YYYY)	Debt at Beginning of Fiscal Year	Additions	Reductions / Repayments	Debt at End of Fiscal Year	Due Within One Year (Principal and Interest)	Interest Paid During Fiscal Year
General Obligation Bonds/Notes – CIB	07/2019		23,055,000.00		23,055,000.00	1,041,046.00	779,020.09
General Obligation Bonds/Notes – CIB	07/2019		5,931,000.00		5,931,000.00	5,931,000.00	
General Obligation Bonds/Notes – CIB	03/2017	57,750,000.00		5,000.00	57,745,000.00	2,203,000.00	2,856,482.25
General Obligation Bonds/Notes – CIB	03/2014	7,910,000.00		7,910,000.00			35,735.33
General Obligation Bonds/Notes – CIB	08/2013	5,274,104.90		925,989.00	4,348,115.90	865,000.00	239,000.00
General Obligation Bonds/Notes – CIB	07/2010	53,375,000.00		10,000.00	53,365,000.00	1,523,583.00	2,403,165.80
General Obligation Bonds/Notes – CIB	08/2009	21,955,000.00		21,955,000.00			
Authority Building Obligations – CIB	06/2018	12,400,000.00		5,000.00	12,395,000.00	1,877,500.00	619,812.50
Compensated Absences		1,261,343.00	213,844.00		1,475,187.00		
Other Post-Employment Benefits (OPEB)		14,322,069.00		2,133,662.00	12,188,407.00		
Net Pension Liability		153,363,000.00		15,607,000.00	137,756,000.00		
Totals for Debt Entered:		\$327,610,516.90	\$29,199,844.00	\$48,551,651.00	\$308,258,709.90	\$13,441,129.00	\$6,933,215.97
<u>Bond Details</u> Proprietary Funds		Principal Amounts Only				Current Portion	
Debt Category	Debt Issue Date (MM/YYYY)	Debt at Beginning of Fiscal Year	Additions	Reductions / Repayments	Debt at End of Fiscal Year	Due Within One Year (Principal and Interest)	Interest Paid During Fiscal Year
Compensated Absences		49,082.00	20,517.00		69,599.00		
Other Post-Employment Benefits (OPEB)		236,366.00		48,634.00	187,732.00		

304,000.00

\$352,634.00

\$20,517.00

2,685,000.00

\$2,942,331.00

2,989,000.00

\$3,274,448.00

#### LEA : 124151902 Coatesville Area SD

Printed 12/23/2020 8:58:27 AM

# General Fund (10)

Section 1: Tuition/Purchased Services as Reported within Expenditure Detail	Amount	
Tuition Reported in General Fund Expenditures 1000-560	65,868,867.13	
Purchased Services in General Fund Expenditures 1000-594 and 1000-597	7,921.34	
Section 1 Total	\$65,876,788.47	

Section	2: Tuition Paid to Institution Types During Fiscal Year	Tuition Paid For Nonspecial Education	Tuition Paid For Special Education	Total
1	1306 Institutions			
2	Institutionalized Children's Programs		7,921.34	7,921.34
3	Juveniles Incarcerated in Adult Facilities			
4	Residential Treatment Facilities			
5	Other Local Education Agencies	63,195.00		63,195.00
6	Brick and Mortar Charter Schools	33,887,735.74	20,399,078.00	54,286,813.74
7	Cyber Charter Schools	2,676,702.89	1,277,325.10	3,954,027.99
8	Career and Technology Centers	3,592,144.00		3,592,144.00
9	Approved Private Schools		3,700,588.52	3,700,588.52
10	PA Chartered Schools for the Deaf and Blind			
11	Private Residential Rehabilitative Institutions	107,545.88	168.00	107,713.88
12	Juvenile Detention Centers			
13	Special Program Jointures			
14	Other Tuition Not Included Elsewhere In This Section	163,690.00	694.00	164,384.00
Section	2 Total	\$40,491,013.51	\$25,385,774.96	\$65,876,788.47

Printed 12/23/2020 8:58:37 AM	Page - 1 of 2
Food Service / Cafeteria Operations Fund (51)	
3000 Operation of Non-Instructional Services	<u>Total</u>
100 Personnel Services – Salaries	
100 Personnel Services – Salaries	853,359.88
Total Personnel Services – Salaries	\$853,359.88
200       Personnel Services – Employee Benefits         210       Group Insurance – Contracted Provider         220       Social Security Contributions         230       PSERS Retirement Contributions         250       Unemployment Compensation         260       Workers' Compensation         270       Group Insurance – Self-Insurance         280       Other Post-Employment Benefits (OPEB)	1,630.30 64,321.66 282,774.61 3,605.63 7,542.07 208,339.24 1,960.00
299 All Other Employee Benefits	(118,312.00)
Total Personnel Services – Employee Benefits	\$451,861.51
<ul> <li>300 Purchased Professional and Technical Services</li> <li>329 Professional Educational Services – Other</li> <li>340 Technical Services</li> <li>390 Other Purchased Professional and Technical Services</li> <li>Total Purchased Professional and Technical Services</li> </ul>	701.55 4,889.75 3,254.71
	\$8,846.01
400 Purchased Property Services         430 Repairs and Maintenance Services         440 Rentals	6,634.24 750.00
Total Purchased Property Services	\$7,384.24
500 <u>Other Purchased Services</u> 580 Travel	1,109.46
Total Other Purchased Services	\$1,109.46
600 Supplies         610 General Supplies         620 Energy         630 Food         650 Supplies & Fees – Technology Related	100,923.22 727.65 1,427,911.29 45,773.20
Total Supplies	\$1,575,335.36
800 <u>Other Objects</u> 810 Dues and Fees	357.00
Total Other Objects	\$357.00
Total 3000 Operation of Non-Instructional Services	\$2,898,253.46

# LEA : 124151902 Coatesville Area SD

Printed 12/23/2020 8:58:37 AM

# Food Service / Cafeteria Operations Fund (51)

3100 Food Services	Elementary	<u>Secondary</u>	<b>Federal</b>	<u>Total</u>
100 Personnel Services – Salaries				
100 Personnel Services – Salaries				853,359.88
Total Personnel Services – Salaries				\$853,359.88
200 Personnel Services – Employee Benefits				
210 Group Insurance – Contracted Provider				1,630.30
220 Social Security Contributions				64,321.66
230 PSERS Retirement Contributions				282,774.61 3.605.63
250 Unemployment Compensation 260 Workers' Compensation				3,605.63 7,542.07
270 Group Insurance – Self-Insurance				208,339.24
280 Other Post-Employment Benefits (OPEB)				1,960.00
299 All Other Employee Benefits				(118,312.00)
Total Personnel Services – Employee Benefits				\$451,861.51
300 Purchased Professional and Technical Services				
329 Professional Educational Services – Other				701.55
340 Technical Services				4,889.75
390 Other Purchased Professional and Technical Services				3,254.71
Total Purchased Professional and Technical Services				\$8,846.01
400 Purchased Property Services				
430 Repairs and Maintenance Services				6,634.24
440 Rentals				750.00
Total Purchased Property Services				\$7,384.24
500 Other Purchased Services				
580 Travel				1,109.46
Total Other Purchased Services				\$1,109.46
600 <u>Supplies</u>				
610 General Supplies				100,923.22
620 Energy				727.65
630 Food				1,427,911.29
650 Supplies & Fees – Technology Related				45,773.20
Total Supplies				\$1,575,335.36
800 <u>Other Objects</u>				
810 Dues and Fees				357.00
Total Other Objects				\$357.00
Total 3100 Food Services				\$2,898,253.46

Summary of Proprietary Fund Expenses and Other Financing Uses - (ICRS)

#### LEA : 124151902 Coatesville Area SD

Printed 12/23/2020 8:58:54 AM

	Food Service(51) Child Care Operations(52)	Other Enterprise(58)	Internal Service(60)	<u>Total</u>
3000 <u>Operation of Non-Instructional Services</u> 3100 Food Services	2,898,253.46			2,898,253.46
Total Operation of Non-Instructional Services	\$2,898,253.46			\$2,898,253.46
TOTAL ACTUAL EXPENDITURES & OTHER FINANCING USES	\$2,898,253.46			\$2,898,253.46

Page - 1 of 1

#### LEA : 124151902 Coatesville Area SD

Printed 12/23/2020 8:59:11 AM

Fund	School	School Number	Local Personnel	Local Nonpersonnel	State Personnel	State Federal Nonpersonnel Personnel	Federal Nonpersonnel	Total Explanation
10								
	Caln El Sch	1376	4,285,122.90	93,447.28	89,174.12	142,864.49	633.70	4,611,242.49
	Coatesville Area SD Cyber Academy	8415	248,605.20	70,787.60		235.69		319,628.49
	Coatesville Area SHS	5012	10,876,201.08	550,564.56		612.37	1,727.20	11,429,105.21
	Coatesville Intermediate HS	8416	10,084,337.24	332,864.96			1,130.69	10,418,332.89
	East Fallowfield El Sch	1374	3,674,434.99	107,983.18	238,155.03	103,847.19	1,047.79	4,125,468.18
	Gordon Early Literacy Center	8414	54,455.92	202.71				54,658.63
	Kings Highway El Sch	1375	4,927,913.09	119,809.04	208,253.78	316,776.67	8,438.05	5,581,190.63
	North Brandywine MS	8467	8,085,311.16	103,803.70		74,348.90	2,273.02	8,265,736.78
	Rainbow El Sch	1370	6,632,879.05	186,379.28	430,619.97	293,427.42	15,371.05	7,558,676.77
	Reeceville El Sch	7334	5,011,214.98	156,212.60	137,722.10	93,557.32	15,371.05	5,414,078.05
	Scott MS	7767	5,248,609.43	209,955.40		161,271.35	7,971.00	5,627,807.18
Total			59,129,085.04	1,932,010.31	1,103,925.00	1,186,941.40	53,963.55	63,405,925.30